

IHERMAL DYNAMICS. Professional





WHEN YOU NEED IT.

CUTMASTER, Why TRUE?


The new and improved CUTMASTER® TRUE™ Series has been designed with the idea that recommended cut capacity should also be the TRUE cut capacity.

The TRUE Cut Series eliminates the concept of having to "buy up", purchasing a machine larger than you actually need.

With the introduction of the CUTMASTER TRUE Series, a 12mm recommended capacity machine will cut 12mm material ALL DAY, EVERY DAY. NO EXCEPTIONS.



with SureLok® Technology







Truly MORE...

Truth #1

True Confidence

The CUTMASTER® TRUE™ Series microprocessor controlled front panel LED's assure extreme operator confidence and error free use from setup to clean up.

Truth #2

True Strength

The CUTMASTER TRUE Series allows you to work all day at our recommended cut capacity. But when you need that extra punch, you can be confident that it's there.

Truth #3

True Protection

As if a 3 year unlimited power supply warranty wasn't enough, the CUTMASTER TRUE Series is the only line of plasma cutting machines that features TRUE GUARD - a rugged roll bar for added durability

Truth #4

True Tip™

The Thermal Dynamics CUTMASTER TRUE Series plasma system offers the only 60 Amp drag cutting tip on the market today.

Truth #5

True Flexibility

The new CUTMASTER TRUE Series features the flexible, patented 1Torch®. There's one set of consumable parts for the entire range of machines, lead extensions provide cutting up to 30.5m from power supply, and the flexibility to move quickly from hand to mechanized cutting with the change of a torch.

Truth #6

True Portability

The CUTMASTER TRUE Series offers lighter, more portable machines without compromising performance.



www.thermal-dynamics.com page 3

THERMAL DYNAMICS. CUTMASTER® TRUE™SERIES 10

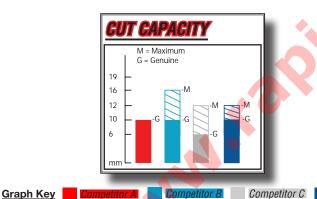
The **CUTMASTER 10** provides the same reliability and performance you have come to expect from the CUTMASTER Series. This 30 Amp unit produces quality cuts from gauge all the way up to maximum cut of 12mm. Unlike some of its competition, the CUTMASTER 10 also offers features like auto pilot restart, ATC® torch quick disconnect, and automatic voltage selection.

The CUTMASTER 10 is the most durable 10mm plasma cutting machine on the market today. It is the only system in its class to offer the protection of TRUE GUARD $^{\text{TM}}$.

Applications include:

- Auto Body Repair
- Plumbing
- Home Shop
- Metal Stud Construction
- HVAC
- Metal Building & Roofing Construction
- Marine Repair & Rental Fleets







Genuine	Maximum	Severance
10mm	12mm	16mm

Max Amperage Output - (Amps)	30
Output Power - (Kw)	2.8
Genuine Cut - mm	10
Maximum Cut - mm	12
Severance Cut - mm	16
Pierce Rating - mm	6
Input Power - (Volts, Amps, Phase, Hz)	230V/14A 1 Phase 50/60Hz
Duty Cycle (@40°C)	35% @ 30A,
Dimensions (H x W x L) - mm	381 x 305 x 610
Weight - kg	17.7
Torch Model	SL60
Air Pressure - bar	4.5
Flow - L/m	141
Warranty (Unit/Torch) Parts and Labor	3/1
Certifications	CE, ROHS, IP23C, NTRL/C, CCC, C-TIC



THERMAL DYNAMICS. CUTMASTER® TRUE SERIES 12

The **CUTMASTER 12** provides the same reliability and performance you have come to expect from the CUTMASTER Series. This 40 Amp unit produces quality cuts from gauge all the way up to maximum cut of 15mm. Unlike some of its competition, the CUTMASTER 12 also offers features like auto pilot restart, ATC® torch quick disconnect, and automatic voltage selection.

The CUTMASTER 12 is the most durable 12mm plasma cutting machine on the market today. It is the only system in its class to offer the protection of TRUE GUARD TM .




Applications include:

- Construction
- Maintenance/Repair
- Fabrication









Graph Key









Max Amperage Output - (Amps)	40
Output Power - (Kw)	3.8
Genuine Cut - mm	12
Maximum Cut - mm	15
Severance Cut - mm	20
Pierce Rating - mm	6
Input Power - (Volts, Amps, Phase, Hz)	400V/8A 3 Phase 50/60Hz 230V/400V 15A/8A 3 Phase 50/60 Hz
Duty Cycle (@40°C)	60% @ 40A
Dimensions (H x W x L) - mm	416 x 273 x 572
Weight - kg	19.5
Torch Model	SL60
Air Pressure - bar	5.2
Flow - L/m	165
Warranty (Unit/Torch) Parts and Labor	3/1
Certifications	CE, ROHS, IP23C, NTRL/C, CCC, C-TICK

www.thermal-dynamics.com page 5

IHERMAL DYNAMICS CUTMASTER® TRUE® SERIES 20

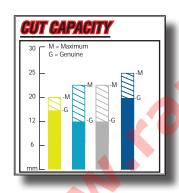
The CUTMASTER 20 is one of most powerful and lightest weight 20mm machine on the market today.

The CUTMASTER TRUE Series are the only systems that offer the precision of the TRUE Cut Drag Tip Series. The 60 Amp tip allows the system to **drag cut** up to 6mm with ease. Giving the absolute best cut quality possible.

This unit cuts through mild, stainless, or aluminum up to 32mm thick. The CUTMASTER 20 combines power with the well known performance and features of the industry-leading 1Torch®.

Applications include:

- Construction
- Maintenance/Repair
- Fabrication













Max Amperage Output - (Amps	9 60
Output Power - (Kw)	6.2
Genuine Cut - mm	20
Maximum Cut - mm	25
Severance Cut - mm	32
Pierce Rating - mm	12
Input Power - (Volts, Amps, Phase, Hz)	400V/16A 3 Phase 50/60Hz 230V/400V 24A/16A 3 Phase 50/60Hz
Duty Cycle (@40°C)	40% @ 60A
Dimensions (H x W x L) - mm	381 x 305 x 610
Weight - kg	19.5
Torch Model	SL60
Air Pressure - bar	5.2
Warranty (Unit/Torch) Parts and Labor	3/1
Certifications	CE, ROHS, IP23C, NTRL/C, CCC, C-TICK






The CUTMASTER 25 weighs in at a mere 19.5 kg almost 50% less than its leading competitor, while still offering superior cutting power.

Don't let the size of this unit fool you, it's more than capable of cutting 30mm.

This unit, like all other TRUE CUTMASTERS, is equipped with the 1Torch®.

Applications include:

- Heavy Fabrication
- Manufacturing
- Contractors



Graph Key

















25mm

30mm

38mm

Max Amperage Output - (Amps	
Output Power - (Kw)	9
Genuine Cut - mm	25
Maximum Cut - mm	30
Severance Cut - mm	38
Pierce Rating - mm	15
Input Power - (Volts, Amps, Phase, Hz)	400V/20A 3 Phase 50/60Hz 230V/400V 39A/20A 3 Phase 50/60Hz
Duty Cycle (@40°C)	40% @ 80A
Dimensions (H x W x L) - mm	381 x 305 x 610
Weight - kg	19.5
Torch Model	SL60
Air Pressure - bar	4.8
Flow - (I/m)	189
Warranty (Unit/Torch) Parts and Labor	3/1
Certifications	CE, ROHS, IP23C, NTRL/C, CCC, C-TICK

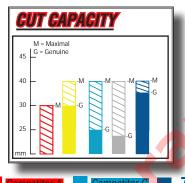
IHERMAL DYNAMICS. CUTMASTER® TRUE™SERIES 35

The CUTMASTER 35 is one of the fastest cutting 35mm machine on the market today. This unit's light weight compact design combined with multiple voltage selection makes it the most portable and powerful cutting machine available.

This unit combined with the 1Torch® has a maximum cut capacity of 40mm. More cut capacity than any other system in its class!

Applications include:

- Heavy Fabrication
- Manufacturing















Max Amperage Output - (Amps) 100			
Output Power - (Kw)	12		
Genuine Cut - mm	35		
Maximum Cut - mm	40		
Severance Cut - mm	45		
Pierce Rating - mm	20		
Input Power - (Volts, Amps, Phase, Hz)	400V/27A 3 Phase 50/60Hz 230V/400V 45A/27A 3 Phase 50/60Hz		
Duty Cycle (@40°C)	80% @ 100A		
Dimensions (H x W x L) - mm	381 x 305 x 762		
Weight - kg	28.1		
Torch Model	SL100		
Air Pressure - bar	4.8		
Flow - (I/m)	212		
Warranty (Unit/Torch) Parts and Labor	3/1		
Certifications	CE, ROHS, IP23C, NTRL/C, CCC, C-TICK		




IHERMAL DYNAMICS CUTMASTER® TRUE™ SERIES

The CUTMASTER 40 is the heavy weight of hand held cutting systems. This unit comes in a compact-light weight package, but don't let that fool you. It offers enough cutting power to cut 50mm material.

This compact unit, like all other CUTMASTERS, comes standard with the 1Torch®. Providing you with the well known comfort and reliability famous throughout the industry.

Applications include:

- Heavy Fabrication
- Manufacturing

















Genuine



40mm



50mm



55mm

Max Amperage Output - (Amps	120
Output Power - (Kw)	15.4
Genuine Cut - mm	40
Maximum Cut - mm	50
Severance Cut - mm	55
Pierce Rating - mm	25
Input Power - (Volts, Amps, Phase, Hz)	400V/34A 3 Phase 50/60Hz 230V/400V 56A/34A 3 Phase 50/60Hz
Duty Cycle (@40°C)	80% @ 120A
Dimensions (H x W x L) - mm	381 x 305 x 762
Weight - kg	28.1
Torch Model	SL100
Air Pressure - bar	4.8
Flow - (I/m)	212
Warranty (Unit/Torch) Parts and Labor	3/1
Certifications	CE, ROHS, IP23C, NTRL/C, CCC, C-TICK

page 9 www.thermal-dynamics.com

Superior Performance Features

TRUE GUARD™ roll bar provides easy transportation and protects the front and rear of the power supply for unmatched durability.

Lightweight design improves portability (Reduced nearly 50%).

Color Coded LED's indicate pressure status and setup errors.



All user controls are conveniently located on the front panel.

Trigger latch feature prevents hand fatigue during long cuts. Auto Pilot Restart feature instantly reignites the pilot arc while cutting expanded metals.

Convenient storage compartment for spare and consumable parts



The Industries only 60 Amp Drag Tip

Note: Features Apply to 12,20,25,35, and 40 models



The 1Torch™ torch performs with virtually all plasma cutting power supplies. The 1Torch is both easy and comfortable to use, benefits from the latest in high performance torch technology giving longer consumable parts life, better cut performance, flexibility, durability and versatility.



1 Torch[®] Consumable Parts Application Guide

For SL60® and SL100® Manual Cutting and Gouging Operations



Drag Tip Cutting

The preferred method of cutting light gauge metal up to 6mm thickness. Produces the best cut quality, narrowest kerf width, and fastest cutting speeds, and with little to no distortion. Traditional drag cutting was limited to 40 Amps or less, now with Thermal Dynamics TRUE Cut Drag Tip Series™ technology it is possible to cut up to 60 Amps.

For best results use the Shield Cup with the torch tip in direct contact with the work (up to 60 Amps).



Standoff Cutting

The preferred method of cutting metal thicker than 6mm and at current levels above 60 Amps. Provides maximum visibility and accessibility. Use the single-piece shield cup for 'standoff' cutting (with the torch tip 3mm to 6mm from the work piece). Use the shield cup body together with the deflector for extended parts life and improved resistance to reflected heat. This combination provides cutting results similar to the single piece shield cup, as well as easy changeover to gouging or drag shield cutting.

Gouging Profiles				
	Output Range	Depth	Width	Profile
Tip A	40 Amps (max)	Shallow	Narrow	
Tip B	50 - 100 Amps	Deep	Narrow	V
Tip C	60 - 120 Amps	Moderate	Moderate	
Tip D	60 - 120 Amps	Shallow	Wide	

1Torch, a trademark of Thermal Dynamics Corporation, is registered with the U.S. Patent and Trademark Office, and is the subject of trademark registrations and pending applications in numerous other countries. For information on trademark registrations of Thermal Dynamics Corporation, contact the local trademark offices in the countries of interest.



Drag Shield Cutting

This is an operator-friendly method of cutting between 70 to 120 Amps while maintaining a constant standoff distance. For metal thickness greater than 6mm simply drag the shield cap in contact with the work piece. Use the shield cup body with the appropriate drag shield cap matching the current level being used. This method is not recommended for cutting light-gauge sheet metal.



Gouging

A simple method of metal removal by angling the torch to a lead angle of 35-45 degrees and using a gouging tip. While maintaining a constant standoff distance, this allows for only a partial penetration into the work, thus removing metal from the surface. The amount of current, travel speed, standoff distance, lead angle, and tip size will determine the amount of material removed and the profile of the gouge.

You can use the shield cup body with either the gouging shield cap or the shield deflector. Also, you can use the single piece shield cup.

www.thermal-dynamics.com page 11

Accessories

TORCH CUTTING GUIDES / GUIDE KITS

Cutting Guide Kit (Deluxe)

Cat. No. 7-8910

Cuts circles from 54mm to 1054mm with proper cutting attachments.

This kit includes easy add-on attachments to fit most Thermal Dynamics torches for precise straight line, circle cutting and beveling. Includes Carrying Case, Radius/Roller Kit (7-7501), Circle Cutting Guide (7-3291), Magnetic Pivot, Suction Pivot.



CUTMASTER® TRUE Standoff Cutting Guides

Cat. No. 9-8281 (CUTMASTER 12,20,25,35,and40) New standoff guides designed to fit the SL60 and SL100 torches specific to the CUTMASTER TRUE™ Series systems. The standoff is preset.

Circle Cutting Guide Kit

Cat. No. 7-3291

Cuts 54mm to 705mm circles (using magnetic attachment) when cutting or beveling is required. For use with most Thermal Dynamics torches. Guide shown with optional pivot (7-3148).



MISCELLANEOUS TORCH ACCESSORIES

Leather Leads Cover

4.6m 9-1258

6.1m 9-1260 7.6m 9-1270

9-1280 15.2m

These leads covers are suitable for both 1Torch® and SureLok® leads.

Snaps make it easy to install. For wider torches, consider snapping two covers together width wise.

Radius / Roller Cutting Guide Kit

Cat. No. 7-7501

This easy-to-use guide cuts circles from 76mm up to 730mm. Maintains a consistent height off the work piece whether you are using the circle cutting attachment for cutting circles or the roller guide feature to improve your straight-line cutting. Both novices and experts will see noticeable improvement in quality, speed, and parts life.





Trigger Guard Guides

1Torch (SL60 and SL100)

Cat. No. 9-8420 - Short Trigger Guard

Cat. No. 9-8421 - Long Trigger Guard



These guards offer additional protection from accidental activation or damage to the torch switch.

Straight Line Cutting Guide

Cat. No. 7-8911

Introducing a new cutting guide accessory suitable for all hand torches. This versatile, straight line cutter is for hand held systems and it cuts vertical, 90° or bevel cuts. Its consistent standoff improves cut quality and maximizes overall performance. Produces more efficient straight line cuts.

Lightweight, minimum set up time, and no power required. Magnetic mounts ensure placement and ease of use. Optional suction plates available for non-magnetic applications (i.e. aluminum and stainless steel). The Cutting Guide Kit includes: 1.2mm standard rail Torch Holder and Bushing Heavy Duty Magnets (2ea.) Slide Assembly Wheels and Fasteners. Optional 1.2mm extensions (7-7971) available.

Remote Pendant Control

Cat. No. 7-3460 - 6.1m Remote Pendant Control for your mechanized application.



Cat. No. 7-7744 - 7.6m





MISCELLANEOUS ACCESSORIES

ATC® Lead Extensions

4.6m 7-7544 7.6m 7-7545 15.2m 7-7552

Available for any system using 1Torch with ATC Quick Disconnect. Leads Extensions enable you to customize your lead length to suit the cutting job.



Welding Gloves Cat. No. 9-1250



AIR FILTER / AIR FILTER KITS

For improved consumable parts life and overall performance,

Thermal Dynamics recommends Air Filter Kits be used on all plasma cutting systems.

Plasma Cutting Techniques DVD Cat. No. 9-1254



Single Stage Air Filter Kit

Cat. No. 7-7507 (Filter Body 9-7740, Hose 9-7742, Filter Element 9-7741)

For use with shop compressed air systems, this in-line filter will not allow moisture or water to pass through the filter element even if it becomes completely saturated. This hi-tech filter element actually blocks the absorption of water to increase performance and improve consumable parts life.



PORTABLE GEAR

Multi-Purpose Cart

Cat. No. 7-8888

Designed for most portable manual cutting systems such as the PakMaster or CUTMASTER®, or any similar sized systems.

This rugged steel cart has easy rolling 203m diameter wheels along with 76mm front mounted casters. This cart also serves as an excellent showroom display stand.





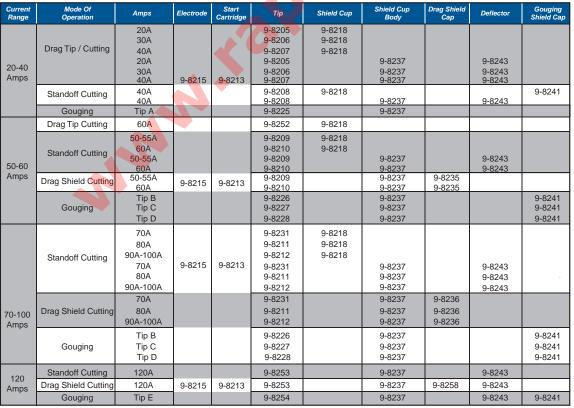
WHEN YOU NEED IT.

Ordering Information

Product Description	Catalog No	0.	Product Description Catalo	g No.
Plasma Cutting Systems	230V CE		Plasma Cutting Systems 400	
CUTMASTER® 10 with SL60® 75° hand torch, 6.1m lead	1-4630-4		CUTMASTER® 35 uith SL100 75° hand torch, 6.1m lead*	0-4 1-1730-7
	400V CE	230V/400V CE	CUTMASTER® 35 with SL100 75° hand torch, 15.2m lead*	1-1731-7
CUTMASTER® 12 with SL60 75° hand torch, 6.1m lead	1-5130-4	1-5130-7	CUTMASTER® 40 1-193	0-4 1-1930-7
CUTMASTER® 12 with SL60 75° hand torch, 15.2m lead	1-5131-4	1-5131-7	with SL100 75° hand torch, 6.1m lead* CUTMASTER® 40 with SL100 75° hand torch, 15.2m lead*	1-4 1-1931-7
CUTMASTER® 20 with SL60 75° hand torch, 6.1m lead	1-1130-4	1-1130-7	Torch Leads Packages	Hand
CUTMASTER® 20 with SL60 75° hand torch, 15.2m lead	1-1131-4	1-1131-7	SL60 6.1 m Torch/Leads 15.2m Torch/Leads	7-5204 7-5205
CUTMASTER® 25 with SL60 75° hand torch, 6.1m lead	1-1330-4	1-1330-7	SL100 6.1m Torch/Leads	7-5206
CUTMASTER® 25 with SL60 75° hand torch, 15.2m lead	1-1331-4	1-1331-7	15.2m Torch/Leads	7-5208

Selection Guide



















How to Contact Us

Customer Service

<u>UK</u> +44 1257 2248<mark>2</mark>4

<u>Italy</u> +39 0236546801

Website: www.thermal-dynamics.com

www.thermadyne.com

Literature Requests

Product literature, operating manuals, and service manuals are all available through our distributorships or on our web site. You can also order directly through Customer Service

Service & Repair

Thermal Dynamics products either meet or exceed industry standards, and our torches and power supplies are backed with excellent warranties. With each system or torch, we include an Operating Manual which contains basic troubleshooting and parts replacement procedures. Service Manuals are also available by request to service technicians familiar with high voltage, high power electronics. Service Manuals cover complex troubleshooting procedures and include schematics.

THERMADYNE

A Global Cutting & Welding Market Leader™

WORLD HEADQUARTERS: 16052 Swingley Ridge Road, Suite 300 • St. Louis, Missouri 63017 U.S.A.

Chorley, United Kingdom

Customer Care
Ph: (44) 1257 261755
Fax: (44) 1257 224800

Milan, Italy

IHERIAL DYNAMICS

Customer Care
Ph: (39) 0236546801
Fax: (39) 0236546840

Melbourne, Australia

Customer Care International
Ph: 1300-654-674 613+9474-7508
Fax: 613+9474-7391 613+9474-7488

Shanghai, China

Sales Office Ph: 86 21+ 6280-1273 Fax: 86 21+ 3226-0955 Roanoke, USA

Customer Care Ph: (800) 426-1888 Fax: (800) 535-0557