



# **GENERATING SET GE SX-12000 KTDT**

Le immagini riportate sono indicative



| POWER RATINGS                      |                                |
|------------------------------------|--------------------------------|
| * Stand-By three-phase power (LTP) | 12 kVA (9.6 kW) / 400V / 17.3A |
| * PRP three-phase power            | 10.5 kVA (8.7 kW) /400V/15.1A  |
| * PRP single-phase power           | 6 kVA / 230V / 26A             |
| * COP single-phase power           | /                              |
| Frequency                          | 50 Hz                          |
| Cos φ                              | 0.8                            |

<sup>\*</sup> Output powers according to ISO 8528-1

## **FEATURES**

- Bunded base suitable to contain any liquids leakage from engine avoiding environmental pollution
- The rounded edges of the canopy designed for rainwater drainage away
- Large doors for better and easy maintenance (air, oil, fuel filters replacement)
- · Central lifting eye
- Low oil pressure automatic engine shut down and hight water temperature
- Circuit breaker and ELCB-GFI (Ground Fault Interruptor)
- Supersilenced
- Control panel with automatic digital control unit (AMF) on request
- · Meets EC directives for noise and safety









DEFINITION

Valid declared powers up to the followings environmental conditions: temperature  $25^{\circ}\text{C}$ , altitude 100 meters above sea level

 $\textbf{LTP power: stand-by power:} \ Maximum \ available \ power for use \ with \ variable \ loads \ for \ a \ yearly \ number \ of \ hours \ limited \ at 500 \ h. \ No \ overload \ is \ admitted.$ 

**PRP power:** continue power with variable loads. Maximum power for use with variable loads for a yearly illimited nubers of hours.

**COP power**: continuous power with constant load. Maximum power for use with constant loads for a yearly unlimited numbers of hours.

## ENGINE 3000 RPM

| 4 STROKE, NATURAL ASPIRATED                         |                         |
|---|-------------------------|
| Model   | KUBOTA D722             |
| Cylinders / Displacement                            | 11.9 kW (16 hp)         |
| Bore / Stroke                                       | 10.3 kW (14 hp)         |
| Compression ratio                                   | /                       |
| * Stand-By net power                                | 3 / 719 cm <sup>3</sup> |
| * PRP net power                                     | 67 / 68 (mm)            |
| * COP net power                                     | /                       |
| BMEP (Brake Mean Effective<br>Pressure : LTP - PRP) | /                       |
| Speed governor type                                 | Mechanical              |
| FUEL CONSUMPTION                                    |                         |
| 110 % (Stand-by power)                              | 3.9 lt./h               |
| 100 % to PRP  | 3.4 lt./h               |
| 75 % to PRP   | 2.6 lt./h               |
| 50 % to PRP   | 1.7 lt./h               |
| COOLING SYSTEM                                      | Water                   |
| Total system cap only engine                        | 4.1 lt - /              |
| Fan air flow  | /                       |
| LUBRICATION SYSTEM                                  |                         |
| Total oil system capacity                           | /                       |
| Oil capacity in sump                                | 3.8 lt.                 |
| Oil consumption at full load                        | /                       |

| EXHAUST SYSTEM                   |         |
|----------------------------------|---------|
| Maximum exhaust gas flow         | 1       |
| Max. exhaust gas temp.           | /       |
| Maximum back pressure            | /       |
| External diameter exhaust pipe   | /       |
| ELECTRICAL SYSTEM                | 12 Vdc  |
| Starter motor power              | 1 kW    |
| Battery charging alternator cap. | 14 A    |
| Cold start                       | 1       |
| With cold start aid              | - 15 °C |
| AIR FILTER                       | Dry     |
| Combustion air flow              | 1       |
| HEAT REJECTED AT FULL LOAD       |         |
| To exhaust system                | /       |
| To water and oil                 | 1       |
| Radiated to room                 | 1       |
| To charge cooler                 | 1       |



## **A**LTERNATOR

| SYNCHRONOUS, THREE-PHASE, SELF-EXCITED, SELF-REGULATED |                         |                           |
|--|-------------------------|---------------------------|
|  | WITHOUT AVR             | WITH AVR                  |
| Continuos power  | 11.5                    | kVA                       |
| Stand-by power   | 12.5                    | kVA                       |
| Three phase voltage                                    | 400                     | Vac                       |
| Frequency  | 50                      | Hz                        |
| Cos φ  | 0.                      | .8                        |
| Model A.V.R.   | /                       | HVR 10                    |
| Voltage regulation acc.                                | ± 4 %                   | ± 1 %                     |
| Sustained short circuit current                        | ≤ 3                     | 3 In                      |
| Transient dip (100% load)                              | < 1                     | 5 %                       |
| Recovery time  |                         | /                         |
| Efficiency at 100% load                                | 83 % (400V - Cos φ 0.8) | 83.5 % (400V - Cos φ 0.8) |
| Insulation   | Clas                    | se H                      |
| Connection - Terminals                                 | Serie                   | - N°6                     |
| Electromagnetic compatibility (R.F.I. suppr.)          | EN55011                 |                           |
| Waveform distorsion - THD                              | <4                      | 1%                        |
| Thelephone interference - THF                          |                         | /                         |

| REACTANCES (11.5 KVA - 400V)     |             |              |
|----------------------------------|-------------|--------------|
| Direct axis synchronuos - Xd     | 280 %       | 239 %        |
| Direct axis transient - X'd      | 21 %        | 19 %         |
| Subdirect axis transient - X"d   | 5.8 %       | 4.6 %        |
| Quadrature axis synchronuos - Xq | 155 %       | 130 %        |
| Quadr. axis subtransient - X"q   |             | /            |
| Negative sequence - X2           |             | /            |
| Zero sequence - X0               |             | /            |
| TIME CONSTANTS                   |             |              |
| Transient - T'd                  | 0.04 sec    | 0.046 sec    |
| Subtransient - T"d               | 0.00        | 6sec         |
| Open circuit - T'do              | 0.53 sec    | 0.58 sec     |
| Armature - Ta                    |             | /            |
| Short-circuit ratio Kcc          | 0.62        | 0.72         |
| IP protection degree             | IP          | 23           |
| Cooling air flow                 | 0.082       | m³/sec.      |
| Coupling   Bearing               | Diretto SAE | 5 -7 ½ - N°1 |

## GENERAL SPECIFICATIONS

| Fuel tank capacity        | 38 lt.       |
|---------------------------|--------------|
| Running time (75% to PRP) | 14.5 h       |
| Starter battery           | 12 Vdc -38Ah |
| IP protection degree      | IP 23        |

| * Measured acoustic power LwA (pressure LpA)   | 93 dB(A) (68 dB(A) @ 7m) |
|--|--------------------------|
| * Guaranteed acoustic power LwA (pressure LpA) | 93 dB(A) (68 dB(A) @ 7m) |
| Performance class (ISO 8528)                   | G2                       |

<sup>\*</sup> Acoustic power according to European Directive 2000/14/CE

## Manual Control Panel

- Start and stop engine key
- Low oil pressure warning light with shutdown
- High cooling temperature warning light with shutdown
- Battery charge warning light fault
- Low fuel warning light
- Glow plug light
- Digital multifunction meter: Voltmeter Frequencymeter Total Hoursmeter Partial Hoursmeter (resettable) Battery voltage
- Fuel level gauge
- Emergency stop buttom
- Circuit breaker
- ELCB-GFI (Ground Fault Interruptor)
- Output sockets: 1x 400V 16A 3P+N+T 1x 230V 16A 2P+T 1x 230V 16A Schuko
- Earth terminal (PE)



# AUTOMATIC CONTROL PANEL

- · Controller InteliNano Plus
- Controller supply switch
- Battery charge warning light fault
- Emergency stop buttom
- TCM 35 remote control plug
- PAC (ATS) plug
- Battery charger
- Circuit breaker ELCB-GFI (Ground Fault Interruptor)
- Circuit breaker for 230V 16A sockets
- Output sockets: 1x 230V 32A 2P+T

1x 230V 16A 2P+T

1x 230V 16A Schuko

• Earth terminal (PE)

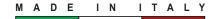
| INTELINANO PLUS                             | CONTROLLER CHARACTERISTICS   |
|---|--|
| Operating mode                              | MAN AUTO   |
| Display                                     | Graphic back-light LCD display 128x64 pixels   |
| LEDs  | <ul><li>Engine operation</li><li>AUTO operating mode</li><li>Alarm</li></ul>   |
| Buttons                                     | <ul> <li>START button</li> <li>STOP button</li> <li>AUTO button</li> <li>N° 2 buttons for controller programming</li> </ul>  |
| Generator Measures                          | <ul><li>Voltage: L1-L2</li><li>Current: I1</li><li>Powers: kVA</li><li>Frequency</li></ul>   |
| Engine Measures                             | <ul> <li>Water temperature (optional)</li> <li>Oil pressure (optional)</li> <li>Fuel level</li> <li>Rpm meter</li> <li>Battery voltage</li> <li>Maintance</li> <li>Hours meter</li> </ul>          |
| Generator Protections                       | Short circuit     Over-Udervoltage     Over-Uderfrequency     Phase sequence   |
| Engine Protections                          | Overspeed High water temperature warning Low oil pressure warning Low fuel level warning Under battery voltage Battery charge alternator failure Start failure Stop failure Emergency stop         |
| AMF functins (Automatic control panel only) | Measure mains voltage: L1-L2/L2-L3/L3-<br>L1 - N-L1/N-L2/N-L3     Measure mains frequency     Three phase detection     Over-Under mains voltage     Over-Under mains frequency     Phase sequence |

| Features      | Event log and alarms (10 events)     Operator interface with icons, no text     Remote Start and Stop     Pre-heating     Fully programmable from the panel or from PC     Direct connection to engines with ECU via Can bus J1939     Manual operation (MRS) with remote start     IP65 protection     Operation temperature: -20°C / +70°C |
|---------------|--|
| Communication | <ul><li>Setup USB port</li><li>CAN BUS interface (J1939 only)</li></ul>  |









# WEIGHT - DIMENSIONS AND ACCESSORIES

3E SX-12000 KTD1



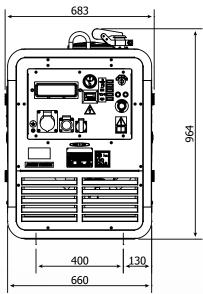
DRY WEIGHT MACHINE:

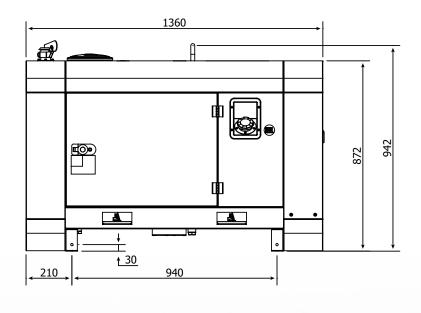
• 305 Kg

Generating set pictured may include optional accessories.



DIMENSIONS DRAW







### OPTIONS ON REQUEST

- \*Automatic transfer switch unit PAC 17 (25A)
- \*TCM35 Remote control
- Moving trolley CM9
- Site tow CTL 10000
- Road trailer CTV4
- · Locking Fuel Cap
- Earthing kit



Digital automatic control panel



FACTORY INSTALLATION OPTIONS

Isometer

#### **GENERAL INFORMATION**

### COMPLIANCE GENERATING SETS WITH EC DIRECTIVES AND STANDARDS

2006/42 / EC (Machines Directive)

2014/35 / EU (Low Voltage Directive)

2014/30 / EU (EMC Directive)

2000/14 / EC (Directive Acoustic Emission for machines for use outdoors)

ISO 8528 (Reciprocating internal combustion engine driven alternating current generating sets )



ISO 9001:2008 - Cert. 0192

#### WARRANTY

All devices are covered by the manufacturer's warranty.

The company reserves the right to change this specification without notice. For further information please contact the sales department.

© MOSA - Viale Europa, 59 - 20090 Cusago (Milano) - Italy -phone +39-0290352.1 - fax + 39-0290390466 E-mail: info@mosa.it Web site: www.mosa.it



<sup>\*</sup> Only with Automatic Control Panel