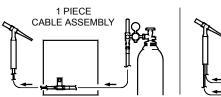
-CK WORLDWIDE INC.-

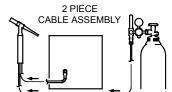
WARRANTY:

CK Worldwide, Inc. warrants products manufactured by CK Worldwide, Inc. to be free of defects in materials and workmanship. CK Worldwide, Inc. limits this warranty to replacement of the product or parts thereof and excludes liability for injury, property damage or economic loss attributable to product use or misuse. In any event, CK Worldwide, Inc. will only be responsible for its products when used with accessory items manufactured by CK Worldwide, Inc.

INSTALLATION: Before using this torch, - tighten regulator, hose and power cable fittings with proper wrenches. Using small pliers, securely tighten all knurled hose fittings (Slide the torch handle back for access to the torch connections). Purge the regulator and TIG torch with inert gas at 20 cubic feet per hour. Following these steps will ensure contamination free welds. Repeat this procedure whenever torch or regulator fittings have been detached.

CONNECTION DIAGRAM:

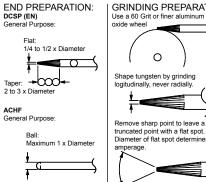


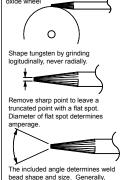


INFORMATION CHART:

Electrode Diameter in inches (mm)	Cup Size	WELDING CURRENT (AMPS) - TUNGSTEN TYPE				ARGON FLOW - FERROUS METALS		ARGON FLOW - ALUMINUM	
		AC Pure	AC Thoriated	DCSP Pure	DCSP Thoriated	Standard Body (Liters)	Gas Lens Body (Liters)	Standard Body (Liters)	Gas Lens Body (Liters)
.020 (0.50)	4 or 5	5 - 15	5 - 20	5 - 15	5 - 20	5-8 (3-4)	5-8 (3-4)	5-8 (3-4)	5-8 (3-4)
.040 (1.00)	4 or 5	10 - 60	15-80	15 - 70	20 - 80	5-10 (3-5)	5-8 (3-4)	5-12 (3-6)	5-10 (3-5)
1/16 (1.60)	4, 5 or 6	50 - 100	70 - 150	70 - 130	80 - 150	7-12 (4-6)	5-10 (3-5)	8-15 (4-7)	7-12 (4-6)
3/32 (2.40)	6, 7 or 8	100 - 160	140 - 235	150 - 220	150 - 250	10-15 (5-7)	8-10 (4-5)	10-20 (5-10)	10-15 (5-7)
1/8 (3.20)	7, 8 or 10	150 - 210	220 - 325	220 - 330	240 - 350	10-18 (5-9)	8-12 (4-6)	12-25 (6-12)	10-20 (5-10)
5/32 (4.00)	8 or 10	200 - 275	300 - 425	375 - 475	400 - 500	15-25 (7-12)	10-15 (5-7)	15-30 (7-14)	12-25 (6-12)
3/16 (4.80)	8 or 10	250 - 350	400 - 525	475-800	475-800	20-35 (10-17)	12-25 (6-12)	25-40 (12-19)	15-30 (7-14)
1/4 (6.40)	10	325 - 700	500 - 700	750 - 1000	700 - 1100	25-50 (12-24)	20-35 (10-17)	30-55 (14-26)	25-45 (12-21)

TUNGSTEN PREPARATION:

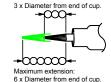




GRINDING PREPARATION: EXTENSION INSTRUCTION: STANDARD PARTS General Purpose:

3 x Diameter from end of cup.

GAS LENS PARTS General Purpose:



as the included angle increases. penetration increases and bead

Ball tip by arcing on clean metal at low current DCRP (EP) then slowly increase current to form the desired ball diameter.

CAUTION: Personal harm will result from touching the hot parts of a TIG torch without insulative protection, or from looking directly or indirectly at an arc or reflected arc. At no time should bare skin be exposed to a welding arc.



TIG TORCH MANUAL



MR70 MICRO TORCH

TECHNICAL INFORMATION

RATING @ 100% DUTY CYCLE: 70 AMP ACHF OR DCSP

COOLING METHOD: GAS COOLED

ACCESSORY ITEMS REQUIRED FOR COMPLETE INSTALLATION:

HEAD ACCESSORIES: MICRO TORCH POWER CABLE ADAPTOR: 105Z57 (15PCA)

MODEL SELECTOR - TORCH PACKAGES

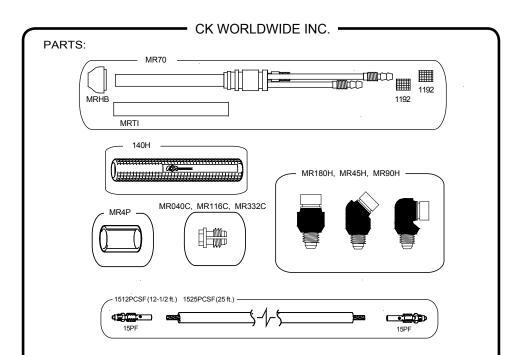
HEAD STYLE	CABLE STYLE	CABLE LENGTH	PART#
Rigid Head -	Head - 1 Diago		MR712SF
w/o valve	1 Piece	25 ft. (7.6 m)	MR725SF

IMPORTANT!! READ AND UNDERSTAND THE INFORMATION CONTAINED IN THIS MANUAL BEFORE OPERATING THE EQUIPMENT!

CK WORLDWIDE INC. 3501 "C" ST. N.E. **AUBURN. WA. 98002**

PHONE: (253) 854-5820 PHONE: (800) 426-0877 FAX: (253) 939-1746

www.ckworldwide.com ck@ckworldwide.com



PARTS LIST:

ACCESSORIES:

PART NUMBER	DESCRIPTION	PART NUMBER	DESCRIPTION		
MR140	Torch Body, 140 Amp	15PCA (105Z57)	Power Cable Adapter		
140H					
	Power Cable, Super Flex, 12-1/2 ft.	Safe-Loc Quick Connectors			
	Power Cable, Super Flex, 25 ft.	SL-2	TWECO		
MRHB	Handle Bushing	SL2-25	DINSE 25		
MR4P	Cup Clear Pyrex	SL2-35	DINSE 35		
MR040C	Collet .040	SL2-25M	DINSE 25 Gas-Thru		
MR116C	Collet 1/16	SL2-35M	DINSE 35 Gas-Thru		
MR332C	Collet 3/32				
MR180H	Head 180°				
MR45H	Head 45°				
MR90H	Head 90°				
MRTI	Neck Insulator				
T0409S20GC2	Tungsten .040" 2% Ceriated				
T1169S20GC2	Tungsten 1/16" 2% Ceriated				
T3329S20GC2	Tungsten 3/32" 2% Ceriated				

2



- Pen style electrode holder
- Multi-functional cover
- Tools for assembling and replacement of grinding wheel
- User instructions



Consistent Results: