




MasterTIG torches are the highest quality TIG torches available on the market as they include the most cutting-edge designs created by CK Worldwide. These torches were specifically designed to be smaller, lighter, and more compact than our standard line while providing technical advantages that can't be matched.



The UltraTIG series torches are a combination of the best innovations created by CK since 1967 to deliver the ultimate TIG welding experience. These torch packages feature a MasterTIG torch, a newly-designed textured torch handle with strain relief, Steady-Grip pistolgrip, Super-Flex cables, leather hose cover, and quick disconnects. Complete with an accessory kit including our exclusive standard Gas Saver kit.



CONTENTS

TIG V	VELDI	NG N	MACI	HINES
MT37	75-AC/	DC \	Wate	r-Coo

TIG WELDING MACHINES	
MT375-AC/DC Water-Cooled TIG System WC375 Water Cooler & MT375 Machine Onl	
MT200-AC/DC Compact TIG Welding Unit	8 -9
STANDARD TIG TORCHES	
Gas Cooled	
AIRCO TORCHES	
Water Cooled	16 – 19
MASTERTIG SERIES TORCHES	
MasterTIG Technology & Innovations	
MICRO TORCH	
Water Cooled	
ULTRATIG TORCHES	25-21
Gas Cooled	28
Water Cooled	
GAS SAVER KITS	
2 Series, 3 Series, Stubby & Large Diameter	30-31
COLD WIRE FEED	
Cold Wire Feed Unit	32
Cold Wire Torches Hand Held	
Cold Wire Torches Machine Mounted	34
Cold Wire Conduits / Extension Bracket	35
MACHINE TORCHES	
Robotic Torches	
Barrel Front & Back Loading	37
REMOTE AMPERAGE CONTROLS	
Steady-Grip™ Trigger Control	
Rotary Amperage Control	
Linear Amperage Control	
Wheel Amperage Control	
	42
SAFE-LOC HOSE/CABLE CONNECTORS Dinse	12 11
DILI9E	4 0 – 44

		Ξ,						

CABCC ACCCSSOTICS	
Power Cable Adapters	46
Cable Extensions	47
Cable Extensions / Hose Covers	48
CABLES / HOSES	
Cable / Hose Types	
Gas Cooled Cables / Hoses All Models	50 - 51
Water Cooled Cables / Hoses All Models	
Airco Power Cables / Hoses	
Machine Torch Power Cables / Hoses	
PURGE CHAMBER	56
ARGON HOSE / REGULATORS /	
GAS FLOW TESTER	
WEDGE COLLET / TORCH HOLDER	58
PURGE CUPS & TRAILING SHIELDS	59
TECHNICAL / SCHOLARSHIP INFO	60
TUNGSTEN	
Electrode Grinder Turbo-Sharp®XX	61
Selection Guide / Stick-Out Gauge	62 - 63
TORCH ACCESSORIES & PARTS	
Super Cups 2 Series & 3 Series	64-65
3 Series 17 / 18 / 26	67
3 Series <i>Gas Saver 17 / 18 / 26</i>	68
4 Series Stubby 17 / 18 / 26	68
51 Series <i>CK510</i>	69
8 Series <i>24 / 24W</i>	
OZMO & CUT-DOWN 24 / 24W / 80 / 90 / 180	
Micro Torch MR70 / MR140	
Standard Machine Series	
AIRCO A2 Series 10 / 20	
AIRCO A3 Series 16 / 35	
Accessory Kits	
Flex-Loc Series <i>FL130 / FL150 / FL230 / FL250</i>	
Replacement Torch Heads & Handles	75



Need technical information? Call or email to request a copy of our **Technical Guide** (Form 116)

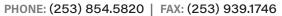
Tweco / Cam-Lock.....

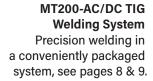
CONNECT WITH US ON:















welders and the best TIG welding professionals in the industry the MT375 delivers precision welding.

With background testing performed by production

PATENTED STEADY-GRIP FOOT PEDAL AMPERAGE CONTROL

This new foot pedal design provides maximum flexibility due to the integrated Steady-Grip pistol grip amperage control. Simply open up the foot pedal using two quick release bolts and extract the popular Steady-Grip pistol grip amperage control when needed. Attach your torch via the hook-and-loop straps and you're ready to weld!



COMPLETE MT375 WELDING SYSTEM INCLUDES:

- MT375-AC/DC & Utility Cart
- WC375 Dual-pump Water Cooler
- TL18 Flex-Head Torch with 12.5' (3.8m) Super-Flex™ Cables TL18-12SF FX
- Dinse Connector SLWHAT-35
- Gas Saver[™] Series 3 Accessories/ Consumables Kit AK-3GS
- Steady-Grip[™] Foot Pedal Amperage Control
- Ground Clamp with 12.5' (3.8m) Cable
- Single Flow Regulator
- Nylon Zipper Hose Cover CC-3-10
- 6'(1.8 m) Gas Hose ARH-6
- Utility Cart









Flexible torch

neck for

precise

positioning

GAS HOSE ARH-6 6 feet (1.8m)

GAS-SAVER KIT AK-3GS










MT375-AC/DC TIG WELDING SYSTEM

INCLUDES: MT375-AC/DC TIG Welding Machine, Water Cooler, Torch, Cables, Cart & Accessories





Advanced technology with an easy-to-use interface, perfect for all welders, from the novice to the master craftsman

MT375 SPECIFICATIONS

Input Voltage	230VAC ±10%, 50/60Hz, single phase
	460VAC ±10%, 50/60Hz, single phase
Input Current	230V: 44 Amps / 26 Amps
(I max)(I eff)	460V: 38 Amps / 23 Amps
Output Current Range GTAW Output Current	230V: 5 – 275 Amps DC; 5 – 260 Amps AC
	460V: 5 – 375 Amps DC; 5 – 360 Amps AC
	230V: 10 - 200 Amps DC
Range SMAW	460V: 10 - 300 Amps DC
Rated Output GTAW	230V: 275 Amps @ 21.0 VDC, 35% duty cycle 260 Amps @ 20.4 VAC, 35% duty cycle
	460V: 375 Amps @ 25.0 VDC, 35% duty cycle 360 Amps @ 24.2 VAC, 35% duty cycle
Rated Output	230V: 200 Amps @ 28.0 VDC, 40% duty cycle
SMAW	460V: 300 Amps @ 32.0 VDC, 40% duty cycle
Max. Open Circuit Volts	84 volts

PLEASE NOTE WHEN USING GENERATOR POWER: MINIMUM SUGGESTED POWER IS 15KVA @ 230 Volts

Gas Pre-flow	0.5 seconds		
Gas Post-flow	0.5 - 20 seconds		
AC Frequency	20 - 200 Hz		
Pulse Frequency	1 – 200 Hz		
Pulse Width	50%		
Background Current	10 - 100%		
Arc Start	High Frequency		
MT375	Height: 15 in. (381mm)		
Dimensions	Width: 10.5 in. (267mm)		
	Length: 20.5 in. (521mm)		
MT375 Weight	82 lb. (37.2kg)		
Full System	Height: 45 in. (1143mm)		
Dimensions	Width: 20 in. (508mm)		
	Length: 42 in. (1067mm)		
System Weight	170 lb. (77.1kg)		













DUAL-PUMP WATER COOLER

The WC375 water cooler included with the MT375 TIG welding system may also be purchased separately. The WC375 delivers maximum coolant flow due to the unit's twin pumps. Dual pumps work in tandem, one to pull coolant from system and one to push coolant into system maintaining proper volume of coolant. Twin fans insure maximum cooling on extra-large heat exchangers.

KEY FEATURES:

- Corrosion free
- No priming required
- Quick fill and drain, no-spill tank
- Easy maintenance



WC375 SPECIFICATIONS

Input Voltage	110VAC ±10%, 50/60Hz
Input Current (I max)	5 Amps
BTU (max)	14,200
Coolant Capacity	9 liters / 2.5 gallons
Coolant Type	Binzel® BTC-15 is recommended. 80% distilled water/20% organic coolant.
	Height: 18 in. (457mm)
Unit Dimensions	Width: 10.5 in. (267mm)
	Length: 24 in. (610mm)

Order # WC375

MT375-AC/DC MACHINE ONLY

The MT375AC/DC is a dual voltage powerful 375 amp inverter with; AC balance and frequency, post gas flow settings, and pulse settings that use analog dials allowing for ease of use and range.

Order # MT375-AC/DC-MO



MT200-AC/DC TIG WELDING SYSTEM CREATE, REPAIR & CUSTOMIZE



The MT200-AC/DC is the answer to both creativity and production driven TIG welding. This innovative TIG welding machine provides the ability to quickly and efficiently adapt to dynamic welding situations, while maintaining the same quality of experience you have come to expect from CK Worldwide.

Its compact portable design allows you to easily tackle any project from fabrication and education to aerospace and nuclear applications. Whether you TIG weld for enjoyment or as a career you will find that the MT200 can help you accomplish your toughest welding challenges.

With background testing performed by production welders and the best TIG welding professionals in the industry the MT200 delivers precision welding in a conveniently packaged system.

COMPLETE WELDING SYSTEM INCLUDES:

- MT200-AC/DC
- CK17 Flex-Head Torch with 12.5' (3.8m) Super-Flex Cables CK17-12-RSF FX
- Dinse Connector SL2-35MT
- AK-3 Accessories/Consumables Kit AK-3
- Foot Pedal Amperage Control
- Ground Clamp with 12.5' (3.8m) Cable
- Single Flow Regulator
- 6'(1.8 m) Gas Hose ARH-6
- 220V to 115V Power Adapter













DINSE CONNECTOR SL2-35MT



"As a welder of critical aircraft hardware, this machine is extremely easy to use and runs as smooth as our more expensive machines at work".

- R. Harper, AIRCRAFT WELDER, 38 YEARS EXPERIENCE















MT200 SPECIFICATIONS

Input Voltage	115VAC ±15%, 50/60Hz		
	220VAC ±15%,		
	50/60Hz,		
	single phase		
Input Current	<i>115V:</i> 21 Amps		
(I max)	220V: 34 Amps		
Output Current	<i>115V:</i> 5 – 140 Amps		
Range GTAW	220V: 5 – 200 Amps		
Output Current	115V: 10 - 110 Amps		
Range SMAW	220V: 10 – 160 Amps		
Rated Output	115V: 140A @ 15.6V,		
GTAW	40% duty cycle		
	220V: 200A @ 18.0V,		
	25% duty cycle		
Rated Output	115V: 110A @ 24.4V,		
SMAW	25% duty cycle		
	220V: 160A @ 26.4V,		
	30% duty cycle		
Max. Open Circuit Volts	74 volts		
Gas Pre-flow	0.5 seconds		
Gas Post-flow	0.5 - 20 seconds		
AC Frequency	20 - 250 Hz		
Pulse Frequency	1 – 200 Hz		
Pulse Width	50%		
Base Current	10 - 100%		
Arc Start	High Frequency		
Dimensions	Height: 15 in. (381mm)		
	Width: 8.5 in. (217mm)		
	Length: 20 in.		
	(502mm)		
Weight	32 lb. (14.5 kg)		

CK24



GAS COOLED | SAME AS CK80 & CK90 80 amp/90 amp ACHF or DCSP @ 100%

8 Series Head Accessories

CK24 & CK24V | RIGID | 80 AMP

HEAD STYLE	CABLE	CABLE LENGTH	STANDARD #	SUPER-FLEX#	SPECIFICATIONS
1 Piece RIGID 2 Piece	1 Dioco	12.5 ft. (3.8m)	CK24-12-R RG	CK24-12-RSF RG	8-1/4"
	1 Flece	25 ft. (7.6m)	CK24-25-R RG	CK24-25-RSF RG	(20.9cm)
	12.5 ft. (3.8m)	CK24-12-2 RG	CK24-12-2SF RG	2-1/4 oz (64gm)	
	2 Fiece	25 ft. (7.6m)	CK24-25-2 RG	CK24-25-2SF RG	(o - giii)
	1.0'	12.5 ft. (3.8m)	CK24V-12-R RG	CK24V-12-RSF RG	
RIGID	1 Piece	25 ft. (7.6m)	CK24V-25-R RG	CK24V-25-RSF RG	
+ VALVE	2 Piece	12.5 ft. (3.8m)	CK24V-12-2 RG	CK24V-12-2SF RG	
		25 ft. (7.6m)	CK24V-25-2 RG	CK24V-25-2SF RG	
DA DTC OOL	IOLIN A A DI E	0.00 / TODOLLZE	/AND. E 75 / OADL.	EO EO / ADADTED/DINIOE	10 11 0 10

PARTS CONSUMABLES 69 / TORCH 75 / HANDLE 75 / CABLES 50 / ADAPTER/DINSE 43-44 & 46

CK24 & CK24V | FLEX | 90 AMP

			-1		
HEAD STYLE	CABLE	CABLE LENGTH	STANDARD #	SUPER-FLEX #	SPECIFICATIONS
	1 Piece	12.5 ft. (3.8m)	CK24-12-R FX	CK24-12-RSF FX	8-1/4"
FLEX	1 Flece	25 ft. (7.6m)	CK24-25-R FX	CK24-25-RSF FX	(20.9cm)
	12.5 ft. (3.8m)	CK24-12-2 FX	CK24-12-2SF FX	2-1/4 oz (64gm)	
	2 Piece	25 ft. (7.6m)	CK24-25-2 FX	CK24-25-2SF FX	(o - giii)
	1 Piece	12.5 ft. (3.8m)	CK24V-12-R FX	CK24V-12-RSF FX	
FLEX	1 Flece	25 ft. (7.6m)	CK24V-25-R FX	CK24V-25-RSF FX	
+ VALVE	2 Piece	12.5 ft. (3.8m)	CK24V-12-2 FX	CK24V-12-2SF FX	
	Z FIECE	25 ft. (7.6m)	CK24V-25-2 FX	CK24V-25-2SF FX	

PARTS CONSUMABLES 69 / TORCH 75 / HANDLE 75 / CABLES 50 / ADAPTER/DINSE 43-44 & 46

LOW PROFILE TORCH & KIT PACKAGES OZMO

80AMP OZMO HEAD STYLE CABLE CABLE LENGTH 12.5 ft. (3.8m) CK24-12SF-OZMO 1 Piece **RIGID** SUPER-FLEX 25 ft. (7.6m) CK24-25SF-OZMO PARTS TORCH BODY CK24 / HANDLE HS / CABLES 50

80AMP CUT-DOWN HEAD STYLE CABLE CABLE LENGTH 12.5 ft. (3.8m) CK24-12SF-CD 1 Piece **RIGID** SUPER-FLEX 25 ft. (7.6m) CK24-25SF-CD TORCH BODY CK24 / HANDLE HS / CABLES 50 PARTS



ACCESSORY KIT ONLY KIT-OZMO

CK24 CK80

CK24 FLEX CK90

CUT-DOWN



ACCESSORY KIT ONLY KIT-CD

8 Series, OZMO, and Cut-Down Accessory Kits available on page 73 for these torches.



CK9

GAS COOLED 125 amp ACHF or DCSP @ 100% 2 Series Head Accessories

CK9 & CK9V | RIGID

		0.4.01.5.1.5.1.05.1.		L GUIDED ELEVA	005015101510110
HEAD STYLE	CABLE	CABLE LENGTH	STANDARD #	SUPER-FLEX#	SPECIFICATIONS
	1 Piece	12.5 ft. (3.8m)	CK9-12-R RG	CK9-12-RSF RG	7-1/2"
RIGID 2 Pied	Triece	25 ft. (7.6m)	CK9-25-R RG	CK9-25-RSF RG	(19.0cm)
	2 Dioco	12.5 ft. (3.8m)	CK9-12-2 RG	CK9-12-2SF RG	2.75 oz (78gm)
	2 Fiece	25 ft. (7.6m)	CK9-25-2 RG	CK9-25-2SF RG	(70giii)
	1 Piece	12.5 ft. (3.8m)	CK9V-12-R RG	CK9V-12-RSF RG	
RIGID		25 ft. (7.6m)	CK9V-25-R RG	CK9V-25-RSF RG	
+ VALVE	2 Piece	12.5 ft. (3.8m)	CK9V-12-2 RG	CK9V-12-2SF RG	
	Z FIECE	25 ft. (7.6m)	CK9V-25-2 RG	CK9V-25-2SF RG	

PARTS CONSUMABLES 66 / TORCH 75 / HANDLE 75 / CABLES 50 / ADAPTER/DINSE 43-44 & 46

CK9 & CK9V | FLEX

HEAD STYLE	CABLE	CABLE LENGTH	STANDARD #	SUPER-FLEX#	SPECIFICATIONS
FLEX -	1 Diago	12.5 ft. (3.8m)	CK9-12-R FX	CK9-12-RSF FX	8"
	1 Piece	25 ft. (7.6m)	CK9-25-R FX	CK9-25-RSF FX	(20.3cm)
	2 Piece	12.5 ft. (3.8m)	CK9-12-2 FX	CK9-12-2SF FX	3.5 oz (99gm)
	2 Piece	25 ft. (7.6m)	CK9-25-2 FX	CK9-25-2SF FX	(aagiii)
	1 Piece	12.5 ft. (3.8m)	CK9V-12-R FX	CK9V-12-RSF FX	
FLEX		25 ft. (7.6m)	CK9V-25-R FX	CK9V-25-RSF FX	
+ VALVE	2 Piece	12.5 ft. (3.8m)	CK9V-12-2 FX	CK9V-12-2SF FX	
		25 ft. (7.6m)	CK9V-25-2 FX	CK9V-25-2SF FX	

PARTS CONSUMABLES 66 / TORCH 75 / HANDLE 75 / CABLES 50 / ADAPTER/DINSE 43-44 & 46

CK9P & CK9PV | PENCIL

HEAD STYLE	CABLE	CABLE LENGTH	STANDARD #	SUPER-FLEX#	SPECIFICATIONS
	1 Piece	12.5 ft. (3.8m)	CK9P-12-R	CK9P-12-RSF	7-3/4"
RIGID	1 Flece	25 ft. (7.6m)	CK9P-25-R	CK9P-25-RSF	(19.7cm)
nidib	2 Piece	12.5 ft. (3.8m)	CK9P-12-2	CK9P-12-2SF	3 oz (85gm)
	2 Piece	25 ft. (7.6m)	CK9P-25-2	CK9P-25-2SF	(oogiii)
	1 Piece	12.5 ft. (3.8m)	CK9PV-12-R	CK9PV-12-RSF	
RIGID	1 Flece	25 ft. (7.6m)	CK9PV-25-R	CK9PV-25-RSF	
+ VALVE	0 D'	12.5 ft. (3.8m)	CK9PV-12-2	CK9PV-12-2SF	
	2 Piece	25 ft. (7.6m)	CK9PV-25-2	CK9PV-25-2SF	

PARTS CONSUMABLES 66 / TORCH 75 / HANDLE 75 / CABLES 50 / ADAPTER/DINSE 43-44 & 46

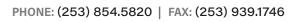
CKPF130 | PENCIL FLEX 10" (25.4cm) length available, call for ordering information.

HEAD STYLE	CABLE	CABLE LENGTH	STANDARD #	SUPER-FLEX#	SPECIFICATIONS
FLEX	1 Piece	12.5 ft. (3.8m)	CKPF1312H	CKPF1312HSF	11" (27.9cm)
	1 Flece	25 ft. (7.6m)	CKPF1325H	CKPF1325HSF	3 oz (85gm)

PARTS CONSUMABLES 66 / TORCH 75 / HANDLE 75 / CABLES 50 / ADAPTER/DINSE 43-44 & 46

6" (15.2cm) Neck

2 Series Accessory Kits available on pages 72 & 73 for these torches.





CKI7

GAS COOLED | SAME AS CK150 150 amp ACHF or DCSP @ 100% 3 Series Head Accessories



CK17 & CK17V | RIGID

••••		•			
HEAD STYLE	CABLE	CABLE LENGTH	STANDARD #	SUPER-FLEX#	SPECIFICATIONS
	1 Piece	12.5 ft. (3.8m)	CK17-12-R RG	CK17-12-RSF RG	8-1/8"
RIGID	Triece	25 ft. (7.6m)	CK17-25-R RG	CK17-25-RSF RG	(20.6cm)
nidib	2 Piece	12.5 ft. (3.8m)	CK17-12-2 RG	CK17-12-2SF RG	5 oz (141gm)
	2 Fiece	25 ft. (7.6m)	CK17-25-2 RG	CK17-25-2SF RG	(ITIGIII)
	1 Piece	12.5 ft. (3.8m)	CK17V-12-R RG	CK17V-12-RSF RG	
RIGID	Triece	25 ft. (7.6m)	CK17V-25-R RG	CK17V-25-RSF RG	
+ VALVE	2 Piece	12.5 ft. (3.8m)	CK17V-12-2 RG	CK17V-12-2SF RG	
	∠ Flece	25 ft. (7.6m)	CK17V-25-2 RG	CK17V-25-2SF RG	

PARTS CONSUMABLES 67-68 / TORCH 75 / HANDLE 75 / CABLES 50 / ADAPTER/DINSE 43-44 & 46

CK17 & CK17V | FLEX

HEAD STYLE	CABLE	CABLE LENGTH	STANDARD #	SUPER-FLEX#	SPECIFICATIONS
	1 Piece	12.5 ft. (3.8m)	CK17-12-R FX	CK17-12-RSF FX	8-3/4"
FLEV	1 Flece	25 ft. (7.6m)	CK17-25-R FX	CK17-25-RSF FX	(22.2cm)
FLEX	2 Piece	12.5 ft. (3.8m)	CK17-12-2 FX	CK17-12-2SF FX	5 oz (141gm)
		25 ft. (7.6m)	CK17-25-2 FX	CK17-25-2SF FX	(141gill)
	1 Piece	12.5 ft. (3.8m)	CK17V-12-R FX	CK17V-12-RSF FX	
FLEX		25 ft. (7.6m)	CK17V-25-R FX	CK17V-25-RSF FX	
+ VALVE	0 D'	12.5 ft. (3.8m)	CK17V-12-2 FX	CK17V-12-2SF FX	
	2 Piece	25 ft. (7.6m)	CK17V-25-2 FX	CK17V-25-2SF FX	

PARTS CONSUMABLES 67-68 / TORCH 75 / HANDLE 75 / CABLES 50 / ADAPTER/DINSE 43-44 & 46

CK17RG-T & CK17VRG-T | THREAD-ON

HEAD STYLE	CABLE	CABLE LENGTH	STANDARD #	SUPER-FLEX#	SPECIFICATIONS
	1 Piece	12.5 ft. (3.8m)	CK17-12-R RG-T	CK17-12-RSFRG-T	8-1/8"
RIGID	Triece	25 ft. (7.6m)	CK17-25-R RG-T	CK17-25-RSFRG-T	(20.6cm)
nidib	2 Piece	12.5 ft. (3.8m)	CK17-12-2 RG-T	CK17-12-2SFRG-T	5 oz (141gm)
		25 ft. (7.6m)	CK17-25-2 RG-T	CK17-25-2SFRG-T	(ITIGIII)
	1 Piece	12.5 ft. (3.8m)	CK17V-12-R RG-T	CK17V-12-RSFRGT	
RIGID	1 Flece	25 ft. (7.6m)	CK17V-25-R RG-T	CK17V-25-RSFRGT	
+ VALVE	0 D'	12.5 ft. (3.8m)	CK17V-12-2 RG-T	CK17V-12-2SFRGT	
	2 Piece	25 ft. (7.6m)	CK17V-25-2 RG-T	CK17V-25-2SFRGT	

PARTS CONSUMABLES 67-68 / TORCH 75 / HANDLE 75 / CABLES 50 / ADAPTER/DINSE 43-44 & 46

CK17P | PENCIL

HEAD STYLE	CABLE	CABLE LENGTH	STANDARD #	SUPER-FLEX#	SPECIFICATIONS
	1 D:	12.5 ft. (3.8m)	CK17P-12-R RG	CK17P-12-RSF	8-1/2"
RIGID	1 Piece	25 ft. (7.6m)	CK17P-25-R RG	CK17P-25-RSF	(21.6cm)
חוטוט	2 Diago	12.5 ft. (3.8m)	CK17P-12-2	CK17P-12-2SF	3 oz (85gm)
	2 Piece	25 ft. (7.6m)	CK17P-25-2	CK17P-25-2SF	

PARTS CONSUMABLES 67-68 / TORCH 75 / HANDLE 75 / CABLES 50 / ADAPTER/DINSE 43-44 & 46







CK26

GAS COOLED 200 amp ACHF or DCSP @ 100% 3 Series Head Accessories

CK26 & CK26V | RIGID

	HEAD STYLE	CABLE	CABLE LENGTH	STANDARD #	SUPER-FLEX#	SPECIFICATIONS
		1 Piece	12.5 ft. (3.8m)	CK26-12-R RG	CK26-12-RSF RG	9-1/2"
	RIGID	1 Flece	25 ft. (7.6m)	CK26-25-R RG	CK26-25-RSF RG	(24.1cm)
	niuiD	2 Piece	12.5 ft. (3.8m)	CK26-12-2 RG	CK26-12-2SF RG	7-1/2 oz
			25 ft. (7.6m)	CK26-25-2 RG	CK26-25-2SF RG	(212gm)
		1 Piece	12.5 ft. (3.8m)	CK26V-12-R RG	CK26V-12-RSF RG	` 0 ,
	RIGID + VALVE		25 ft. (7.6m)	CK26V-25-R RG	CK26V-25-RSF RG	7/8" x 14RH
		2 Piece	12.5 ft. (3.8m)	CK26V-12-2 RG	CK26V-12-2SF RG	power cable
			25 ft. (7.6m)	CK26V-25-2 RG	CK26V-25-2SF RG	connections

PARTS CONSUMABLES 67–68 / TORCH 75 / HANDLE 75 / CABLES 50 / ADAPTER/DINSE 43–44 & 46

CK26 & CK26V | FLEX

HEAD STYLE	CABLE	CABLE LENGTH	STANDARD #	SUPER-FLEX#	SPECIFICATIONS
	1 Piece	12.5 ft. (3.8m)	CK26-12-R FX	CK26-12-RSF FX	9-5/8"
FLEX	1 Piece	25 ft. (7.6m)	CK26-25-R FX	CK26-25-RSF FX	(24.4cm)
FLEX	2 Piece	12.5 ft. (3.8m)	CK26-12-2 FX	CK26-12-2SF FX	
		25 ft. (7.6m)	CK26-25-2 FX	CK26-25-2SF FX	7-1/2 oz (212gm)
	1 Piece	12.5 ft. (3.8m)	CK26V-12-R FX	CK26V-12-RSF FX	, ,
FLEX	i Fiece	25 ft. (7.6m)	CK26V-25-R FX	CK26V-25-RSF FX	7/8" x 14RH
+ VALVE	2 Diago	12.5 ft. (3.8m)	CK26V-12-2 FX	CK26V-12-2SF FX	power cable
	2 Piece	25 ft. (7.6m)	CK26V-25-2 FX	CK26V-25-2SF FX	connections

PARTS CONSUMABLES 67-68 / TORCH 75 / HANDLE 75 / CABLES 50 / ADAPTER/DINSE 43-44 & 46

CK26P | PENCIL

HEAD STYLE	CABLE	CABLE LENGTH	STANDARD #	SUPER-FLEX#	SPECIFICATIONS	
	1 Piece	12.5 ft. (3.8m)	CK26P-12-R	CK26P-12-RSF	9-1/4"	
RIGID	i Fiece	25 ft. (7.6m)	CK26P-25-R	CK26P-25-RSF	(23.5cm)	
nidib	2 Dioco	12.5 ft. (3.8m)	CK26P-12-2	CK26P-12-2SF	l ` . <i>'</i> .	
	2 Piece	25 ft. (7.6m)	CK26P-25-2	CK26P-25-2SF	3 oz (85gm)	
DARTO CONCUENTARIO DE OZ. CO ATORONIZA ANADIA DE CONCUENTA ARABITARIO DE CONCU						

PARTS CONSUMABLES 67–68 / TORCH 75 / HANDLE 75 / CABLES 50 / ADAPTER/DINSE 43–44 $\&\,46$



3 Series Accessory Kits available on pages 72 & 73 for these torches.






CK26HD

GAS COOLED | HEAVY DUTY 300 amp ACHF or DCSP @ 60% 3 Series Head Accessories

Designed for heavy duty applications where watercooled torches aren't an option. The CK26 Heavy Duty torch packages allow for higher amperage capabilities by utilizing a larger gauge power cable and separate SuperFlex[™] gas/argon line.





HEAD STYLE	CABLE	CABLE LENGTH	STANDARD #	SPECIFICA- TIONS
RIGID	2 Piece	12.5 ft. (3.8m)	CKCS26122RG	9-1/2" (24.1cm)
nidib	2 Fiece	25 ft. (7.6m)	CKCS26252RG	7-1/2 oz
RIGID + VALVE	2 Piece	12.5 ft. (3.8m)	CKCS26V122RG	(212gm)
	2 Piece	25 ft. (7.6m)	CKCS26V252RG	

PARTS CONSUMABLES 67–68 / TORCH 75 / HANDLE 75 / CABLES 51

CK26HD | FLEX

STANDARD LUG CONNECTOR

HEAD STYLE	CABLE	CABLE LENGTH	STANDARD #	SPECIFICATIONS
FLEX	2 Diago	12.5 ft. (3.8m)	CKCS26122FX	9-5/8" (24.4cm)
FLEX	2 Piece	25 ft. (7.6m)	CKCS26252FX	7-1/2 oz
FLEX	2 Piece	12.5 ft. (3.8m)	CKCS26V122FX	(212gm)
+ VALVE	2 Fiece	25 ft. (7.6m)	CKCS26V252FX	

PARTS CONSUMABLES 67-68 / TORCH 75 / HANDLE 75 / CABLES 51

CK26HD | RIGID & FLEX TWECO CONNECTOR

– – –				
HEAD STYLE	CABLE	CABLE LENGTH	STANDARD #	SPECIFICATIONS
RIGID + VALVE	2 Piece	12.5 ft. (3.8m)	CKCS26V122RGGI	9-1/2" (24.1cm)
	2 Fiece	25 ft. (7.6m)	CKCS26V252RGGI	7-1/2 oz
FLEX + VALVE	2 Piece	12.5 ft. (3.8m)	CKCS26V122FXGI	(212gm)
		25 ft. (7.6m)	CKCS26V252FXGI	

PARTS CONSUMABLES 67-68 / TORCH 75 / HANDLE 75 / CABLES 51

CK26HD uses same torch body as CK26.





Connector



AIRCO TORCHES

Super-Flex* cables available upon request, contact customer service for details.

CKA10 & CKA10V | AIRCO 100 AMP

	HEAD STYLE	CABLE	CABLE LENGTH	STANDARD #	SPECIFICATIONS	
	RIGID	1 Piece*	12.5 ft. (3.8m)	CKA102	8-1/8" (20.6cm)	
	RIGID		25 ft. (7.6m)	CKA105	3-1/2 oz (99gm)	
	RIGID	1 Piece*	12.5 ft. (3.8m)	CKA102V	A2 Series Head Accessories	
	+ VALVE		25 ft. (7.6m)	CKA105V	AZ Series riedu Accessories	
PARTS CONSUMABLES 71 / TORCH 75 / HANDLE 75 / CABLES 54 / ADAPTER 46					ABLES 54 / ADAPTER 46	

CKA16 & CKA16V | AIRCO 200 AMP

HEAD STYLE	CABLE	CABLE LENGTH	STANDARD #	SPECIFICATIONS
	1 Piece*	12.5 ft. (3.8m)	CKA162 RG	9-3/8" (23.8cm)
RIGID	i Piece.	25 ft. (7.6m)	CKA165 RG	7-1/2 oz (212gm)
nidib	2 Piece*	12.5 ft. (3.8m)	CKA162N RG	A3 Series Head Accessories
		25 ft. (7.6m)	CKA165N RG	AS Selles Head Accessories
	4 D' *	12.5 ft. (3.8m)	CKA162V RG	
RIGID	1 Piece*	25 ft. (7.6m)	CKA165V RG	
+ VALVE	2 Piece*	12.5 ft. (3.8m)	CKA162VN RG	
	2 Piece"	25 ft. (7.6m)	CKA165VN RG	

PARTS CONSUMABLES 71/ TORCH 75 / HANDLE 75 / CABLES 54 / ADAPTER/DINSE 43-44 & 46

CKA16 & CKA16V FLEX | AIRCO 200 AMP

HEAD STYLE	CABLE	CABLE LENGTH	STANDARD #	SPECIFICATIONS
	1 Piece*	12.5 ft. (3.8m)	CKA162 FX	9-3/8" (23.8cm)
FLEV	i Fiece	25 ft. (7.6m)	CKA165 FX	7-1/2 oz (212gm)
FLEX	2 Piece*	12.5 ft. (3.8m)	CKA162N FX	A3 Series Head Accessories
		25 ft. (7.6m)	CKA165N FX	AS Series Head Accessories
	1 Piece*	12.5 ft. (3.8m)	CKA162V FX	
FLEX		25 ft. (7.6m)	CKA165V FX	
+ VALVE	2 Diago*	12.5 ft. (3.8m)	CKA162VN FX	
	2 Piece*	25 ft. (7.6m)	CKA165VN FX	

PARTS CONSUMABLES 71/ TORCH 75 / HANDLE 75 / CABLES 54 / ADAPTER/DINSE 43-44 & 46

CKA20 & CKA20V | AIRCO 250 AMP

						
HEAD STYLE	CABLE	CABLE LENGTH	TRI-FLEX#	SPECIFICATIONS		
RIGID	3 Piece*	12.5 ft. (3.8m)	CKA202	8-1/2" (21.6cm)		
RIGID		25 ft. (7.6m)	CKA205	4 oz (113gm)		
RIGID	3 Piece*	12.5 ft. (3.8m)	CKA202V	A2 Series Head Accessories		
+ VALVE		25 ft. (7.6m)	CKA205V	AZ Series nead Accessories		
PARTS	PARTS CONSUMABLES 71 / TORCH 75 / HANDLE 75 / CABLES 54 / ADAPTER 46					

CKA35 & CKA35V | AIRCO 350 AMP

HEAD	D STYLE	CABLE	CABLE LENGTH	TRI-FLEX#	SPECIFICATIONS	
DI	RIGID	3 Piece*	12.5 ft. (3.8m)	CKA352	8-1/2" (21.6cm)	
nı		3 FIECE	25 ft. (7.6m)	CKA355	4 oz (113gm)	
RI	RIGID + VALVE	3 Piece*	12.5 ft. (3.8m)	CKA352V	A3 Series Head Accessories	
+ V			25 ft. (7.6m)	CKA355V	AS Selles Head Accessories	
PAR	RTS	CONSUMABLES 71 / TORCH 75 / HANDLE 75 / CABLES 54 / ADAPTER 46				



CK24W

WATER COOLED

180 amp ACHF or DCSP @ 100%

8 Series Head Accessories



CK24W | RIGID

HEAD STYLE	CABLE	CABLE LENGTH	STANDARD #	TRI-FLEX#	SUPER-FLEX#	SPECIFICATIONS
RIGID	3 Piece	12.5 ft. (3.8m)	CK24W-12	CK1812	CK24W-12SF	8-1/8" (20.6cm)
		25 ft. (7.6m)	CK24W-25	CK1825	CK24W-25SF	3-1/2 oz (99gm)

PARTS CONSUMABLES 69 / TORCH 75 / HANDLE 75 / CABLES 52 / ADAPTER/DINSE 43-44 & 46

CK24W | RIGID EXTRA LENGTH SERIES

HEAD STYLE	CABLE	CABLE LENGTH	TRI-FLEX#	SUPER-FLEX#
LONG HEAD	3 Piece	12.5 ft. (3.8m)	CKL1812	CKL1812SF
4-1/2" Neck		25 ft. (7.6m)	CKL1825	CKL1825SF
X-LONG	3 Piece	12.5 ft. (3.8m)	CKXL1812	CKXL1812SF
HEAD 7-1/2" Neck		25 ft. (7.6m)	CKXL1825	CKXL1825SF
XX-LONG	3 Piece	12.5 ft. (3.8m)	CKXXL1812	CKXXL1812SF
HEAD 11-1/2" Neck		25 ft. (7.6m)	CKXXL1825	CKXXL1825SF



PARTS CONSUMABLES 69 / TORCH 75 / HANDLE 75 / CABLES 52 / ADAPTER/DINSE 43-44 & 46

LOW PROFILE TORCH & KIT PACKAGES

180AMP OZMO

HEAD STYLE	CABLE	CABLE LENGTH	SUPER-FLEX#		
RIGID	3 Piece	12.5 ft. (3.8m)	CK24W-12SF-OZMO		
RIGID		25 ft. (7.6m)	CK24W-25SF-OZMO		
PARTS TORCH BODY CK24W / HANDLE HS / CABLES 53					

OZMO



ACCESSORY KIT ONLY KIT-OZMO

180AMP CUT-DOWN

HEAD STYLE	CABLE	CABLE LENGTH	SUPER-FLEX#		
DICID	0 Di	12.5 ft. (3.8m) CK24W-12SF-C			
RIGID	3 Piece	25 ft. (7.6m)	CK24W-25SF-CD		
PARTS TORCH BODY CK24W / HANDLE HS / CABLES 53					

129" 32.8mm 46" 11.8mm

ACCESSORY KIT ONLY KIT-CD



8 Series, OZMO, and Cut-Down Accessory Kits available on page 73 for these torches.



CK20

WATER COOLED 250 amp ACHF or DCSP @ 100% 2 Series Head Accessories

CK20 & CK20V | RIGID

HEAD STYLE	CABLE	CABLE LENGTH	STANDARD#	TRI-FLEX#	SUPER-FLEX#	SPECIFICATIONS
RIGID	3 Piece	12.5 ft. (3.8m)	CK20-12	CK212	CK20-12SF	7-1/2"
RIGID		25 ft. (7.6m)	CK20-25	CK225	CK20-25SF	(19.0cm)
RIGID	3 Piece	12.5 ft. (3.8m)	CK20V-12	CK212V	CK20V-12SF	3 oz (85gm)
+ VALVE		25 ft. (7.6m)	CK20V-25	CK225V	CK20V-25SF	(obgiii)

PARTS CONSUMABLES 66 / TORCH 75 / HANDLE 75 / CABLES 52 / ADAPTER/DINSE 43-44 & 46

CK20 & CK20V | FLEX

HEAD STYLE	CABLE	CABLE LENGTH	STANDARD #	TRI-FLEX#	SUPER-FLEX#	SPECIFICATIONS
FLEX	3 Piece	12.5 ft. (3.8m)	CK20-12 FX	CK212 FX	CK20-12SF FX	7-1/2"
FLEX		25 ft. (7.6m)	CK20-25 FX	CK225 FX	CK20-25SF FX	(19.0cm)
FLEX	3 Piece	12.5 ft. (3.8m)	CK20V-12 FX	CK212V FX	CK20V-12SF FX	3 oz (85gm)
FLEX + VALVE		25 ft. (7.6m)	CK20V-25 FX	CK225V FX	CK20V-25SF FX	(obgiii)

PARTS CONSUMABLES 66 / TORCH 75 / HANDLE 75 / CABLES 52 / ADAPTER/DINSE 43-44 & 46

CK20P | PENCIL

HEAD STYLE	CABLE	CABLE LENGTH	STANDARD#	SUPER-FLEX#	SPECIFICATIONS		
RIGID	3 Piece	12.5 ft. (3.8m)	CK20P-12	CK20P-12SF	7-1/2" (19.0cm)		
nidib	3 Fiece	25 ft. (7.6m)	CK20P-25	CK20P-25SF	3 oz (85gm)		

PARTS CONSUMABLES 66 / TORCH 75 / HANDLE 75 / CABLES 52 / ADAPTER/DINSE 43-44 & 46

CK200 | RIGID EXTRA LENGTH SERIES

HEAD STYLE	CABLE	CABLE LENGTH	TRI-FLEX#	SUPER-FLEX#
LONG HEAD	3 Piece	12.5 ft. (3.8m)	CKL212	CKL212SF
4-1/2" Neck	3 Fiece	25 ft. (7.6m)	CKL225	CKL225SF
X-LONG HEAD		12.5 ft. (3.8m)	CKXL212	CKXL212SF
7-1/2" Neck	3 Piece	25 ft. (7.6m)	CKXL225	CKXL225SF
XX-LONG HEAD 11-1/2" Neck	3 Piece	12.5 ft. (3.8m)	CKXXL212	CKXXL212SF
		25 ft. (7.6m)	CKXXL225	CKXXL225SF

PARTS CONSUMABLES 66 / TORCH 75 / HANDLE 75 / CABLES 52 / ADAPTER/DINSE 43-44 & 46

CK25 & CKPF200 | PENCIL FLEX

HEAD STYLE	CABLE	CABLE LENGTH	STANDARD #	TRI-FLEX#	SUPER-FLEX#	SPECIFICATIONS
FLEX	3	12.5 ft. (3.8m)	CK25-12	CKPF212	CK25-12SF	11-1/2" (29.2cm)
	Piece	25 ft. (7.6m)	CK25-25	CKPF225	CK25-25SF	3 oz (85gm)

PARTS CONSUMABLES 66 / TORCH 75 / HANDLE 75 / CABLES 52 / ADAPTER/DINSE 43-44 & 46

6" (15.2cm) Neck







CK18

WATER COOLED 350 amp ACHF or DCSP @ 100% 3 Series Head Accessories

CK18 & CK18V | RIGID

HEAD STYLE	CABLE	CABLE LENGTH	STANDARD #	TRI-FLEX#	SUPER-FLEX#	SPECIFICATIONS
RIGID	3 Piece	12.5 ft. (3.8m)	CK18-12	CK312	CK18-12SF	9-1/2"
חוטוט		25 ft. (7.6m)	CK18-25	CK325	CK18-25SF	(24.1cm)
RIGID	0 Di	12.5 ft. (3.8m)	CK18V-12	CK312V	CK18V-12SF	6.5 oz (184gm)
+ VALVE	3 Piece	25 ft. (7.6m)	CK18V-25	CK325V	CK18V-25SF	(104giii)

PARTS CONSUMABLES 67–68 / TORCH 75 / HANDLE 75 / CABLES 52 / ADAPTER/DINSE 43–44 & 46

CK18 & CK18V | FLEX

ONIO & ONIO 1 EEX									
HEAD STYLE	CABLE	CABLE LENGTH	STANDARD#	TRI-FLEX#	SUPER-FLEX#	SPECIFICATIONS			
FLEX	3 Piece	12.5 ft. (3.8m)	CK18-12 FX	CK312 FX	CK18-12SF FX	9-1/2"			
FLEX	3 Piece	25 ft. (7.6m)	CK18-25 FX	CK325 FX	CK18-25SF FX	(24.1cm)			
FLEX	2 Diago	12.5 ft. (3.8m)	CK18V-12 FX	CK312V FX	CK18V-12SF FX	6.5 oz (184gm)			
+ VALVE	3 Piece	25 ft. (7.6m)	CK18V-25 FX	CK325V FX	CK18V-25SF FX	(104giii)			
PARTS CONSUMABLES 67–68 / TORCH 75 / HANDLE 75 / CABLES 52 / ADAPTER/DINSE 43–44 & 46									

CK18P | PENCIL

HEAD STYLE	CABLE	CABLE LENGTH	STANDARD #	SUPER-FLEX#	SPECIFICATIONS
RIGID	3 Piece	12.5 ft. (3.8m)	CK18P-12	CK18P-12SF	9-1/4" (23.5cm)
RIGID	3 Piece	25 ft. (7.6m)	CK18P-25	CK18P-25SF	3 oz (85gm)

PARTS CONSUMABLES 67–68 / TORCH 75 / HANDLE 75 / CABLES 52 / ADAPTER/DINSE 43 –44 & 46



3 Series Accessory Kits available on pages 72 & 73 for these torches.





CKI8HD

WATER COOLED | HEAVY DUTY 400 amp ACHF or DCSP @ 100% 3 Series Head Accessories

CK18 & CK18V | HEAVY DUTY

HEAD STYLE	CABLE	CABLE LENGTH	STANDARD #	SUPER-FLEX#	SPECIFICATIONS
RIGID RIGID + VALVE	3 Piece	12.5 ft. (3.8m)	CK18-12-R	CK18-12-RSF	9-1/2"
	3 Piece	25 ft. (7.6m)	CK18-25-R	CK18-25-RSF	(24.1cm)
	0 D:	12.5 ft. (3.8m)	CK18V-12-R	CK18V-12-RSF	6.5 oz (184gm)
	3 Piece	25 ft. (7.6m)	CK18V-25-R	CK18V-25-RSF	(104gill)

PARTS CONSUMABLES 67-68 / TORCH 75 / HANDLE 75 / CABLES 53 / ADAPTER/DINSE 43-44 & 46

The CK18 Heavy Duty uses the same torch body as the CK18 and the same power cable as the CK510, located on page 51. Super-Flex part numbers include standard power cable, with Super-Flex argon and water hoses.



Our Turbo-Sharp X tungsten grinder makes tungsten preparation quick, easy, and efficient. No more breathing hazardous dust or particles with this multi-angle and completely enclosed unit.









Look for these exclusive MasterTIG developed TIG technologies throughout this catalog. Each has been developed to maximize efficiencies and performance in TIG applications.



FLEX-LOC™TORCHES CK EXCLUSIVE

Designed to allow ergonomic access to hard-to-reach welds and help prevent carpal tunnel syndrome, these 360-degree variable angle torch heads lock in any position.

CK EXCLUSIVE TRIM-LINE™ TORCHES

Trim-Line[™] torches were designed to reduce the size and weight of standard 3 Series torches allowing for better maneuverability and comfort when TIG welding. They feature a smaller handle size, and machine side fittings, so that you can use the same amperage as your standard torch while retaining the mobility of a smaller torch such as a 9 or 20.



WEDGE COLLET CK EXCLUSIVE

Lasts 10 times longer than standard split collets. Improves arc starts and arc stability. Fits any standard collet body or gas lens, see pages 30-31 and 58.



For high-amperage and high-reflective heat applications, Super Cups minimize cracking, saving time and money. Available to fit all 2 and 3 Series torches, see pages 64-65.





SUPER-FLEX CABLES CK EXCLUSIVE

Innovative design replaces heavy, stiff cables to increase range of motion, reducing fatigue and improving productivity. Available for all gas-cooled and water-cooled torches, see pages 49-55.

MICRO TORCH

The Micro Torch is the smallest and most versatile TIG torch on the market! With three angular heads this torch allows multiple options for narrow applications where precision is needed and space is limited. This torch package comes complete with an AK-MR accessory kit and tungsten stick-out gauge.

MR70 | AIR COOLED 70AMP

	HEAD STYLE	CABLE	CABLE LENGTH	SUPER-FLEX#
	DICID	1 Piece	12.5 ft. (3.8m)	MR712SF
RIGID	SUPER-FLEX	25 ft. (7.6m)	MR725SF	
	PARTS	CONSUMABLE:	S 70 / CABLES	50

MR140 | WATER COOLED 140AMP

HEAD STYLE	CABLE	CABLE LENGTH	SUPER-FLEX#		
RIGID	3 Piece	12.5 ft. (3.8m)	MR1412SF		
	SUPER-FLEX	25 ft. (7.6m)	MR1425SF		
PARTS	CONSUMABLES 70 / CABLES 52				

- 45,° 90° and 180° interchangeable heads
- .040" (1.0mm), 1/16" (1.6mm) and 3/32" (2.4mm) collets
- 2 Clear cups
- 1 Alumina cup
- 3 Pieces of tungsten (3 different diameters)
- Tungsten installs easily with tungsten gauge and wrench



SPECIFICATIONS:



MICRO TORCH ACCESSORIES

Micro Torch Kit (Part # AK-MR) included in torch package



Replacement Parts Accessory Kit on page 70

MR70 & MR140 PARTS

ı	DESCRIPTION	ORDER#	DESCRIPTION	ORDER#	DESCRIPTION	ORDER#
	Head 90°	MR90H	Collet .040" (1.0mm)	MR040C	Cup Alumina	MR4A
	Head 45°	MR45H	Collet 1/16" (1.6mm)	MR116C	Cup Clear	MR4P
	Head 180°	MR180H	Collet 3/32" (2.4mm)	MR332C	Handle Bushing	MRHB

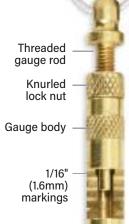
TUNGSTEN | 2% CERIATED

DIAMETER	DIAMETER	REPLACEMENT PART #	ACTUAL SIZE PHOTO	SPECIFICATIONS
.040"	1.0mm	T0409S20GC2	-	LENGTH 0.9" (22.9mm)
1/16"	1.6mm	T1169S20GC2		GRIND 20°
3/32"	2.4mm	T3329S20GC2		QTY. 5/pkg.



TUNGSTEN STICK-OUT

- Loosen knurled lock nut
- Turn threaded gauge rod to adjust gauge depth, markings are in 1/16" (1.6mm) increments
- Lock gauge by turning knurled lock nut firmly against the gauge body



FU30

GAS COOLED

130 amp ACHF or DCSP @ 100%

2 Series Head Accessories



1 2100	~		X LOO				
HEAD STYLE	CABLE	CABLE LENGTH	STANDARD #	SUPER-FLEX#	SPECIFICATIONS		
FL2L FL2L + VALVE	1 Piece	12.5 ft. (3.8m)	FL1312	FL1312SF	7-3/4"		
		25 ft. (7.6m)	FL1325	FL1325SF	(19.6cm)		
		12.5 ft. (3.8m)	FL1312V	FL1312VSF	4-3/4 oz (135gm)		
		25 ft. (7.6m)	FL1325V	FL1325VSF	,		
PARTS CONSUMABLES 66 / TORCH 74 / HANDLE 74 / CABLES 51 / ADAPTER/DINSE 43-44 & 46							

2 Series Accessory Kits available on pages 72 & 73 for these torches.



FU50

GAS COOLED

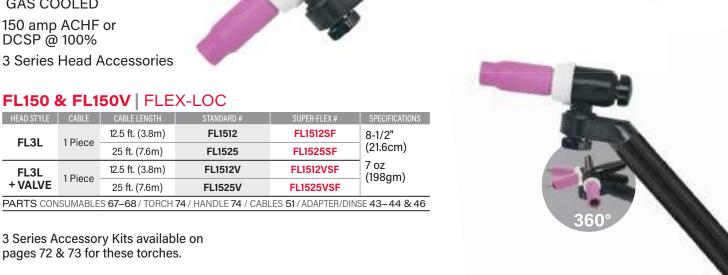
150 amp ACHF or DCSP @ 100%

3 Series Head Accessories

FL150 & FL150V | FLEX-LOC

	HEAD STYLE	CABLE	CABLE LENGTH	STANDARD #	SUPER-FLEX#	SPECIFICATIONS	
FL3L	1 Piece	12.5 ft. (3.8m)	FL1512	FL1512SF	8-1/2"		
FL3L	1 Flece	25 ft. (7.6m)	FL1525	FL1525SF	(21.6cm)		
	FL3L + VALVE	1 Piaca	12.5 ft. (3.8m)	FL1512V	FL1512VSF	7 oz (198gm)	
			25 ft. (7.6m)	FL1525V	FL1525VSF	(130gill)	

3 Series Accessory Kits available on pages 72 & 73 for these torches.







CKCI50

GAS COOLED 150 amp ACHF or DCSP @ 100% 3 Series Head Accessories

CKC150 | CONTRACTOR SPECIAL

		• • •		011 O1 E0# (E	•	
	HEAD STYLE	CABLE	CABLE LENGTH	STANDARD #	SUPER-FLEX#	SPECIFICATIONS
		1 Piece	12.5 ft. (3.8m)	CKC1512H	CKC1512HSF	7-3/4"
	DICID	1 Fiece	25 ft. (7.6m)	CKC1525H	CKC1525HSF	(19.6cm)
	RIGID	2 Piece	12.5 ft. (3.8m)	CKC1512N	CKC1512NSF	4-1/2 oz (127gm)
			25 ft. (7.6m)	CKC1525N	CKC1525NSF	STAINLESS
		1 D:	12.5 ft. (3.8m)	CKC1512VH	CKC1512VHSF	STEEL
	RIGID	1 Piece	25 ft. (7.6m)	CKC1525VH	CKC1525VHSF	HEAD
	+ VALVE	2 Piece	12.5 ft. (3.8m)	CKC1512VN	CKC1512VNSF	
		2 Piece	25 ft. (7.6m)	CKC1525VN	CKC1525VNSF	

PARTS CONSUMABLES 67-68/TORCH 75 / HANDLE 75 / CABLES 51 / ADAPTER/DINSE 43-44 & 46





3 Series Accessory Kits available on pages 72 & 73 for these torches.

TL26

GAS COOLED 200 amp ACHF or DCSP @ 100% 3 Series Head Accessories



TL26 & TL26V | RIGID | TRIM-LINE SERIES

HEAD STYLE	CABLE	CABLE LENGTH	STANDARD #	SUPER-FLEX#	SPECIFICATIONS
	1 Piece	12.5 ft. (3.8m)	TL26-12-R RG	TL26-12-RSF RG	8-1/8"
RIGID	1 Flece	25 ft. (7.6m)	TL26-25-R RG	TL26-25-RSF RG	(20.6cm)
nidib	2 Piece	12.5 ft. (3.8m)	TL26-12-2 RG	TL26-12-2SF RG	5 oz
		25 ft. (7.6m)	TL26-25-2 RG	TL26-25-2SF RG	(141gm)
	1 Piece	12.5 ft. (3.8m)	TL26V-12-R RG	TL26V-12-RSF RG	7/8" x 14RH
RIGID	1 Flece	25 ft. (7.6m)	TL26V-25-R RG	TL26V-25-RSF RG	power cable
+ VALVE	2 Piece	12.5 ft. (3.8m)	TL26V-12-2 RG	TL26V-12-2SF RG	connections
	Z FIECE	25 ft. (7.6m)	TL26V-25-2 RG	TL26V-25-2SF RG	

PARTS CONSUMABLES 67-68 / TORCH 75 / HANDLE 75 / CABLES 50 / ADAPTER/DINSE 43-44 & 46

TL26 & TL26V | FLEX | TRIM-LINE SERIES

HEAD STYLE	CABLE	CABLE LENGTH	STANDARD #	SUPER-FLEX#	SPECIFICATIONS
	1 Piece	12.5 ft. (3.8m)	TL26-12-R FX	TL26-12-RSF FX	8-1/8"
FLEX	Triece	25 ft. (7.6m)	TL26-25-R FX	TL26-25-RSF FX	(20.6cm)
FLEX	2 Piece	12.5 ft. (3.8m)	TL26-12-2 FX	TL26-12-2SF FX	5 oz
	2 Piece	25 ft. (7.6m)	TL26-25-2 FX	TL26-25-2SF FX	(141gm)
	1 Piece	12.5 ft. (3.8m)	TL26V-12-R FX	TL26V-12-RSF FX	7/8" x 14RH
FLEX	1 Flede	25 ft. (7.6m)	TL26V-25-R FX	TL26V-25-RSF FX	power cable
+ VALVE	2 Piece	12.5 ft. (3.8m)	TL26V-12-2 FX	TL26V-12-2SF FX	connections
	Z FIECE	25 ft. (7.6m)	TL26V-25-2 FX	TL26V-25-2SF FX	

PARTS CONSUMABLES 67-68 / TORCH 75 / HANDLE 75 / CABLES 50 / ADAPTER/DINSE 43-44 & 46



3 Series Accessory Kits available on pages 72 & 73 for these torches.



25



FL230


WATER COOLED
230 amp ACHF or DCSP @ 100%
2 Series Head Accessories

FL230 | FLEX-LOC

HEAD STYLE	CABLE	CABLE LENGTH	TRI-FLEX#	SUPER-FLEX#	SPECIFICATIONS
FL2L	3 Piece	12.5 ft. (3.8m)	FL2312	FL2312SF	7-3/4" (19.6cm) 5 oz (141gm)
FLZL	3 Fiece	25 ft. (7.6m)	FL2325	FL2325SF	3 02 (141gill)

PARTS CONSUMABLES 66 / TORCH 74 / HANDLE 74 / CABLES 52 / ADAPTER/DINSE 43-44 & 46

2 Series Accessory Kits available on pages 72 & 73 for these torches.



FL250

WATER COOLED 250 amp ACHF or DCSP @ 100%

3 Series Head Accessories

FL250 | FLEX-LOC

HEAD STYLE	CABLE	CABLE LENGTH	TRI-FLEX#	SUPER-FLEX#	SPECIFICATIONS
FLOI	3 Piece	12.5 ft. (3.8m)	FL2512	FL2512SF	7-3/4" (19.6cm) 5 oz (141gm)
FL3L	3 Fiede	25 ft. (7.6m)	FL2525	FL2525SF	3 02 (I+IgIII)

PARTS CONSUMABLES 67-68 / TORCH 74 / HANDLE 74 / CABLES 52 / ADAPTER/DINSE 43-44 & 46

3 Series Accessory Kits available on pages 72 & 73 for these torches.



CK230

WATER COOLED
300 amp ACHF or DCSP @ 100%
2 Series Head Accessories



CK230 & CK230V | HEAVY DUTY

HEAD STYLE	CABLE	CABLE LENGTH	TRI-FLEX#	SUPER-FLEX#	SPECIFICATIONS
RIGID	3 Piece	12.5 ft. (3.8m)	CK2312	CK2312SF	8-1/4"
nidib	3 Fiece	25 ft. (7.6m)	CK2325	CK2325SF	(20.9cm)
RIGID	2 Diago	12.5 ft. (3.8m)	CK2312V	CK2312VSF	3-3/4 oz (106gm)
+ VALVE	3 Piece	25 ft. (7.6m)	CK2325V	CK2325VSF	(loogili)

PARTS CONSUMABLES 66 / TORCH 75 / HANDLE 75 / CABLES 53 / ADAPTER/DINSE 43-44 & 46

CK230 & CK230V | FLEX | HEAVY DUTY

HEAD STYLE	CABLE	CABLE LENGTH	TRI-FLEX#	SUPER-FLEX#	SPECIFICATIONS
FLEX	3 Piece	12.5 ft. (3.8m)	CK2312 FX	CK2312SF FX	8-1/4"
FLEX	3 Piece	25 ft. (7.6m)	CK2325 FX	CK2325SF FX	(20.9cm)
FLEX	3 Piece	12.5 ft. (3.8m)	CK2312V FX	CK2312VSF FX	3-3/4 oz (106gm)
+ VALVE		25 ft. (7.6m)	CK2325V FX	CK2325VSF FX	(loogili)

PARTS CONSUMABLES 66 / TORCH 75 / HANDLE 75 / CABLES 53 / ADAPTER/DINSE 43-44 & 46



2 Series Accessory Kits available on pages 72 & 73 for these torches. Kits allow you to quickly reconfigure your torch based on project requirements to use different tungsten sizes, or convert to Gas-Saver or Stubby.





WATER COOLED 350 amp ACHF or DCSP @ 100% 3 Series Head Accessories

TÚ8

TL18 & TL18V | RIGID | TRIM-LINE SERIES

HEAD STYLE	CABLE	CABLE LENGTH	STANDARD #	TRI-FLEX#	SUPER-FLEX#	SPECIFICATIONS
RIGID	3 Piece	12.5 ft. (3.8m)	TL18-12	TL312	TL18-12SF	8" (20.3cm)
RIGID	3 Piece	25 ft. (7.6m)	TL18-25	TL325	TL18-25SF	5 oz (141gm)

PARTS CONSUMABLES 67-68 / TORCH 75 / HANDLE 75 / CABLES 53 / ADAPTER/DINSE 43-44 & 46

TL18 & TL18V | FLEX | TRIM-LINE SERIES

HEAD STYLE	CABLE	CABLE LENGTH	STANDARD #	TRI-FLEX#	SUPER-FLEX#	SPECIFICATIONS
FLEV	0 B'	12.5 ft. (3.8m)	TL18-12 FX	TL312 FX	TL18-12SF FX	8" (20.3cm)
FLEX	3 Piece	25 ft. (7.6m)	TL18-25 FX	TL325 FX	TL18-25SF FX	5 oz (141gm)

PARTS CONSUMABLES 67-68 / TORCH 75 / HANDLE 75 / CABLES 53 / ADAPTER/DINSE 43-44 & 46

3 Series Accessory Kits available on pages 72 & 73 for these torches.



WATER COOLED 500 amp ACHF or DCSP @ 100% 3 or 51 Series Head Accessories

CK510 | HEAVY DUTY

0.10.0	1 — ,				
HEAD STYLE	CABLE	CABLE LENGTH	STANDARD #	SUPER-FLEX#	SPECIFICATIONS
RIGID	DICID O Di	12.5 ft. (3.8m)	CK5112	CK5112SF	9-1/4"
nidib	3 Piece	25 ft. (7.6m)	CK5125	CK5125SF	(23.5cm)
RIGID	2 Diago	12.5 ft. (3.8m)	CK5112V	CK5112VSF	6-3/4 oz (191gm)
+ VALVE	3 Piece	25 ft. (7.6m)	CK5125V	CK5125VSF	(13 igill)

PARTS CONSUMABLES 67/69 / TORCH 75 / HANDLE 75 / CABLES 53 / ADAPTER/DINSE 43-44 & 46

Uses .020" ~ 1/4" (0.5mm ~ 6.4mm) Tungsten

CK510 Super-Flex part numbers include standard power cable, with Super-Flex argon and water hoses.





27



USFLI30 USFLI50

GAS COOLED

130/150 amp ACHF or DCSP @ 100%

2 & 3 Series Head Accessories

Flex-Loc FL2L and FL3L heads included, allowing torch to operate at 130 amps or 150 amps as needed.

USFL130/USFL150 | FLEX-LOC™

HEAD STYLE	CABLE	CABLE LENGTH	SUPER-FLEX#	SPECIFICATIONS
FLEX- LOC	SUPER	12.5 ft. (3.8m)	USFL1312SF	WITH FL2L 8-5/8" (21.9cm) 5-1/4 oz (150gm)
FL2L & FL3L	-FLEX	25 ft. (7.6m)	USFL1325SF	WITH FL3L 9-1/8" (23.2cm) 6-1/3 oz (180gm)

KIT INCLUDES:

Textured torch handle

360° HEAD

- Steady-Grip[™] ergonomic handle
- Ball strain relief
- Super-Flex[™] cable
- Leather hose cover
- FL2L and FL3L heads
- ULT-FL accessory kit complete with Gas Saver™ parts

Note: Measured from heatshield to back of handle, does not include cable or consumable/ accessory weight.

USTL210

GAS COOLED

200 amp ACHF or DCSP @ 100% 3 Series Head Accessories

USTL210 | TRIM-LINE

ı	HEAD STYLE	CABLE	CABLE LENGTH	SUPER-FLEX#
Γ	RIGID	SUPER	12.5 ft. (3.8m)	USTL2112SF
	niuiD	-FLEX	25 ft. (7.6m)	USTL2125SF
	EI EV	SUPER	12.5 ft. (3.8m)	USTL2112SF FX
	FLEX	-FLEX	25 ft. (7.6m)	USTL2125SF FX

9-3/8" (23.8cm)
5-1/4 oz (150gm)
Note: Measured from
heatshield to back of handle,
does not include cable or

consumable/accessory weight.

PARTS CONSUMABLES 67-68 / TORCH 75 / CABLES 50 / ADAPTER/DINSE 43-44 $\&\,46$

KIT INCLUDES:

- Textured torch handle
- Steady-Grip ergonomic handle
- Ball strain relief
- Super-Flex cable
- Leather hose cover
- ULT-3 accessory kit complete with Gas Saver parts

UltraTIG Series torch packages include one of the following kits, depending on the torch ordered:









MARKARI ARKARI ARKARI



MADE IN THE U.S.A.

USFL230 USFL250

WATER COOLED

230/250 amp ACHF or DCSP @ 100%

2 or 3 Series Head Accessories

Flex-Loc FL2L and FL3L heads included, allowing torch to operate at 130 amps or 150 amps as needed.

USFL230/USFL250 | FLEX-LOC™

HEAD STYLE	CABLE	CABLE LENGTH	SUPER-FLEX#	SPECIFICATIONS	
FLEX- LOC	SUPER _ -FLEX	12.5 ft. (3.8m)	USFL2312SF	WITH FL2L* 8-5/8" (21.9cm) 4-3/4 oz (135gm) WITH FL3L*	
FL2L & FL3L		25 ft. (7.6m)	USFL2325SF	9-1/8" (23.2cm) 5-2/3 oz (160gm) *Argon/water lines are 18" longer than power cable	
PARTS CO	NSUMAB	LES 64-68 / TOF	RCH 74 / CABLES 52	2 / ADAPTER/DINSE 43-44 & 46	

Note: Measured from heatshield to back of handle, does not include cable or consumable/ accessory weight.

360° HEAD

ROTATION

KIT INCLUDES:

- Textured torch handle
- Steady-Grip* ergonomic handle
- Ball strain relief
- Super-Flex cables
- Leather hose cover
- Gas and water hose guick disconnects
- FL2L and FL3L heads
- ULT-FL accessory kit complete with Gas Saver parts

US230

WATER COOLED 230 amp ACHF or DCSP @ 100% 2 Series Head Accessories

KIT INCLUDES:

- Textured torch handle
- Steady-Grip™ ergonomic handle
- Ball strain relief
- Super-Flex[™] cables
- · Leather hose cover
 - Gas and water hose guick disconnects
 - ULT-2 accessory kit complete with Gas Saver™ parts

US230 | HEAVY DUTY

HEAD STYLE	CABLE	CABLE LENGTH	SUPER-FLEX#	SPECIFICATIONS	
RIGID	SUPER -FLEX	12.5 ft. (3.8m)	US2312SF	9-3/8" (23.8cm) 4-1/4 oz (120gm)	
		25 ft. (7.6m)	US2325SF	Argon/water lines are 18" longer than power cable	
FLEX	SUPER	12.5 ft. (3.8m)	US2312SF FX	Note: Measured from heatshield to back of handle, does not include cable or consumable/	
FLEX	-FLEX	25 ft. (7.6m)	US2325SF FX	accessory weight.	

CONSUMABLES 66 / TORCH 75 / CABLES 53 / ADAPTER/DINSE 43-44 & 46

USTL300

KIT INCLUDES:

- Textured torch handle
- Steady-Grip™ ergonomic handle
- Ball strain relief

mamrami

Super-Flex[™] cables

WATER COOLED 350 amp ACHF or DCSP @ 100% 3 Series Head Accessories

- Leather hose cover
- Gas and water hose quick disconnects
- ULT-3 accessory kit complete with Gas Saver[™] parts

USTL300 | TRIM-LINE™

	HEAD STYLE	CABLE	CABLE LENGTH	SUPER-FLEX#	SPECIFICATIONS
	RIGID	SUPER -FLEX	12.5 ft. (3.8m)	USTL312SF	9-3/8" (23.8cm) 5-1/2 oz (155gm)
			25 ft. (7.6m)	USTL325SF	Argon/water lines are 18" longer than power cable
	FLEX	SUPER -FLEX	12.5 ft. (3.8m)	USTL312SF FX	Note: Measured from heatshield to back of handle, does not include cable or consumable/
į			25 ft. (7.6m)	USTL325SF FX	accessory weight.

CONSUMABLES 66 / TORCH 75 / CABLES 53 / ADAPTER/DINSE 43-44 & 46



WATER COOLED



CONTRACTOR OF THE PARTY AND THE PARTY AND THE

STANDARD & STUBBY GAS SAVER™ KITS

Use these conversion kits and save up to 40% of shield gas consumption plus save money on replacement parts.

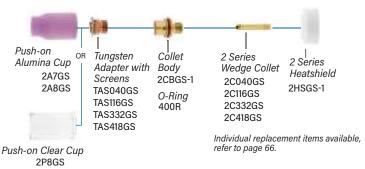
- Provides better gas coverage versus standard collet bodies
- Tungsten stick-out can be up to 6 times the electrode diameter
- Clear or Alumina push on nozzles available
- Improves visibility
- Less expensive replacement parts than standard gas lenses
- Fits most standard silicone rubber insulated torch bodies
- Replaceable screen adapter

2 SERIES | STANDARD | GAS SAVER KITS

TORCHES	TUNGSTEN	CUP TYPE/SIZE	ORDER#
	1/16" (1.6mm)	ALUMINA/Size 5	D2GS116
	3/32" (2.4mm)	ALUMINA/Size 6	D2GS332
CK9, CK20	1/8" (3.2mm)	ALUMINA/Size 7	D2GS418
(2 SERIES)	1/16" (1.6mm)	CLEAR/Size 8	D2GS116-P
, , ,	3/32" (2.4mm)	CLEAR/Size 8	D2GS332-P
	1/8" (3.2mm)	CLEAR/Size 8	D2GS418-P




COMPLETE FRONT-END KIT INCLUDES ITEMS BELOW (ONE EACH):



3 SERIES | STANDARD | GAS SAVER KITS

TORCHES	TUNGSTEN	CUP TYPE/SIZE	ORDER#
	1/16" (1.6mm)	ALUMINA/Size 5	D3GS116
CK17,	3/32" (2.4mm)	ALUMINA/Size 6	D3GS332
CK18, CK26	1/8" (3.2mm)	ALUMINA/Size 7	D3GS418
(3 SERIES)	1/16" (1.6mm)	CLEAR/Size 8	D3GS116-P
(, ,	3/32" (2.4mm)	CLEAR/Size 8	D3GS332-P
	1/8" (3.2mm)	CLEAR/Size 8	D3GS418-P

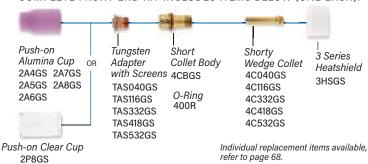
COMPLETE FRONT-END KIT INCLUDES ITEMS BELOW (ONE EACH):



4 SERIES | STUBBY | GAS SAVER KITS

and on Well Miles						
TORCHES	TUNGSTEN	CUP TYPE/SIZE	ORDER#			
	1/16" (1.6mm)	ALUMINA/Size 5	D4GS116			
CK17.	3/32" (2.4mm)	ALUMINA/Size 6	D4GS332			
CK17,	1/8" (3.2mm)	ALUMINA/Size 7	D4GS418			
CK26	1/16" (1.6mm)	CLEAR/Size 8	D4GS116-P			
(3 SERIES)	3/32" (2.4mm)	CLEAR/Size 8	D4GS332-P			
	1/8" (3.2mm)	CLEAR/Size 8	D4GS418-P			

COMPLETE FRONT-END KIT INCLUDES ITEMS BELOW (ONE EACH):



LARGE DIAMETER GAS SAVER™KITS

Alloys such as Titanium that require extra shield gas coverage are now being used for aerospace and motorsport components. Standard and large diameter gas lenses are not adequate to insure a larger surface area of shield gas coverage. CK Worldwide's Large Diameter Gas Saver™ is ideal for titanium tubing. High-temperature clear glass gas cups insure full visibility of the weld puddle and directs a uniform gas flow pattern over a very large surface area.

Aerospace and motorsport components present odd angles that need to be welded. Standard tungsten stick-out beyond the gas cup does not allow the torch to be put in the proper position to weld those angles. The Large Diameter Gas Saver™ allows the tungsten to extend up to 1-1/2" (3.81cm) beyond the edge of the gas cup giving the welder the ability to access the weld without getting the torch into the angle.

- Improved visibility allows odd-angle welding
- Tungsten stick-out can extend up to 1-1/2" (3.81cm) beyond the edge of the gas cup
- Clear or Alumina push on nozzles available
- Less expensive replacement parts than standard gas lenses
- Fits most standard silicone rubber insulated torch bodies
- Replaceable screen adapter

2 SERIES | LRG. DIAMETER | GAS SAVER KITS

TORCHES	TUNGSTEN	CUP TYPE/SIZE	ORDER#
	1/16" (1.6mm)	ALUMINA/Size 18	D2GS116LD-A
	3/32" (2.4mm)	ALUMINA/Size 18	D2GS332LD-A
CK9, CK20	1/8" (3.2mm)	ALUMINA/Size 18	D2GS418LD-A
(2 SERIES)	1/16" (1.6mm)	CLEAR/Size 18	D2GS116LD
. ,	3/32" (2.4mm)	CLEAR/Size 18	D2GS332LD
	1/8" (3.2mm)	CLEAR/Size 18	D2GS418LD

COMPLETE FRONT-END KIT INCLUDES ITEMS BELOW (ONE EACH):

GREAT FOR TITANIUM!



3 SERIES | LRG. DIAMETER | GAS SAVER KITS

- · · · · · ·			
TORCHES	TUNGSTEN	CUP TYPE/SIZE	ORDER#
	1/16" (1.6mm)	ALUMINA/Size 18	D4GS116LD-A
CK17.	3/32" (2.4mm)	ALUMINA/Size 18	D4GS332LD-A
CK17, CK18,	1/8" (3.2mm)	ALUMINA/Size 18	D4GS418LD-A
CK26	1/16" (1.6mm)	CLEAR/Size 18	D4GS116LD
(3 SERIES)	3/32" (2.4mm)	CLEAR/Size 18	D4GS332LD
	1/8" (3.2mm)	CLEAR/Size 18	D4GS418LD

COMPLETE FRONT-END KIT INCLUDES ITEMS BELOW (ONE EACH):





COLD WIRE FEEDER

Automate the addition of filler metal with the touch of a button using the WF-5 Cold Wire Feeder. This machine works independently to provide continuous filler metal for your TIG welding needs.

- Increases productivity
- Automates adding of filler metal
- All parameters can be duplicated for consistency
- Dual groove drive roll accepts multiple wire sizes
- Accepts standard wire spool sizes
- Eliminates filler rod stub loss
- Machine cover keeps filler metal clean and uncontaminated
- Makes fully-automated, or one-handed, TIG welding possible


Note: For complete installation of a Cold Wire Feed system you need both the Cold Wire Feeder and a Wire Feed Application method, such as those listed below, in conjunction with your welding machine. The Cold Wire Feeder works independently and needs its own power source.

WF5 COLD WIRE FEED UNIT | CK EXCLUSIVE

APPLICATION	DRIVE ROLL	WIRE SIZE	ORDER#
HAND	30-45DR	.030"045" (.8mm-1.1mm)	WF5-035
HELD/ MACHINE	30-45DR	.030" – .045" (.8mm–1.1mm)	WF5-045
MOUNTED	45-564DR	045" – 1/16" (1.1mm–1.6mm)	WF5-116



WF-5 FRONT PANEL CONTROLS



WIRE FEED APPLICATIONS







HANDHELD PENDANT



MACHINE MOUNTED

WF-5 SPECIFICATIONS

Voltage115V AC (220V AC 50 hz. – Special Order)
Phase Single Phase
Frequency50/60 Hz.
Height15" (38.1cm)
Width10" (25.4cm)
Length21" (53.3cm)
Weight54 lbs. (24.5kg)
Filler Wire Spool Size12" (30.5cm)
Filler Wire Sizes023" (.5mm), .030" (.8mm),
.035" (.9mm), .045" (1.1mm), 1/16" (1.6mm)
Wire Feed Speed Range 0 - 700 in/min (0 - 1,775cm/min)
Feed Time (pulsed mode) continuously variable
$\label{thm:continuously variable} Dwell\ Time\ (pulsed\ mode) \\ \underline{\ \ \ } \\ \underline{\ \ \ } \\ \mathbf{continuously}\ \mathbf{variable}$
Delay Start Timecontinuously variable
Wire Retract Timecontinuously variable



HANDHELD PENDANT

CWH PENDANT |

HEAD STYLE	LENGTH	WIRE SIZE / TYPE	ORDER#	CDECIFICATIONS
HEAD STYLE				SPECIFICATIONS
	8 ft. (2.4m)	.030" (.8mm) / Soft	CWH-030S	Pendant unit
	10 ft. (3.0m)	.030" (.8mm) / Hard	CWH-030H	Used in conjuction with
ELECTRIC	8 ft. (2.4m)	.035" (.9mm) / Soft	CWH-035S	TIG torch
SWITCH W/ STRAIGHT	10 ft. (3.0m)	.035" (.9mm) / Hard	CWH-035H	Standard feed cable length:
WIRE	8 ft. (2.4m)	.045" (1.1mm) / Soft	CWH-045S	10' hard wire (3m)
GUIDE	10 ft. (3.0m)	.045" (1.1mm) / Hard	CWH-045H	8' soft wire (2.4m)
	8 ft. (2.4m)	1/16" (1.6mm) / Soft	CWH-116S	
	10 ft. (3.0m)	1/16" (1.6mm) / Hard	CWH-116H	



CWH1812 COLD WIRE | WATER COOLED | 180AMP

STYLE	WIRE SIZE / TYPE	TRI-FLEX#	SUPER-FLEX#	SPECIFICATIONS
	.030" (.8mm) / Soft	CWH1812-030S	CWH1812SF-030S	180 amp ACHF or
RIGID W/OUT	.030" (.8mm) / Hard	CWH1812-030H	CWH1812SF-030H	DCSP @ 100%
VALVE	.035" (.9mm) / Soft	CWH1812-035S	CWH1812SF-035S	8-1/8" (20.6cm)
12.5 ft.	.035" (.9mm) / Hard	CWH1812-035H	CWH1812SF-035H	3-1/2 oz. (99gm)
(3.8m)	.045" (1.1mm) / Soft	CWH1812-045S	CWH1812SF-045S	8 Series Head
Tri-Flex or	.045" (1.1mm) / Hard	CWH1812-045H	CWH1812SF-045H	Accessories
Super-Flex Cables	1/16" (1.6mm) / Soft	CWH1812-116S	CWH1812SF-116S	
	1/16" (1.6mm) / Hard	CWH1812-116H	CWH1812SF-116H	

CWH2312 COLD WIRE | WATER COOLED | 300AMP

STYLE	WIRE SIZE / TYPE	TRI-FLEX #	SUPER-FLEX#	SPECIFICATIONS
	.030" (.8mm) / Soft	CWH2312-030S	CWH2312SF-030S	300 amp ACHF or
RIGID	.030" (.8mm) / Hard	CWH2312-030H	CWH2312SF-030H	DCSP @ 100%
W/OUT VALVE	.035" (.9mm) / Soft	CWH2312-035S	CWH2312SF-035S	8-1/4" (20.9cm)
40 = 6	.035" (.9mm) / Hard	035" (.9mm) / Hard CWH2312-035H		3-3/4 oz. (106gm)
12.5 ft. (3.8m)	.045" (1.1mm) / Soft	CWH2312-045S	CWH2312SF-045S	2 Series Head
Tri-Flex or	.045" (1.1mm) / Hard	CWH2312-045H	CWH2312SF-045H	Accessories
Super-Flex Cables	1/16" (1.6mm) / Soft	CWH2312-116S	CWH2312SF-116S	
	1/16" (1.6mm) / Hard	CWH2312-116H	CWH2312SF-116H	

CWHTL312 COLD WIRE | WATER COOLED | 350AMP

STYLE	WIRE SIZE / TYPE	TRI-FLEX#	SUPER-FLEX#	SPECIFICATIONS
	.030" (.8mm) / Soft	CWHTL312-030S	CWHTL312SF-030S	350 amp ACHF
RIGID W/OUT	.030" (.8mm) / Hard	CWHTL312-030H	CWHTL312SF-030H	or
VALVE	.035" (.9mm) / Soft	CWHTL312-035S	CWHTL312SF-035S	DCSP @ 100%
12.5 ft. (3.8m) Tri-Flex or	.035" (.9mm) / Hard	CWHTL312-035H	CWHTL312SF-035H	8" (20.3cm)
	.045" (1.1mm) / Soft	CWHTL312-045S	CWHTL312SF-045S	5 oz. (141gm)
	.045" (1.1mm) / Hard	CWHTL312-045H	CWHTL312SF-045H	3 Series Head
Super-Flex Cables	1/16" (1.6mm) / Soft	CWHTL312-116S	CWHTL312SF-116S	Accessories
	1/16" (1.6mm) / Hard	CWHTL312-116H	CWHTL312SF-116H	

CWH3512 COLD WIRE | WATER COOLED | 400AMP

WATER COOLED TOOMIN						
STYLE	WIRE SIZE / TYPE	3-PIECE VINYL#	SUPER-FLEX#	SPECIFICATIONS		
RIGID	.030" (.8mm) / Soft	CWH3512-030S	CWH3512SF-030S	400 amp ACHF or		
W/OUT	.030" (.8mm) / Hard	CWH3512-030H	CWH3512SF-030H	DCSP @ 100%		
VALVE	.035" (.9mm) / Soft	CWH3512-035S	CWH3512SF-035S	9-1/2" (24.1cm)		
12.5 ft.	.035" (.9mm) / Hard	CWH3512-035H	CWH3512SF-035H	6-1/2 oz. (184gm)		
(3.8m) 3-Piece	.045" (1.1mm) / Soft	CWH3512-045S	CWH3512SF-045S	3 Series Head		
3-Piece Vinyl or	.045" (1.1mm) / Hard	CWH3512-045H	CWH3512SF-045H	Accessories		
Super-Flex Cables	1/16" (1.6mm) / Soft	CWH3512-116S	CWH3512SF-116S			
Cables	1/16" (1.6mm) / Hard	CWH3512-116H	CWH3512SF-116H			



COLD WIRE TORCHES MACHINE MOUNTED

When these torches are used in conjunction with the WF-5 wire feeder, complete automatic feeding of the filler wire is possible.

Please specify size: .030" (.8mm), .035" (.9mm), .045" (1.1mm), 1/16" (1.6mm)

And type: (HARD - steel or SOFT - aluminum) when ordering.

A separate remote switch (CWMES) is required for complete installation. Standard feed cable length: 8 ft. (2.4m) for soft wire, and 10 ft. (3m) for hard wire.

CWM2312 MACHINE COLD WIRE TORCH

WATER COOLED 300 AMP

HEAD STYLE	CABLE	WIRE SIZE / TYPE	TRI-FLEX #	SPECIFICATION
		.030" (.8mm) / Soft	CWM2312-030S	300 amp ACHF
	12-1/2 ft.	.030" (.8mm) / Hard	CWM2312-030H	DCSP @ 100%
FRONT LOAD Spec ca avail	(3.8m) Tri-Flex	.035" (.9mm) / Soft	CWM2312-035S	18" (45.7cm)
	Special length cables are available upon request.	.035" (.9mm) / Hard	CWM2312-035H	6 oz. (170gm)
		.045" (1.1mm) / Soft	CWM2312-045S	1-3/8" (35mm)
		.045" (1.1mm) / Hard	CWM2312-045H	O.D. Barrel
		1/16" (1.6mm) / Soft	CWM2312-116S	2 Series Head
		1/16" (1.6mm) / Hard	CWM2312-116H	Accessories



CWM3512 MACHINE COLD WIRE TORCH

WATER COOLED 1350 AMP

*** *** = * *	000===	10007		
HEAD STYLE	CABLE	WIRE SIZE / TYPE	ORDER#	SPECIFICATIONS
	12-1/2 ft.	.030" (.8mm) / Soft	CWM3512-030S	350 amp ACHF or
	(3.8m)	.030" (.8mm) / Hard	CWM3512-030H	DCSP @ 100%
BARREL FRONT LOAD	Separate Cables Special length cables are available upon request.	.035" (.9mm) / Soft	CWM3512-035S	18" (45.7cm)
		.035" (.9mm) / Hard	CWM3512-035H	6 oz. (170gm)
		.045" (1.1mm) / Soft	CWM3512-045S	1-3/8" (35mm)
		.045" (1.1mm) / Hard	CWM3512-045H	O.D. Barrel
		1/16" (1.6mm) / Soft	CWM3512-116S	3 Series Head
		1/16" (1.6mm) / Hard	CWM3512-116H	Accessories



CWM412 MACHINE COLD WIRE TORCH

WATER COOLED | 400 AMP

	000	1007		
HEAD STYLE	CABLE	WIRE SIZE / TYPE	ORDER#	SPECIFICATIONS
	12-1/2 ft.	.030" (.8mm) / Soft	CWMT412-030S	400 amp ACHF or
SCREW Separate MOUNTED Cables FRONT AND BACK LOAD Special length cables are available upon		.030" (.8mm) / Hard	CWMT412-030H	DCSP @ 100%
	.035" (.9mm) / Soft CWMT412-035S		4-1/16" (10.3cm)	
	Cables	.035" (.9mm) / Hard	CWMT412-035H	6-1/4 oz. (177gm)
	Special length	.045" (1.1mm) / Soft	CWMT412-045S	Machine Series
	cables are	.045" (1.1mm) / Hard	CWMT412-045H	Head Accessories
	available upon	1/16" (1.6mm) / Soft	CWMT412-116S	(see page 75)
	request.	1/16" (1.6mm) / Hard	CWMT412-116H	



CWMT512 MACHINE COLD WIRE TORCH

WATER COOLED | 500 AMP

		10007		
HEAD STYLE	CABLE	WIRE SIZE / TYPE	ORDER#	
	12-1/2 ft. (3.8m) Separate Cables	.030" (.8mm) / Soft	CWMT512-7-030S	5
7" (17.8cm)		.030" (.8mm) / Hard	CWMT512-7-030H	
or		.035" (.9mm) / Soft	CWMT512-7-035S	7
18"		.035" (.9mm) / Hard	CWMT512-7-035H	1
(45.7cm) Barrel*	Special length	.045" (1.1mm) / Soft	CWMT512-7-045S	N
BACK	cables are available upon request.	.045" (1.1mm) / Hard	CWMT512-7-045H	
LOAD ONLY		1/16" (1.6mm) / Soft	CWMT512-7-116S	(:
		1/16" (1.6mm) / Hard	CWMT512-7-116H	

500 amp ACHF or DCSP @ 100% 7" (17.8cm) 12 oz. (340gm) Machine Series Head Accessories (see page 75)



^{*}Contact CK Worldwide for 18 inch (45.7cm) barrel part numbers.

COLD WIRE CONDUITS AND WIRE GUIDES

The chart below can be used for finding part numbers based on the torch and size/type of wire that is being used. Our standard lengths for the Wire Conduit is 8 ft. (2.4m) for SOFT wire, and 10 ft. (3m) for HARD wire to help prevent feeding problems.



RECOMMENDED COLD WIRE CONDUIT AND WIRE GUIDES

				PART NUMBE	:R	
				WIRE GUIDE		
		WIRE		(Tube and		
TIG TORCH	WIRE SIZE	TYPE	WIRE CONDUIT	Tip)	TUBE	TIP
Body	.023" (.5 mm) – .030" (.8 mm)	Hard	CW-FC	CWG030B	CWGB	CWT030
Mounted	.023" (.5 mm) – .030" (.8 mm)	Soft	NOT RECOMMENDED	N/A	N/A	N/A
CWH180	.035" (.9 mm)	Hard	CW-FC	CWG035B	CWGB	CWT035
CWH230	.035" (.9 mm)	Soft	CW-FCN	CWG035B	CWGB	CWT035
CWM230	.045" (1.1 mm)	Hard	CW-FC	CWG045B	CWGB	CWT045
CWWZ30	3/64" (1.2 mm)	Soft	CW-FCN116	CWG116B	NONE	NONE
	.023" (.5 mm) – .030" (.8 mm)	Hard	CW-FC	CWG030H	CWGH	CWT030
Front	.023" (.5 mm) – .030" (.8 mm)	Soft	NOT RECOMMENDED	N/A	N/A	N/A
Mounted	.025 (.5 mm) = .030 (.8 mm)	Hard	CW-FC	CWG035H	CWGH	CWT035
CWHTL300	.035 (.9 mm)	Soft	CW-FCN	CWG035H	CWGH	CWT035
CWH350	.045" (1.1 mm)	Hard	CW-FC	CWG045H	CWGH	CWT045
CWM350	3/64" (1.2 mm)	Soft	CW-FCN116	CWG116H	NONE	NONE
CWMT400	1/16" (1.6 mm)	Hard	CW-FC116	CWG116H	NONE	NONE
CWMT500	1/16" (1.6 mm)	Soft	CW-FCN116	CWG116H	NONE	NONE
	000 (5 , , , , ,)	I I a wal	014/50	01410000110	OWOLIO	OWTOO
	.023" (.5 mm) – .030" (.8 mm)	Hard	CW-FC	CWG030HS	CWGHS	CWT030
	.023" (.5 mm) – .030" (.8 mm) .035" (.9 mm)	Soft Hard	CW-FCN CW-FC	CWG030HS CWG035HS	CWGHS	CWT030 CWT035
	.035" (.9 mm)	Soft	CW-FCN	CWG035HS	CWGHS	CWT035
CWH	.045" (1.1 mm)	Hard	CW-FCN CW-FC	CWG035H3	CWGHS	CWT035
	3/64" (1.2 mm)	Soft	CW-FCN116	CWG116HS	NONE	NONE
	1/16" (1.6 mm)	Hard	CW-FC116	CWG116HS	NONE	NONE
	1/16" (1.6 mm)	Soft	CW-FCN116	CWG116HS	NONE	NONE
		•			•	-

COLD WIRE EXTENSION BRACKET

- Used for multiple different angles
- Works well with both soft and hard wire types
- Increases the feedability of the wire






PHONE: (253) 854.5820 | FAX: (253) 939.1746

MACHINE ROBOTIC TORCHES

Largest Line of Machine Robotic Torches

- All torches are back-loaded, no need to remove cup to make adjustments
- Adjust tungsten up to 3/4" (19mm) without removing tungsten from torch (MT100, MT400)
- Uses standard 10N Series cup and collet body, 10N "stubby" collet
- High temperature phenolic resin insulation



MT100 | GAS COOLED | COMPACT | 100 AMP

						and the second s
HEAD STYLE	CABLE	CABLE LENGTH	STANDARD#	SUPER-FLEX#	SPECIFICATIONS	-
FACE PLATE	1 Piece	12.5 ft. (3.8m)	MT112	MT112SF	4-1/16" (10.3cm) 5-3/4 oz (163gm)	-
MOUNTED	1 Piece	25 ft. (7.6m)	MT125	MT125SF	Machine Series Head Accessories (4 Series Collet)	100 Amps

PARTS MT CONSUMABLES 70 / TORCH 75 / CABLES 55 / ADAPTER/DINSE 43-44 & 46

MT400 | WATER COOLED | COMPACT | 400 AMP

					1	(ACC)	
HEAD STYLE	CABLE	CABLE LENGTH	STANDARD #	SUPER-FLEX#	SPECIFICATIONS	新	
FACE PLATE	3 Piece	12.5 ft. (3.8m)	MT412-1	MT412SF-1	4-1/16" (10.3cm) 6-1/4 oz (177gm) Machine Series Head		
MOUNTED	3 Piece	25 ft. (7.6m)	MT425-1	MT425SF-1	Accessories (4 Series	400 Amps	
PARTS MT	PARTS MT CONSUMABLES 70 / TORCH 75 / CABLES 55 / ADAPTER/DINSE 43-44 & 46						

*90 Degree power cable elbow available - 90EMT300



Mounting screws

BARREL MACHINE TORCHES

FRONT OR BACK LOADING SERIES

The MT500 Series torch body is available in lengths of 7" (17.8cm) or 18" (45.7cm) with a 1-3/8" (35mm) O.D. The unique adjusting cap design of the MT torches provides 1/2" (12.7mm) tungsten adjustment while welding, and for ease of setup. A factory-installed 24 or 32 pitch rack is available on 18" (45.7cm) version only.

MT500-7 | WATER COOLED | 500 AMP

HEAD STYLE	CABLE	CABLE LENGTH	STANDARD#	SUPER-FLEX#	SPECIFICATIONS
BARREL	3 Piece	12.5 ft. (3.8m)	MT512-7-1	MT512SF-7-1	7" (17.8cm) 12 oz (340gm) 1-3/8" (35mm) O.D. Barrel
STYLE	3 Piece	25 ft. (7.6m)	MT525-7-1	MT525SF-7-1	Machine Series Head Accessories (4 Series Collet)



PARTS MT CONSUMABLES 70 / TORCH 75 / CABLES 55 / ADAPTER/DINSE 43-44 & 46

MT500-18 | WATER COOLED | 500 AMP **500 Amps** HEAD STYLE | CABLE | CABLE LENGTH | 18" (45.7cm) 12.5 ft. 3 Piece MT512-18-1 MT512SF-18-1 (3.8m) 16 oz (454gm) **BARREL** HR-24 or HR-32 pitch rack 1-3/8" (35mm) O.D. Barrel available on request. STYLE Machine Series Head 25 ft. 3 Piece MT525-18-1 MT525SF-18-1 Accessories (4 Series (7.6m) Collet) PARTS MT CONSUMABLES 70 / TORCH 75 / CABLES 55 / ADAPTER/DINSE 43-44 & 46

BARREL MACHINE TORCHES

FRONT LOADING ONLY

The CKM230 and CKM350 torches come with a 1-3/8" (35mm) O.D. x 12" (30.5cm) high temperature phenolic resin handle as standard.

CKM230 | WATER COOLED | 300 AMP

HEAD STYLE	CABLE	CABLE LENGTH	STANDARD#	SUPER-FLEX#	SPECIFICATIONS
BARREL	3 Piece	12.5 ft. (3.8m)	CKM2312	CKM2312SF	14" (35.6cm) 6 oz (170gm)
STYLE	3 Piece	25 ft. (7.6m)	CKM2325	CKM2325SF	1-3/8" (35mm) O.D. Barrel 2 Series Head Accessories
DADTE CONCUMANTES CO. / TOPOLL 75 / CARLES 55 / ADAPTED/DINES 42 44 9 46					



PARTS CONSUMABLES 66 / TORCH 75 / CABLES 55 / ADAPTER/DINSE 43-44 & 46

HR-24 or HR-32 pitch rack available on request.

CKM350 | WATER COOLED | 400 AMP

HEAD STYLE	CABLE	CABLE LENGTH	STANDARD#	SUPER-FLEX#	SPECIFICATIONS			
BARREL	3 Piece	12.5 ft. (3.8m)	CKM3512	CKM3512SF	15" (38.1cm) 6-1/4 oz (177gm)			
STYLE	3 Piece	25 ft. (7.6m)	CKM3525	CKM3525SF	1-3/8" (35mm) O.D. Bar 3 Series Head Accesso	rrel ories HR		
PARTS CONSUMABLES 67–68 / TORCH 75 / CABLES 55 / ADAPTER/DINSE 43–44 & 46								



R-24 or HR-32 pitch rack available on request.

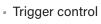
PHONE: (253) 854.5820 | FAX: (253) 939.1746

STEADY-GRIP* REMOTE AMPERAGE CONTROL

CK Exclusive

With a removable or adjustable pistol-grip style handle the Steady-Grip gives the operator smooth, accurate, and ergonomic control over the TIG welding process. This full amperage control can be fitted to almost any machine and provides machine contactor ON/OFF and gas solenoid activation.

- ON/OFF
- Gas solenoid activation Ergonomic grip





TRIGGER AMPERAGE CONTROL SELECTOR CHART

MACHUNIE				HOOK AND LOOP STRAPS*
MACHINE MAKE		PLUG		
POTENTIOMETER RATING	CONTROL TYPE	CONFIG & PIN COUNT	CONTROL CABLE LENGTH	ONE SIZE FITS ALL
CK WORLDWIDE			14 ft. (4.2 m)	SGACV-10-1-MT5
MT200-AC/DC	Steady-Grip	5 Pin Plug	26.5 ft. (8.0 m)	SGACV-10-2-MT5
10K Ohm		1.09	53 ft. (16.2 m)	SGACV-10-3-MT5
		5 Di-	14 ft. (4.2 m)	SGACV-10-1-L5
LINCOLN		5 Pin Plug	26.5 ft. (8.0 m)	SGACV-10-2-L5
ELECTRIC	Steady-Grip	riug	53 ft. (16.2 m)	SGACV-10-3-L5
10K Ohm	Steady-Grip	6 Pin	14 ft. (4.2 m)	SGACV-10-1-L6
IUN OIIII		Plug	26.5 ft. (8.0 m)	SGACV-10-2-L6
		riug	53 ft. (16.2 m)	SGACV-10-3-L6
			14 ft. (4.2 m)	SGACV-1-1-M14
MULED		14 Pin	26.5 ft. (8.0 m)	SGACV-1-2-M14
MILLER	04	Plug	53 ft. (16.2 m)	SGACV-1-3-M14
ELECTRIC	Steady-Grip	5 D'	14 ft. (4.2 m)	SGACV-1-1-M5
1K Ohm		5 Pin Plug	26.5 ft. (8.0 m)	SGACV-1-2-M5
		i iug	53 ft. (16.2 m)	SGACV-1-3-M5

CONTACT FACTORY FOR OTHER TIG MACHINES

^{*}Hook and loop style is the only available style for Steady-Grip™



ROTARY AMPERAGE CONTROL

Remote amperage controls provide welding power source contactor on-off, activate gas and/or water solenoids, and provide full range current output control. Handle styles include hook and loop straps where one size fits all handle diameters and retrofits easily on all makes of torches or built into the handle as original equipment. A built in strain-relief prevents the control cord from being pulled out or damaged.

- Replace foot pedal amperage controls with fingertip operated amperage controls
- Hook and loop strap allows amperage control to quickly mount on any TIG torch or Stick electrode holder
- Amperage controls available as a complete handle assembly
- Fits most popular TIG machines
- Custom lengths available up to 200 ft. (61m)



ROTARY AMPERAGE CONTROL SELECTOR CHART

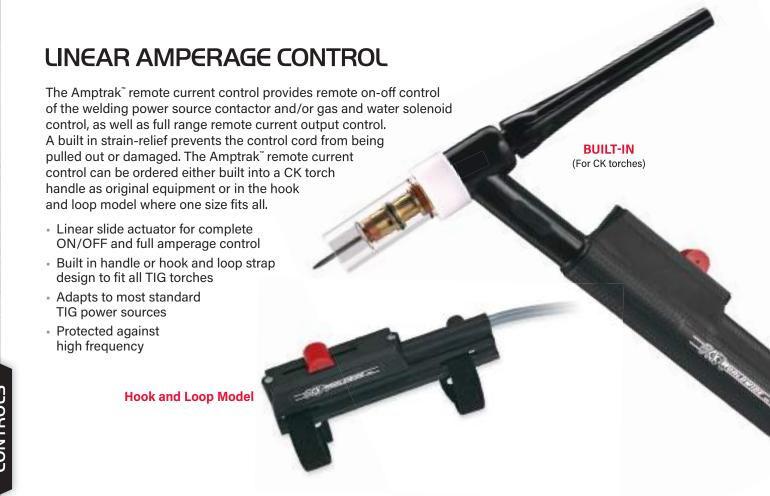
			HOOK AND LOOP STRAPS*	BUILT-IN HANDLE F	FOR CK TORCHES
	PLUG			SMALL	MEDIUM
MACHINE MAKE POTENTIOMETER RATING	CONFIG & PIN COUNT	CONTROL CABLE LENGTH	ONE SIZE FITS ALL	CK9, CK17, CK20, CK24, CK24W, CK80, CK90, CK100, CK130, CK150, CKC150*, CK200, CKT200, FLEX-LOC*	CK230, CKA10, CKA20, TL18, TL26, TL210, TL300
CK WORLDWIDE	_	14 ft. (4.2 m)	RACCV-10-1-MT5	RAC2S-10-1-MT5	RAC2M-10-1-MT5
MT200-AC/DC	5 Pin Plug	26.5 ft. (8.0 m)	RACCV-10-2-MT5	RAC2S-10-2-MT5	RAC2M-10-2-MT5
10K Ohm	9	53 ft. (16.2 m)	RACCV-10-3-MT5	RAC2S-10-3-MT5	RAC2M-10-3-MT5
		14 ft. (4.2 m)	RACCV-1-1-M14	RAC2S-1-1-M14	RAC2M-1-1-M14
	14 Pin	26.5 ft. (8.0 m)	RACCV-1-2-M14	RAC2S-1-2-M14	RAC2M-1-2-M14
	Plug	53 ft. (16.2 m)	RACCV-1-3-M14	RAC2S-1-3-M14	RAC2M-1-3-M14
MILLER		14 ft. (4.2 m)	RACCV-1-1-M5	RAC2S-1-1-M5	RAC2M-1-1-M5
ELECTRIC	5 Pin Plug	26.5 ft. (8.0 m)	RACCV-1-2-M5	RAC2S-1-2-M5	RAC2M-1-2-M5
1K Ohm	Flug	53 ft. (16.2 m)	RACCV-1-3-M5	RAC2S-1-3-M5	RAC2M-1-3-M5
	0 D:	14 ft. (4.2 m)	RACCV-1-1-M6	RAC2S-1-1-M6	RAC2M-1-1-M6
	6 Pin Plug	26.5 ft. (8.0 m)	RACCV-1-2-M6	RAC2S-1-2-M6	RAC2M-1-2-M6
	Flug	53 ft. (16.2 m)	RACCV-1-3-M6	RAC2S-1-3-M6	RAC2M-1-3-M6
		14 ft. (4.2 m)	RACCV-5-1-TD14	RAC2S-5-1-TD14	RAC2M-5-1-TD14
	14 Pin Plug	26.5 ft. (8.0 m)	RACCV-5-2-TD14	RAC2S-5-2-TD14	RAC2M-5-2-TD14
TWEO0**	Plug	53 ft. (16.2 m)	RACCV-5-3-TD14	RAC2S-5-3-TD14	RAC2M-5-3-TD14
TWECO**	0 D'	14 ft. (4.2 m)	RACCV-5-1-TD8	RAC2S-5-1-TD8	RAC2M-5-1-TD8
5K Ohm	8 Pin Plua	26.5 ft. (8.0 m)	RACCV-5-2-TD8	RAC2S-5-2-TD8	RAC2M-5-2-TD8
	riug	53 ft. (16.2 m)	RACCV-5-3-TD8	RAC2S-5-3-TD8	RAC2M-5-3-TD8
		14 ft. (4.2 m)	RACCV-10-1-L14	RAC2S-10-1-L14	RAC2M-10-1-L14
	14 Pin Plug	26.5 ft. (8.0 m)	RACCV-10-2-L14	RAC2S-10-2-L14	RAC2M-10-2-L14
	Flug	53 ft. (16.2 m)	RACCV-10-3-L14	RAC2S-10-3-L14	RAC2M-10-3-L14
LINCOLN	- D:	14 ft. (4.2 m)	RACCV-10-1-L5	RAC2S-10-1-L5	RAC2M-10-1-L5
ELECTRIC	5 Pin Plug	26.5 ft. (8.0 m)	RACCV-10-2-L5	RAC2S-10-2-L5	RAC2M-10-2-L5
10K Ohm	Flug	53 ft. (16.2 m)	RACCV-10-3-L5	RAC2S-10-3-L5	RAC2M-10-3-L5
	0 D:	14 ft. (4.2 m)	RACCV-10-1-L6	RAC2S-10-1-L6	RAC2M-10-1-L6
	6 Pin Plug	26.5 ft. (8.0 m)	RACCV-10-2-L6	RAC2S-10-2-L6	RAC2M-10-2-L6
	Flug	53 ft. (16.2 m)	RACCV-10-3-L6	RAC2S-10-3-L6	RAC2M-10-3-L6

CONTACT FACTORY FOR OTHER TIG MACHINES

*Only Hook and Loop Style will fit Valved CKC150s and Valved Flex-Locs

**Tweco 186 AC/DC not available

PHONE: (253) 854.5820 | FAX: (253) 939.1746



LINEAR AMPERAGE CONTROL SELECTOR CHART

			HOOK & LOOP STRAPS*	BUILT-IN HANDLE FOR CK TORCHES		
	PLUG			SMALL	MEDIUM	LARGE
MACHINE MAKE POTENTIOMETER RATING	CONFIG & PIN COUNT	CONTROL CABLE LENGTH	ONE SIZE FITS ALL	CK9, CK17, CK20, CK24, CK24W, CK80, CK90, CK100, CK130, CK150, CKC150*, CK200, CKT200, FLEX-LOC*	CK230, CKA10, CKA20, TL18, TL26, TL210, TL300	CK18, CK26, CK210, CK300, CK350, CK510
CK WORLDWIDE		14 ft. (4.2 m)	AMTCV-10-1-MT5	AMT2S-10-1-MT5	AMT2M-10-1-MT5	AMT2L-10-1-MT5
MT200-AC/DC	5 Pin Plug	26.5 ft. (8.0 m)	AMTCV-10-2-MT5	AMT2S-10-2-MT5	AMT2M-10-2-MT5	AMT2L-10-2-MT5
10K Ohm	riug	53 ft. (16.2 m)	AMTCV-10-3-MT5	AMT2S-10-3-MT5	AMT2M-10-3-MT5	AMT2L-10-3-MT5
	14 D'	14 ft. (4.2 m)	AMTCV-1-1-M14	AMT2S-1-1-M14	AMT2M-1-1-M14	AMT2L-1-1-M14
	14 Pin Plug	26.5 ft. (8.0 m)	AMTCV-1-2-M14	AMT2S-1-2-M14	AMT2M-1-2-M14	AMT2L-1-2-M14
	riug	53 ft. (16.2 m)	AMTCV-1-3-M14	AMT2S-1-3-M14	AMT2M-1-3-M14	AMT2L-1-3-M14
MILLER	E D:	14 ft. (4.2 m)	AMTCV-1-1-M5	AMT2S-1-1-M5	AMT2M-1-1-M5	AMT2L-1-1-M5
ELECTRIC	5 Pin Plug	26.5 ft. (8.0 m)	AMTCV-1-2-M5	AMT2S-1-2-M5	AMT2M-1-2-M5	AMT2L-1-2-M5
1K Ohm	riug	53 ft. (16.2 m)	AMTCV-1-3-M5	AMT2S-1-3-M5	AMT2M-1-3-M5	AMT2L-1-3-M5
	6 Pin	14 ft. (4.2 m)	AMTCV-1-1-M6	AMT2S-1-1-M6	AMT2M-1-1-M6	AMT2L-1-1-M6
	Plug	26.5 ft. (8.0 m)	AMTCV-1-2-M6	AMT2S-1-2-M6	AMT2M-1-2-M6	AMT2L-1-2-M6
	riug	53 ft. (16.2 m)	AMTCV-1-3-M6	AMT2S-1-3-M6	AMT2M-1-3-M6	AMT2L-1-3-M6
	44.0	14 ft. (4.2 m)	AMTCV-5-1-TD14	AMT2S-5-1-TD14	AMT2M-5-1-TD14	AMT2L-5-1-TD14
	14 Pin Plug	26.5 ft. (8.0 m)	AMTCV-5-2-TD14	AMT2S-5-2-TD14	AMT2M-5-2-TD14	AMT2L-5-2-TD14
TWECO**	Flug	53 ft. (16.2 m)	AMTCV-5-3-TD14	AMT2S-5-3-TD14	AMT2M-5-3-TD14	AMT2L-5-3-TD14
	8 Pin	14 ft. (4.2 m)	AMTCV-5-1-TD8	AMT2S-5-1-TD8	AMT2M-5-1-TD8	AMT2L-5-1-TD8
5K Ohm	Plug	26.5 ft. (8.0 m)	AMTCV-5-2-TD8	AMT2S-5-2-TD8	AMT2M-5-2-TD8	AMT2L-5-2-TD8
	i iug	53 ft. (16.2 m)	AMTCV-5-3-TD8	AMT2S-5-3-TD8	AMT2M-5-3-TD8	AMT2L-5-3-TD8
	14.0	14 ft. (4.2 m)	AMTCV-10-1-L14	AMT2S-10-1-L14	AMT2M-10-1-L14	AMT2L-10-1-L14
	14 Pin Plug	26.5 ft. (8.0 m)	AMTCV-10-2-L14	AMT2S-10-2-L14	AMT2M-10-2-L14	AMT2L-10-2-L14
	riug	53 ft. (16.2 m)	AMTCV-10-3-L14	AMT2S-10-3-L14	AMT2M-10-3-L14	AMT2L-10-3-L14
LINCOLN	F D:	14 ft. (4.2 m)	AMTCV-10-1-L5	AMT2S-10-1-L5	AMT2M-10-1-L5	AMT2L-10-1-L5
ELECTRIC	5 Pin Plug	26.5 ft. (8.0 m)	AMTCV-10-2-L5	AMT2S-10-2-L5	AMT2M-10-2-L5	AMT2L-10-2-L5
10K Ohm	1 lug	53 ft. (16.2 m)	AMTCV-10-3-L5	AMT2S-10-3-L5	AMT2M-10-3-L5	AMT2L-10-3-L5
1011 011111	C D:	14 ft. (4.2 m)	AMTCV-10-1-L6	AMT2S-10-1-L6	AMT2M-10-1-L6	AMT2L-10-1-L6
	6 Pin Plug	26.5 ft. (8.0 m)	AMTCV-10-2-L6	AMT2S-10-2-L6	AMT2M-10-2-L6	AMT2L-10-2-L6
	riug	53 ft. (16.2 m)	AMTCV-10-3-L6	AMT2S-10-3-L6	AMT2M-10-3-L6	AMT2L-10-3-L6

CONTACT FACTORY FOR OTHER TIG MACHINES

^{*}Only Hook and Loop Style will fit Valved CKC150s and Valved Flex-Locs

^{**}Tweco 186 AC/DC not available

WHEEL AMPERAGE CONTROL

Remote amperage controls provide welding power source contactor ON/OFF, activate gas and/or water solenoids, and provide full range current output control. Handle style includes hook and loop straps where one size fits all handle diameters and retrofits easily on all makes of TIG torches.

- Returns to off automatically
- Insures electrode not "hot" when not in use
- Great for tack welding, short or long welds, and "bumping" technique
- Can be positioned closer to torch head for optimum torch control





WHEEL AMPERAGE CONTROL SELECTOR CHART

MACHINE MAKE PLUG CONTROL CABLE ENGTH FITS ALL				HOOK AND LOOP STRAPS*
MT200-AC/DC 10K Ohm 5 Pin Plug 26.5 ft. (8.0 m) WACCV-10-2-MT5 10K Ohm 14 ft. (4.2m) WACCV-10-3-MT5 MILLER ELECTRIC 14 Pin Plug 26.5 ft. (8.0 m) WACCV-1-2-M14 15 Pin Plug 26.5 ft. (8.0 m) WACCV-1-3-M14 1K Ohm 14 ft. (4.2m) WACCV-1-2-M5 1K Ohm 14 ft. (4.2m) WACCV-1-2-M6 1K Ohm 14 ft. (4.2m) WACCV-1-3-M5 1K Ohm 14 ft. (4.2m) WACCV-1-3-M5 1K Ohm 14 ft. (4.2m) WACCV-1-3-M6 1K Ohm 14 ft. (4.2m) WACCV-1-3-M6 1K Ohm 14 ft. (4.2m) WACCV-1-3-M6 1K Ohm 14 ft. (4.2m) WACCV-5-3-TD14 1K Ohm 14 ft. (4.2m) WACCV-5-3-TD14 1K Ohm 14 ft. (4.2m) WACCV-5-3-TD8 1K Ohm 14 ft. (4.2m) WACCV-10-3-L14 1K Ohm 14 ft. (MAKE POTENTIOMETER	CONFIG &	CABLE	
10K Ohm 14 Pin Plug	CK WORLDWIDE		14 ft. (4.2 m)	WACCV-10-1-MT5
14 Pin Plug		5 Pin Plug	26.5 ft. (8.0 m)	WACCV-10-2-MT5
MILLER ELECTRIC 1K Ohm 14 Pin Plug 26.5 ft. (8.0 m) WACCV-1-2-M14 53 ft. (16.2 m) WACCV-1-3-M14 WACCV-1-3-M15 14 ft. (4.2 m) WACCV-1-2-M5 53 ft. (16.2 m) WACCV-1-2-M5 53 ft. (16.2 m) WACCV-1-3-M5 14 ft. (4.2 m) WACCV-1-3-M5 14 ft. (4.2 m) WACCV-1-3-M5 14 ft. (4.2 m) WACCV-1-3-M6 53 ft. (16.2 m) WACCV-1-3-M6 14 ft. (4.2 m) WACCV-1-3-M6 14 ft. (4.2 m) WACCV-5-1-TD14 26.5 ft. (8.0 m) WACCV-5-2-TD14 53 ft. (16.2 m) WACCV-5-3-TD14 14 ft. (4.2 m) WACCV-5-3-TD8 14 ft. (4.2 m) WACCV-5-3-TD8 14 ft. (4.2 m) WACCV-5-3-TD8 14 ft. (4.2 m) WACCV-10-1-L14 26.5 ft. (8.0 m) WACCV-10-3-L14 14 ft. (4.2 m) WACCV-10-3-L15 14 ft. (4.2 m) WACCV-10-3-L5 53 ft. (16.2 m) WACCV-10-3-L5 14 ft. (4.2 m) WACCV-10-3-L5 14 ft. (4.2 m) WACCV-10-3-L5 14 ft. (4.2 m) WACCV-10-1-L6 6 Pin Plug 26.5 ft. (8.0 m) WACCV-10-2-L6	10K Ohm		53 ft. (16.2 m)	WACCV-10-3-MT5
## STACE STA			14 ft. (4.2 m)	WACCV-1-1-M14
MILLER ELECTRIC 5 Pin Plug 26.5 ft. (8.0 m) WACCV-1-1-M5 WACCV-1-2-M5 S3 ft. (16.2 m) WACCV-1-3-M5 WACCV-1-3-M5 WACCV-1-3-M5 WACCV-1-3-M5 WACCV-1-3-M5 WACCV-1-3-M5 WACCV-1-3-M6 WACCV-1-2-M6 S3 ft. (16.2 m) WACCV-1-3-M6 WACCV-1-1-M5 WACCV-1-1-M6 WACCV-1-1-M5 WACCV-1-1-M5 WACCV-1-1-M5 WACCV-1-1-M5 WACCV-1-1-M5 WACCV-1-1-M5 WACCV-1-1-M5 WACCV-1-1-M5 WACCV-1-1-M6 WACCV-1-1-L1 WACCV-1-1-1-L1 WACCV-1-1-L1 WACCV-1-1-L1 WACC		14 Pin Plug	26.5 ft. (8.0 m)	WACCV-1-2-M14
## 1. (4.2m) WACCV-10-2-L14 ## 1. (4.2m) WACCV-10-3-L14 ## 1. (4.2m) WACCV-10-3-L14 ## 1. (4.2m) WACCV-10-3-L15 ## 1. (4.2m) WACCV-10-3-L15 ## 1. (4.2m) WACCV-10-3-L16 ## 1. (4.2m) WACCV-10-3-L5 ## 1. (4.2m) W			53 ft. (16.2 m)	WACCV-1-3-M14
1K Ohm Start Research Waccv-1-3-M5			14 ft. (4.2 m)	WACCV-1-1-M5
14 ft. (4.2m) WACCV-1-1-M6 26.5 ft. (8.0 m) WACCV-1-2-M6 53 ft. (16.2 m) WACCV-1-3-M6 14 ft. (4.2m) WACCV-5-1-TD14 26.5 ft. (8.0 m) WACCV-5-2-TD14 53 ft. (16.2 m) WACCV-5-3-TD14 14 ft. (4.2m) WACCV-5-3-TD14 14 ft. (4.2m) WACCV-5-3-TD14 26.5 ft. (8.0 m) WACCV-5-2-TD8 53 ft. (16.2 m) WACCV-5-3-TD8 14 ft. (4.2m) WACCV-5-3-TD8 14 ft. (4.2m) WACCV-10-1-L14 26.5 ft. (8.0 m) WACCV-10-1-L14 53 ft. (16.2 m) WACCV-10-3-L14 14 ft. (4.2m) WACCV-10-3-L14 153 ft. (16.2 m) WACCV-10-3-L5 57 ft. (16.2 m) WACCV-10-3-L5 58 ft. (16.2 m) WACCV-10-3-L5 59 in Plug 6 Pin Plug 6 Pin Plug 26.5 ft. (8.0 m) WACCV-10-1-L6 26.5 ft. (8.0 m) WACCV-10-3-L5 36 ft. (16.2 m) WACCV-10-3-L5 37 ft. (16.2 m) WACCV-10-3-L5 38 ft. (16.2 m) WACCV-10-3-L5 39 ft. (16.2 m) WACCV-10-3-L5 40 ft. (4.2m) WACCV-10-3-L5 41 ft. (4.2m) WACCV-10-1-L6 42 ft. (4.2m) WACCV-10-1-L6 43 ft. (4.2m) WACCV-10-1-L6	ELECTRIC	5 Pin Plug	26.5 ft. (8.0 m)	WACCV-1-2-M5
TWECO* 5 Fin Plug 26.5 ft. (8.0 m) 14 ft. (4.2m) WACCV-1-2-M6 WACCV-1-3-M6 14 ft. (4.2m) WACCV-5-1-TD14 26.5 ft. (8.0 m) WACCV-5-2-TD14 53 ft. (16.2 m) WACCV-5-3-TD14 14 ft. (4.2m) WACCV-5-3-TD14 14 ft. (4.2m) WACCV-5-2-TD8 53 ft. (16.2 m) WACCV-5-2-TD8 53 ft. (16.2 m) WACCV-5-3-TD8 14 ft. (4.2m) WACCV-5-3-TD8 14 ft. (4.2m) WACCV-10-1-L14 26.5 ft. (8.0 m) WACCV-10-3-L14 14 ft. (4.2m) WACCV-10-3-L14 14 ft. (4.2m) WACCV-10-3-L5 53 ft. (16.2 m) WACCV-10-3-L5 14 ft. (4.2m) WACCV-10-3-L5 14 ft. (4.2m) WACCV-10-3-L5 WACCV-10-3-L5 14 ft. (4.2m) WACCV-10-3-L5 WACCV-10-3-L5 WACCV-10-3-L5 WACCV-10-3-L5 WACCV-10-3-L5 WACCV-10-3-L5 WACCV-10-3-L5 WACCV-10-3-L5	1K Ohm		53 ft. (16.2 m)	WACCV-1-3-M5
TWECO* 53 ft. (16.2 m) WACCV-1-3-M6 14 ft. (4.2m) WACCV-5-1-TD14 26.5 ft. (8.0 m) WACCV-5-2-TD14 53 ft. (16.2 m) WACCV-5-3-TD14 14 ft. (4.2m) WACCV-5-3-TD14 14 ft. (4.2m) WACCV-5-3-TD14 14 ft. (4.2m) WACCV-5-2-TD8 53 ft. (16.2 m) WACCV-5-2-TD8 53 ft. (16.2 m) WACCV-5-3-TD8 14 ft. (4.2m) WACCV-10-1-L14 26.5 ft. (8.0 m) WACCV-10-1-L14 53 ft. (16.2 m) WACCV-10-3-L14 14 ft. (4.2m) WACCV-10-3-L14 14 ft. (4.2m) WACCV-10-3-L15 5 Pin Plug 6 Pin Plug 6 Pin Plug 26.5 ft. (8.0 m) WACCV-10-3-L5 14 ft. (4.2m) WACCV-10-3-L5 26.5 ft. (8.0 m) WACCV-10-3-L5 36 ft. (16.2 m) WACCV-10-3-L5 46 Fin Plug 26.5 ft. (8.0 m) WACCV-10-1-L6 47 ft. (4.2m) WACCV-10-1-L6			14 ft. (4.2 m)	WACCV-1-1-M6
TWECO* 5K Ohm 14 Pin Plug 14 ft. (4.2m) 26.5 ft. (8.0 m) WACCV-5-2-TD14 53 ft. (16.2 m) WACCV-5-3-TD14 14 ft. (4.2m) WACCV-5-3-TD14 14 ft. (4.2m) WACCV-5-3-TD8 14 ft. (4.2m) WACCV-5-2-TD8 53 ft. (16.2 m) WACCV-5-3-TD8 14 ft. (4.2m) WACCV-5-3-TD8 14 ft. (4.2m) WACCV-10-1-L14 26.5 ft. (8.0 m) WACCV-10-2-L14 53 ft. (16.2 m) WACCV-10-3-L14 14 ft. (4.2m) WACCV-10-3-L14 14 ft. (4.2m) WACCV-10-3-L5 53 ft. (16.2 m) WACCV-10-3-L5 14 ft. (4.2m) WACCV-10-3-L5 14 ft. (4.2m) WACCV-10-3-L5 14 ft. (4.2m) WACCV-10-3-L5 14 ft. (4.2m) WACCV-10-3-L5 WACCV-10-3-L5 14 ft. (4.2m) WACCV-10-3-L5 WACCV-10-3-L5 WACCV-10-3-L5 WACCV-10-3-L5 WACCV-10-3-L5		6 Pin Plug	26.5 ft. (8.0 m)	WACCV-1-2-M6
TWECO* 5K Ohm 14 Pin Plug 26.5 ft. (8.0 m) WACCV-5-2-TD14 53 ft. (16.2 m) WACCV-5-3-TD14 14 ft. (4.2 m) WACCV-5-3-TD18 14 ft. (4.2 m) WACCV-5-2-TD8 WACCV-5-2-TD8 WACCV-5-2-TD8 WACCV-5-2-TD8 WACCV-5-3-TD8 14 ft. (4.2 m) WACCV-10-1-L14 26.5 ft. (8.0 m) WACCV-10-2-L14 53 ft. (16.2 m) WACCV-10-3-L14 14 ft. (4.2 m) WACCV-10-3-L14 14 ft. (4.2 m) WACCV-10-1-L5 53 ft. (16.2 m) WACCV-10-3-L5 14 ft. (4.2 m) WACCV-10-3-L5 WACCV-10-3-L5 WACCV-10-3-L5 WACCV-10-3-L5 WACCV-10-3-L5 WACCV-10-3-L5 14 ft. (4.2 m) WACCV-10-3-L5			53 ft. (16.2 m)	WACCV-1-3-M6
TWECO* 53 ft. (16.2 m) WACCV-5-3-TD14 14 ft. (4.2m) WACCV-5-1-TD8 8 Pin Plug 26.5 ft. (8.0 m) WACCV-5-2-TD8 53 ft. (16.2 m) WACCV-5-3-TD8 14 ft. (4.2m) WACCV-5-3-TD8 14 Pin Plug 26.5 ft. (8.0 m) WACCV-10-1-L14 53 ft. (16.2 m) WACCV-10-2-L14 53 ft. (16.2 m) WACCV-10-3-L14 14 ft. (4.2m) WACCV-10-3-L14 15 Pin Plug 26.5 ft. (8.0 m) WACCV-10-2-L5 53 ft. (16.2 m) WACCV-10-3-L5 14 ft. (4.2m) WACCV-10-3-L5 14 ft. (4.2m) WACCV-10-3-L5 26.5 ft. (8.0 m) WACCV-10-3-L5 14 ft. (4.2m) WACCV-10-3-L5 14 ft. (4.2m) WACCV-10-1-L6 26.5 ft. (8.0 m) WACCV-10-1-L6			14 ft. (4.2 m)	WACCV-5-1-TD14
14 ft. (4.2m) WACCV-5-1-TD8 26.5 ft. (8.0 m) WACCV-5-2-TD8 53 ft. (16.2 m) WACCV-5-3-TD8 14 ft. (4.2m) WACCV-10-1-L14 26.5 ft. (8.0 m) WACCV-10-2-L14 53 ft. (16.2 m) WACCV-10-3-L14 14 ft. (4.2m) WACCV-10-3-L14 14 ft. (4.2m) WACCV-10-1-L5 26.5 ft. (8.0 m) WACCV-10-2-L5 53 ft. (16.2 m) WACCV-10-3-L5 14 ft. (4.2m) WACCV-10-3-L5 14 ft. (4.2m) WACCV-10-1-L6 6 Pin Plug 26.5 ft. (8.0 m) WACCV-10-2-L6		14 Pin Plug	26.5 ft. (8.0 m)	WACCV-5-2-TD14
5K Ohm 8 Pin Plug 14 ft. (4.2m) WACCV-5-1-TD8 26.5 ft. (8.0 m) WACCV-5-2-TD8 WACCV-5-3-TD8 14 ft. (4.2m) WACCV-10-1-L14 26.5 ft. (8.0 m) WACCV-10-2-L14 53 ft. (16.2 m) WACCV-10-3-L14 14 ft. (4.2m) WACCV-10-3-L14 14 ft. (4.2m) WACCV-10-1-L5 26.5 ft. (8.0 m) WACCV-10-2-L5 53 ft. (16.2 m) WACCV-10-3-L5 14 ft. (4.2m) WACCV-10-3-L5 14 ft. (4.2m) WACCV-10-1-L6 6 Pin Plug 26.5 ft. (8.0 m) WACCV-10-2-L6	TWFCO*		53 ft. (16.2 m)	WACCV-5-3-TD14
14 Pin Plug			14 ft. (4.2 m)	WACCV-5-1-TD8
14 ft. (4.2m) WACCV-10-1-L14 26.5 ft. (8.0 m) WACCV-10-2-L14 53 ft. (16.2 m) WACCV-10-3-L14 14 ft. (4.2m) WACCV-10-3-L14 14 ft. (4.2m) WACCV-10-1-L5 26.5 ft. (8.0 m) WACCV-10-2-L5 10K Ohm 14 ft. (4.2m) WACCV-10-3-L5 14 ft. (4.2m) WACCV-10-3-L5 26.5 ft. (8.0 m) WACCV-10-3-L5 26.5 ft. (8.0 m) WACCV-10-3-L5 26.5 ft. (8.0 m) WACCV-10-1-L6 26.5 ft. (8.0 m) WACCV-10-2-L6	5K Ohm	8 Pin Plug	26.5 ft. (8.0 m)	WACCV-5-2-TD8
LINCOLN ELECTRIC 10K Ohm 14 Pin Plug 26.5 ft. (8.0 m) 53 ft. (16.2 m) WACCV-10-2-L14 WACCV-10-3-L14 WACCV-10-1-L5 26.5 ft. (8.0 m) WACCV-10-1-L5 53 ft. (16.2 m) WACCV-10-2-L5 14 ft. (4.2 m) WACCV-10-3-L5 14 ft. (4.2 m) WACCV-10-3-L5 14 ft. (4.2 m) WACCV-10-1-L6 26.5 ft. (8.0 m) WACCV-10-1-L6			53 ft. (16.2 m)	WACCV-5-3-TD8
53 ft. (16.2 m) WACCV-10-3-L14			14 ft. (4.2 m)	WACCV-10-1-L14
LINCOLN ELECTRIC 5 Pin Plug 14 ft. (4.2m) WACCV-10-1-L5 10K Ohm 5 Pin Plug 26.5 ft. (8.0 m) WACCV-10-2-L5 10K Ohm 53 ft. (16.2 m) WACCV-10-3-L5 14 ft. (4.2m) WACCV-10-1-L6 26.5 ft. (8.0 m) WACCV-10-2-L6		14 Pin Plug	26.5 ft. (8.0 m)	WACCV-10-2-L14
ELECTRIC 5 Pin Plug 26.5 ft. (8.0 m) WACCV-10-2-L5 53 ft. (16.2 m) WACCV-10-3-L5 14 ft. (4.2m) WACCV-10-1-L6 6 Pin Plug 26.5 ft. (8.0 m) WACCV-10-2-L6			53 ft. (16.2 m)	WACCV-10-3-L14
10K Ohm 53 ft. (16.2 m) WACCV-10-3-L5 14 ft. (4.2 m) WACCV-10-1-L6 6 Pin Plug 26.5 ft. (8.0 m) WACCV-10-2-L6			14 ft. (4.2 m)	WACCV-10-1-L5
14 ft. (4.2 m) WACCV-10-1-L6 6 Pin Plug 26.5 ft. (8.0 m) WACCV-10-2-L6	ELECTRIC	5 Pin Plug	26.5 ft. (8.0 m)	WACCV-10-2-L5
14 ft. (4.2m) WACCV-10-1-L6 6 Pin Plug 26.5 ft. (8.0 m) WACCV-10-2-L6	10K Ohm		53 ft. (16.2 m)	WACCV-10-3-L5
			14 ft. (4.2 m)	WACCV-10-1-L6
53 ft. (16.2 m) WACCV-10-3-L6		6 Pin Plug	26.5 ft. (8.0 m)	WACCV-10-2-L6
			53 ft. (16.2 m)	WACCV-10-3-L6

CONTACT FACTORY FOR OTHER TIG MACHINES

*Tweco 186 AC/DC not available

REMOTE CONTACTOR CONTROL/ ELECTRIC SWITCH

- Locking switch
- Momentary switch
- TIG power source contactor on/off
- Good for 2T / 4T applications

ELECTRIC SWITCHESLOCKING | MOMENTARY


Electric Switch Clipper Hook and Loop Models*

SWITCH TYPE	CABLE LENGTH	ONE SIZE FITS ALL / ORDER #
LOCKING	14 ft. (4.3m)	ESLCV12
SW2	26.5 ft. (8m)	ESLCV25
MOMENTARY	14 ft. (4.3m)	ESCV12
SW3	26.5 ft. (8m)	ESCV25

^{*}Built-In handle options available, please contact CK Worldwide for part numbers.

DOES NOT INCLUDE AMPHENOL PLUG, PLEASE CONTACT US OR CONSULT YOUR DISTRIBUTOR FOR THE CORRECT PART NUMBER FOR YOUR WELDING MACHINE

SW2 LOCKING SWITCH COMPONENTS



TO REPLACE SW2 ELECTRIC SWITCH:

- Carefully solder the control wires to the switch leads and insulate the connection with heat shrink tubing or tape.
 Make sure that final diameter is not too great to fit inside the control wire housing.
- For best results, ease the switch into the rear part of the handle cavity first (a small screwdriver is useful in easing the lead wires into the cavity). Then, gently push the switch forward and down into the proper position and secure it with the switch screws.
- Secure the control wire with the nylon set screw at the rear of the handle.



SW3 MOMENTARY SWITCH COMPONENTS



TO REPLACE **SW4** PLUG-IN SWITCH:

- Remove the nylon switch cover screws, switch cover and switch button.
- Unplug the inoperative micro switch and plug in a new micro switch.
- Re-assemble the switch and switch cover over the new micro switch and secure the cover to the handle with the nylon switch screws.
 - CAUTION: DO NOT OVERTIGHTEN THE NYLON SCREWS.

DINSE 25 / DINSE 35

These are the industry standard Dinse 25 and Dinse 35 SAFE-LOC adapters used to connect TIG torches to your welding machine dependent on its functionality and the torch you are using.





For size reference only.

These connectors are for non gas-thru Dinse style machines. For assistance in ordering the proper connector please call or email our customer service team at (800) 426.0877 or Help@CKWorldwide.com.

DINSE 25 | GAS COOLED 3/8-INCH | 9.5MM


ORDER#

SL225

DINSE 35 | GAS COOLED 1/2-INCH | 12.8MM

ORDER#

SL235-BSP



DINSE 25 | WATER COOLED 3/8-INCH | 9.5MM

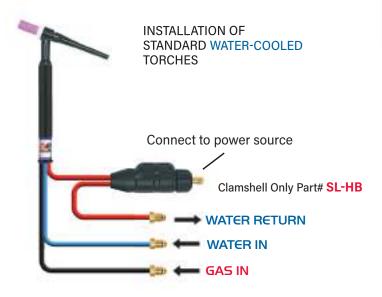
ORDER #

SL225

DINSE 35 | WATER COOLED 1/2-INCH | 12.8MM

ORDER#

SL235-BSP



DINSE 25M / 35M

These are the industry standard gas-thru Dinse 25 and Dinse 35 SAFE-LOC adapters used to connect TIG torches to your welding machine dependent on its functionality and the torch you are using.





For size reference only.

These connectors are for gas-thru Dinse style machines. For assistance in ordering the proper connector please call or email our customer service team at (800) 426.0877 or *Help@CKWorldwide.com*.

DINSE 25M | GAS COOLED

3/8-INCH | 9.5MM

TORCHES ORDER #
SL225M

DINSE 35M | GAS COOLED

1/2-INCH | 12.8MM

Connect to power source

TORCHES ORDER #
SL235M

Connect to power source

TORCHES ORDER #
SL235M

Clamshell Only Part# SL-HB

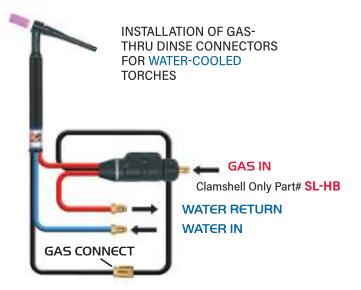
DINSE 25M | WATER COOLED 3/8-INCH | 9.5MM

TORCHES	ORDER#
CK18, 20, 24W, 25, 180, 200, TL18	
CKT200, CK230, CK300, TL300	
CK510, CK24W, CKM230, CKM350,	SLWHAT-25M
FL230, FL250	
MR140, MT400, MT500	

DINSE 35M | WATER COOLED 1/2-INCH | 12.8MM

., =	
TORCHES	ORDER#
CK18, 20, 24W, 25, 180, 200, TL18	
CKT200, CK230, CK300, TL300	
CK510, CK24W, CKM230, CKM350, FL230, FL250	SLWHAT-35M
MR140, MT400, MT500	

For a quick disconnect installed on your water lines add "QD" to the end of the dinse part number.





TWECO/CAM-LOCK SAFE-LOC®

These are the industry standard TWECO / CAM-LOCK SAFE-LOC adapters used to connect TIG torches to your welding machine dependent on its functionality and the torch you are using.


These connectors are for non gas-thru Tweco/Cam-Lock style machines. For assistance in ordering the proper connector please call or email our customer service team at (800) 426.0877 or Help@CKWorldwide.com.

TWECO | GAS COOLED (2MPC-Male)

TORCHES	ORDER#
CK24, 80, 90, 100	SL2-2-24
CK9, 17, 130, 150, FL130, FL150, MR70	SL-2
MT100, CKC150, CK210, TL210, CKA16	SL-5
CK26, TL26	SL-8

CAM-LOCK | GAS COOLED

TORCHES	ORDER#
CK24, 80, 90, 100	SL2-CL-24
CK9, 17, 130, 150, FL130, FL150, MR70	SL2-CL
MT100, CKC150, CK210, TL210, CKA16	SL5-CL
CK26, TL26	SL8-CL

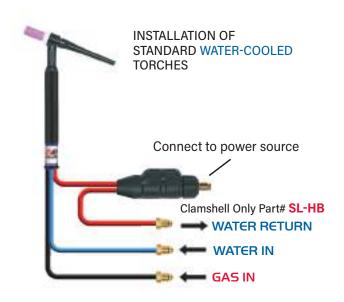


TWECO | WATER COOLED (2MPC-Male)

TORCHES	ORDER#
CK18, 20, 24W, 25, 180, 200, TL18	
CKT200, CK230, CK300, TL300	
CK510, CK24W, CKM230, CKM350,	SLWHAT-T
FL230, FL250	
MR140, MT300, MT400, MT500	

CAM-LOCK | WATER COOLED

TORCHES	ORDER#
CK18, 20, 24W, 25, 180, 200, TL18	
CKT200, CK230, CK300, TL300	
CK510, CK24W, CKM230, CKM350,	SLWHAT-CL
FL230, FL250	
MR140, MT300, MT400, MT500	



QUICK-DISCONNECT CABLE ADAPTERS

These adapters are for gas-cooled and water-cooled torch setups that have quick-disconnect female adapters on either the machine or water-cooler.

QDGAP | GAS COOLED

9mm male quick disconnect for argon.
Female 5/8" x 18 right hand threads
to 9mm male spud.

QDWAP | WATER COOLED

9mm male quick disconnect for water. Female 5/8"x18 left hand threads to 9mm male spud.

POWER CABLE ADAPTERS

These adapters are for connecting TIG torches to machines with stud/lug-nut/bolt-on type connectors versus the DINSE or TWECO/CAM-LOCK SAFE-LOC style connectors. Refer to the charts below to find for the proper connector to match your torch setup.

Note: These connectors are for lug connector style machines—if you have any questions regarding which connector to purchase please call or email us for help.

GAS COOLED ADAPTERS

1PCA | 53N43











WATER COOLED ADAPTERS







CABLE EXTENSIONS (DINSE / TWECO SAFE-LOC)

Below are DINSE 35M and TWECO SAFE-LOC cable extensions used to increase the active length of your welding lead(s) for gas-cooled or water-cooled torches.

GCKD-25-35M KIT | GAS COOLED

Used for Gas-Cooled Torches. GCKD-25-35M consists of:

 One 25 foot (7.6m) power and gas extension with 35 Dinse Gas-Thru connectors

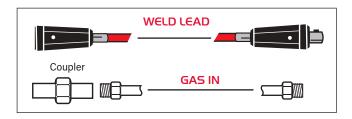




GCKD-25-35 KIT | GAS COOLED

Used for Gas-Cooled Torches, single piece or two piece cable assemblies. GCKD-25-35 consists of:

- One 25 foot (7.6m) #2 AWG weld lead power cable with female Tweco connector on the torch end, and a 35 Dinse Non Gas-Thru Connection on the machine end
- One argon hose extension (Part # 40V77L)
- One argon hose coupler

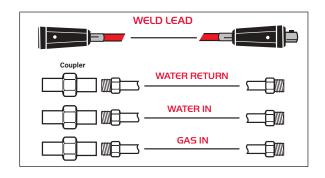




WCK-25-35 KIT | WATER COOLED

Used for Water-Cooled Torches. WCK-25-35 kit consists of:

- One 25 foot (7.6m) #2 AWG weld lead power cable with female Tweco connector on the torch end, and a 35 Dinse Non Gas-Thru Connection on the machine end
- One argon hose extension (Part # 40V77L)
- One argon hose coupler (Part # 3026)
- Two water hose extensions (Part # 40V76L)





CABLE EXTENSIONS

Below are standard cable extensions used to increase the active length of your welding lead(s) for gas-cooled or water-cooled torches.

EK-2-25 | GAS COOLED

EK-2-25 kit includes:

- One power cable 25' (7.6m)
 Part #57Y03R
- One power cable (Part # 150CE), coupler (Part # 2654) and insulator



EK-1-25 | WATER COOLED

EK-1-25 kit includes:

- One 25' (7.6m) power cable (Part # 40V78LR)
- One 25' (7.6m) extension Water Hose (Part # 40V76L)
- One 25' (7.6m) extension gas hose (Part # 40V77L)
- One power cable coupler (Part # 2678) and insulator (Part # 2677)
- One water hose coupler (Part # 3027)
- One gas hose coupler (Part # 3026)



LEATHER HOSE COVERS CK EXCLUSIVE

These durable leather protective hose covers are abrasion, heat, flame, UV and oil resistant.



- Easy hook and loop opening and closing
- Lightweight, supple, remains flexible in all climates
- No more damaged zippers or snaps

LEATHER HOSE COVERS

TORCHES	LENGTH*	WIDTH	INSIDE DIAMETER	ORDER#
CK9, CK17,	10 ft. (3.0m)	3-3/4" (95mm)	1" (25mm)	212HCLV
CK20	22 ft. (7.0m)	3-3/4" (95mm)	1" (25mm)	225HCLV
CK18,	10 ft. (3.0m)	4-1/2" (114mm)	1-1/4" (31mm)	312HCLV
CK26	22 ft. (7.0m)	4-1/2" (114mm)	1-1/4" (31mm)	325HCLV

ZIPPER NYLON HOSE COVERS

Durable woven nylon with zipper fasteners.

- Abrasion resistant
- UV resistant
- Lightweight
- Zipper fastener

NYLON ZIPPER HOSE COVERS

USE WITH	LENGTH*	WIDTH	INSIDE DIAMETER	ORDER#
CK9, CK17,	10 ft. (3.0m)	3" (76mm)	1" (25mm)	CC-3-10
CK20	22 ft. (7.0m)	3" (76mm)	1" (25mm)	CC-3-22
CK18,	10 ft. (3.0m)	4" (101mm)	1-1/4" (31mm)	CC-4-10
CK26	22 ft. (7.0m)	4" (101mm)	1-1/4" (31mm)	CC-4-22









SUPER-FLEXTCABLES

CK EXCLUSIVE

Innovative design replaces heavy, stiff cables to increase range of motion, reducing fatigue and improving productivity.

- Lightweight silicon rubber with durable nylon overbraid protection
- Stays flexible in harsh weather conditions



Efficient Tri-Flex cables streamline your cabling

TRI-FLEX CABLES

CK EXCLUSIVE

CK Worldwide Tri-Flex cables are bonded vinyl hoses allowing for easy movement and no tangles when welding with water-cooled torches. These cables resist dirt and streamline your cabling for efficient work in the shop or in the field.



Un-bonded vinyl cables—the traditional choice for TIG welding



Rubber hose with internal braiding for durability


3-PIECE VINYL CABLES

The 3-Piece cables we offer are the same as the Tri-Flex cables except they are un-bonded. These cables are what most TIG welders are familiar with, and know from experience in the industry.

RUBBER HOSE

Our rubber hoses are the industry standard for gas-cooled torches and feature internal braiding for increased strength and durability.

CK9, CKI7, CKI30, CKI50, CKMI50, MR70 GAS COOLED




	STANDARD	SUPER-FLEX
LENGTH	1 PIECE CABLE	1 PIECE CABLE
12-1/2 ft. (3.8m)	1512PCHF (57Y01R)	1512PCSF (57Y01RSF)
25 ft. (7.6m)	1525PCHF (57Y03R)	1525PCSF (57Y03RSF)
LENGTH	2 PIECE CABLES	2 PIECE CABLES
12-1/2 ft. (3.8m)	1512PCN (57Y01-2)	1512PCNSF (57Y01-2SF)
25 ft. (7.6m)	1525PCN (57Y03-2)	1525PCNSF (57Y03-2SF)
LENGTH	WELD LEAD	
12-1/2 ft. (3.8m)	1512CN	
25 ft. (7.6m)	1525CN	
LENGTH	ARGON HOSE	ARGON HOSE
12-1/2 ft. (3.8m)	212AH (45V09)	212AHSF (45V09SF)
25 ft. (7.6m)	225AH (45V10)	225AHSF (45V10SF)

CK24, CK80, CK90, CKI00 GAS COOLED




	STANDARD	SUPER-FLEX
LENGTH	1 PIECE CABLE	1 PIECE CABLE
12-1/2 ft. (3.8m)	112PCHF (56Y38R)	112PCSF (56Y38RSF)
25 ft. (7.6m)	125PCHF (56Y97R)	125PCSF (56Y97RSF)
LENGTH	2 PIECE CABLES	2 PIECE CABLES
12-1/2 ft. (3.8m)	112PCN (56Y38-2)	112PCNSF (56Y38-2SF)
25 ft. (7.6m)	125PCN (56Y97-2)	125PCNSF (56Y97-2SF)
LENGTH	WELD LEAD	
12-1/2 ft. (3.8m)	112CN	
25 ft. (7.6m)	125CN	
LENGTH	ARGON HOSE	ARGON HOSE
12-1/2 ft. (3.8m)	212AH (45V09)	212AHSF (45V09SF)
25 ft. (7.6m)	225AH (45V10)	225AHSF (45V10SF)
	12-1/2 ft. (3.8m) 25 ft. (7.6m) LENGTH 12-1/2 ft. (3.8m) 25 ft. (7.6m) LENGTH 12-1/2 ft. (3.8m) 25 ft. (7.6m) LENGTH 12-1/2 ft. (3.8m)	LENGTH 1 PIECE CABLE 12-I/2 ft. (3.8m) 112PCHF (56Y38R) 25 ft. (7.6m) 125PCHF (56Y97R) LENGTH 2 PIECE CABLES 12-I/2 ft. (3.8m) 112PCN (56Y93-2) 25 ft. (7.6m) 125PCN (56Y97-2) LENGTH WELD LEAD 12-I/2 ft. (3.8m) 112CN 25 ft. (7.6m) 125CN LENGTH ARGON HOSE 12-I/2 ft. (3.8m) 212AH (45V09)

CK26, TL26, CK2IO, TL2IO, CKM2IO GAS COOLED




5/8"x18 RH

CK26HD GAS COOLED



CKCI50 GAS COOLED



FLI30, FLI50 GAS COOLED

1/8"x28 BSP



CK20,CK24W,CK25,CKI80,CK200,CKM200, FL230,FL250, MRI40 water cooled



	STANDARD	SUPER-FLEX
LENGTH	POWER CABLE	POWER CABLE
12-1/2 ft. (3.8m)	212PC (45V03)	212PCSF (45V03SF)
25 ft. (7.6m)	225PC (45V04)	225PCSF (45V04SF)

LENGTH	TRI-FLEX CABLES	3-PIECE ASSEMBLY
12-1/2 ft. (3.8m)	212TF	212SF
25 ft. (7.6m)	225TF	225SF

LENGTH	WATER HOSE	WATER HOSE
12-1/2 ft. (3.8m)	212WH (45V07)	212WHSF (45V07SF)
25 ft. (7.6m)	225WH (45V08)	225WHSF (45V08SF)
LENGTH	ARGON HOSE	ARGON HOSE
12-1/2 ft. (3.8m)	212AH (45V09)	212AHSF (45V09SF)
25 ft. (7.6m)	225AH (45V10)	225AHSF (45V10SF)

CKI8, CK300 WATER COOLED



12-1/2 ft. (3.8m)	312TF	312SF
LENGTH	TRI-FLEX CABLES	3-PIECE ASSEMBLY
25 ft. (7.6m)	325PC (41V29)	325PCSF (41V29SF)
12-1/2 ft. (3.8m)	312PC (40V64)	312PCSF (40V64SF)
LENGTH	POWER CABLE	POWER CABLE
	STANDARD	SUPER-FLEX

325TF

WATER HOSE

325SF

WATER HOSE

25 ft. (7.6m)

LENGTH

12-1/2 11. (3.8111)	312WH (40V/4)	312WH3F (40V/43F)
25 ft. (7.6m)	325WH (41V32)	325WHSF (41V32SF)
LENGTH	ARGON HOSE	ARGON HOSE
12-1/2 ft. (3.8m)	312AH (40V75)	312AHSF (40V75SF)
25 ft. (7.6m)	325AH (41V30)	325AHSF (41V30SF)

CK230, TLI8, TL300 WATER COOLED



	STANDARD	SUPER-FLEX
LENGTH	POWER CABLE	POWER CABLE
12-1/2 ft. (3.8m)	2312PC	2312PCSF
25 ft. (7.6m)	2325PC	2325PCSF

LENGTH	TRI-FLEX CABLES	3-PIECE ASSEMBLY
12-1/2 ft. (3.8m)	2312TF	2312SF
25 ft. (7.6m)	2325TF	2325SF

LENGTH	WATER HOSE	WATER HOSE
12-1/2 ft. (3.8m)	212WH (45V07)	212WHSF (45V07SF)
25 ft. (7.6m)	225WH (45V08)	225WHSF (45V08SF)
LENGTH	ARGON HOSE	ARGON HOSE
12-1/2 ft. (3.8m)	212AH (45V09)	212AHSF (45V09SF)
25 ft. (7.6m)	225AH (45V10)	225AHSF (45V10SF)


CK350,CK5I0, CKI8HD WATER COOLED



	STANDARD	SUPER-FLEX
LENGTH	POWER CABLE	POWER CABLE
12-1/2 ft. (3.8m)	512PC	512PCSF
25 ft. (7.6m)	525PC	525PCSF
LENGTH	WATER HOSE	WATER HOSE
12-1/2 ft. (3.8m)	312WH	312WHSF
25 ft. (7.6m)	325WH	325WHSF
LENGTH	ARGON HOSE	ARGON HOSE
12-1/2 ft. (3.8m)	312AH	312AHSF
25 ft. (7.6m)	325AH	325AHSF


AIRCO TORCH POWER CABLES/HOSES

CKAIO GAS COOLED




	STANDARD	SUPER-FLEX
LENGTH	1 PIECE CABLE	1 PIECE CABLE
12-1/2 ft. (3.8m)	A2PC10	A2PC10SF
25 ft. (7.6m)	A5PC10	A5PC10SF

CKAI6 GAS COOLED



	STANDARD	SUPER-FLEX
LENGTH	1 PIECE CABLE	1 PIECE CABLE
12-1/2 ft. (3.8m)	412PCHF	412PCSF
25 ft. (7.6m)	425PCHF	425PCSF
LENGTH	2 PIECE CABLES	2 PIECE CABLES
12-1/2 ft. (3.8m)	412PCN	412PCNSF
25 ft. (7.6m)	425PCN	425PCNSF
LENGTH	WELD LEAD	
12-1/2 ft. (3.8m)	412CN	
25 ft. (7.6m)	425CN	
LENGTH	ARGON HOSE	ARGON HOSE
12-1/2 ft. (3.8m)	312AH	312AHSF
25 ft. (7.6m)	325AH	325AHSF

CKA20 WATER COOLED



	STANDARD	SUPER-FLEX
LENGTH	TRI-FLEX CABLES	
12-1/2 ft. (3.8m)	A2TF20	
25 ft. (7.6m)	A5TF20	
LENGTH	POWER CABLE	POWER CABLE
12-1/2 ft. (3.8m)	A2PC20	A2PC20SF
25 ft. (7.6m)	A5PC20	A5PC20SF
LENGTH	WATER HOSE	WATER HOSE
12-1/2 ft. (3.8m)	212WH	212WHSF
25 ft. (7.6m)	225WH	225WHSF
LENGTH	ARGON HOSE	ARGON HOSE
12-1/2 ft. (3.8m)	212AH	212AHSF
25 ft. (7.6m)	225AH	225AHSF

CKA35 WATER COOLED



	STANDARD	SUPER-FLEX
LENGTH	TRI-FLEX CABLES	
12-1/2 ft. (3.8m)	A2TF35	
25 ft. (7.6m)	A5TF35	
LENGTH	POWER CABLE	POWER CABLE
12-1/2 ft. (3.8m)	A2PC35	A2PC35SF
25 ft. (7.6m)	A5PC35	A5PC35SF
LENGTH	WATER HOSE	WATER HOSE
12-1/2 ft. (3.8m)	312WH	312WHSF
25 ft. (7.6m)	325WH	325WHSF
LENGTH	ARGON HOSE	ARGON HOSE
12-1/2 ft. (3.8m)	312AH	312AHSF
25 ft. (7.6m)	325AH	325AHSF

MACHINE POWER CABLES/HOSES

MTIOO GAS COOLED



	STANDARD	SUPER-FLEX
LENGTH	1-PIECE CABLE	1-PIECE CABLE
12-1/2 ft. (3.8m)	M112PC	M112PCSF
25 ft. (7.6m)	M125PC	M125PCSF

MT400 WATER COOLED



	STANDARD	SUPER-FLEX
LENGTH	1-PIECE CABLE	1-PIECE CABLE
12-1/2 ft. (3.8m)	M512PC-1	M512PCSF-1
25 ft. (7.6m)	M525PC-1	M525PCSF-1
LENGTH	WATER HOSE	WATER HOSE
12-1/2 ft. (3.8m)	212WH	212WHSF
25 ft. (7.6m)	225WH	225WHSF
LENGTH	ARGON HOSE	ARGON HOSE
12-1/2 ft. (3.8m)	212AH	212AHSF
25 ft. (7.6m)	225AH	225AHSF

MT500 WATER COOLED




	STANDARD	SUPER-FLEX
LENGTH	1-PIECE CABLE	1-PIECE CABLE
12-1/2 ft. (3.8m)	M512PC-1	M512PCSF-1
25 ft. (7.6m)	M525PC-1	M525PCSF-1
LENGTH	WATER HOSE	WATER HOSE
12-1/2 ft. (3.8m)	312WH	312WHSF
25 ft. (7.6m)	325WH	325WHSF
LENGTH	ARGON HOSE	ARGON HOSE
12-1/2 ft. (3.8m)	312AH	312AHSF
25 ft. (7.6m)	325AH	325AHSF

CKM230 WATER COOLED



	STANDARD	SUPER-FLEX
LENGTH	TRI-FLEX CABLES	3-PIECE ASSEMBLY
12-1/2 ft. (3.8m)	2312TF	2312SF
25 ft. (7.6m)	2325TF	2325SF
LENGTH	POWER CABLE	POWER CABLE
12-1/2 ft. (3.8m)	2312PC	2312PCSF
25 ft. (7.6m)	2325PC	2325PCSF
LENGTH	WATER HOSE	WATER HOSE
12-1/2 ft. (3.8m)	212WH	212WHSF
25 ft. (7.6m)	225WH	225WHSF
LENGTH	ARGON HOSE	ARGON HOSE
12-1/2 ft. (3.8m)	212AH	212AHSF
25 ft. (7.6m)	225AH	225AHSF

CKM350 WATER COOLED



	STANDARD	SUPER-FLEX
LENGTH	POWER CABLE	POWER CABLE
12-1/2 ft. (3.8m)	512PC	512PCSF
25 ft. (7.6m)	525PC	525PCSF
LENGTH	WATER HOSE	WATER HOSE
12-1/2 ft. (3.8m)	312WH	312WHSF
25 ft. (7.6m)	325WH	325WHSF
LENGTH	ARGON HOSE	ARGON HOSE
12-1/2 ft. (3.8m)	312AH	312AHSF
25 ft. (7.6m)	325AH	325AHSF

PHONE: (253) 854.5820 | FAX: (253) 939.1746

CUSTOM-SIZED | PATENTED OK EXCLUSIVE

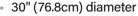
PURGE CHAMBER

The patented CK Flexible Purge Chamber is used in the Tungsten Inert Gas (TIG) process to provide a completely inert atmosphere for the welding of reactive metals such as titanium, molybdenum, nickel-based and aluminum-based alloys, as well as non-reactive metals like stainless steel. Unique to this design is the ability to draw a vacuum around the product to be welded by collapsing the chamber. The chamber is then filled through a perforated hose that encircles the bottom of the chamber allowing the argon gas to expel all atmospheric gases more effectively through the top valve port. This significantly reduces the time required to reach an inert atmosphere suitable for welding, while using considerably less gas than traditional rigid purge chambers.

ORDER # PC2000-24

BENEFITS

- Less argon required
- Collapsible, easily stored
- Multiple accessory & glove ports
- Less expensive
- Less time to fill
- Vacuum drawn
- Facilitates welding grade atmosphere





*Contact CK Worldwide for price and availability on other sizes.

SPECIFICATIONS

HEIGHT	20" (51.2cm)
WIDTH	30" (76.8cm)*
SHIPPING WEIGHT	47 lbs. (21.3kg)
ZIPPER LENGTH	60" (153.6cm)
STANDARD SIZE	30" (76.8cm) diameter
STANDARD SIZE	24" (61.4cm) base

Custom-designed chambers are also available – ANY SIZE



- 115V Vacuum pump (220V also available)
- Dual flowmeter/regulator
- 2 Work stations
- 2 Sets of gloves
- 4 Accessory ports
- Heat blanket
- 10 ft. (3m) Argon hose
- 10 ft. (3m) Vacuum hose
- Repair kit
- Storage container



GAS HOSE CK EXCLUSIVE

Reinforced clear vinyl 1/4" (6.4mm) inside diameter hose can be ordered in multiple lengths from 12-1/2' (3.8m) to 100' (30.5m) with fittings and as a bulk 300' (91.4m) bulk reel without fittings.

REINFORCED GAS HOSE | 1/4" (6,4mm)

		The state of the s	,
FITTINGS	LENGTH*	INSIDE DIAMETER	ORDER#
5/8"-18RH	12-1/2 ft. (3.8 m)	1/4" (6.4mm)	ARH-12
	25 ft. (7.6 m)	1/4" (6.4mm)	ARH-25
MALE	50 ft. (15.2m)	1/4" (6.4mm)	ARH-50
BOTH ENDS	75 ft. (22.9 m)	1/4" (6.4mm)	ARH-75
	100 ft. (30.5 m)	1/4" (6.4mm)	ARH-100
BULK NO FITTINGS	300 ft. (91.4m)	1/4" (6.4mm)	ARH-BULK*



REGULATORS

Our Regulator/Flowmeter combinations are specially designed for TIG welding applications. Unique design and construction features make these units equally suited for applications from the industrial job site to the laboratory.

191AR-60 | SINGLE

- Regulator/flowmeter combination in one compact unit
- Ideal for applications where dependability is needed
- Regulator is preset at 50PSIG
- Machined brass body and housing cap
- Cover tube contains overpressure protection



196AR-60 | DOUBLE

- Monitors two separate gas flow settings at the same time
- **Dual flowmeter** allows for purging operations
- Regulator is preset at 50PSIG
- Single-stage construction
- Body machined from class "A" brass



GAS FLOW TESTER CK-GFT | TESTER Use the CK-GFT to quickly and easily check your flow rate AT THE TORCH NOZZLE!

^{*300&#}x27; (91.4m) reels only, NO EXCEPTIONS

WEDGE COLLET CK EXCLUSIVE

LASTS UP TO 10 TIMES LONGER THAN STANDARD SPLIT COLLETS

- Improves arc starts and arc stability
- Requires less pressure from the backcap, improving thread life on torch head
- Tungsten is in direct contact with collet body creating less resistance heating
- Runs cooler, minimizing down time replacing collets
- Eliminates twisting and deformation of collet
- Fits any standard collet body or gas lens



WEDGE COLLETS |

TUNGSTEN SIZE	ORDER#
.040" (1.0 mm)	2C040GS
1/16" (1.6 mm)	2C116GS
3/32" (2.4 mm)	2C332GS
1/8" (3.2 mm)	2C418GS
	.040" (1.0 mm) 1/16" (1.6 mm) 3/32" (2.4 mm)

USE ON TORCHES	TUNGSTEN SIZE	ORDER#
	.040" (1.0 mm)	3C040GS
CK17,	1/16" (1.6 mm)	3C116GS
CK18, CK26 (3 Series)	3/32" (2.4 mm)	3C332GS
	1/8" (3.2 mm)	3C418GS
	5/32" (4.0 mm)	3C532GS

MAGNETIC TORCH HOLDER

MTH-15 | HOLDER

Keep your torch and consumables safe from drops or falls!

- Attaches vertically or horizontally to fit your needs
- Magnetic base for easy attachment and strong hold
- Protects your torch and consumables









Magnetic base attaches vertically or horizontally to work surfaces

PREMIUM PURGE CUPS & TRAILING SHIELDS

When welding with metals such as Titanium, a secondary inert shielding gas application is necessary to protect the cooling weld bead and heat-affected zone. Trailing cups prevent oxidation by shielding the weld from the atmosphere until it has cooled to a safe temperature. 12-1/2 foot (3.8m) argon hose included with each item.





4" (10.2cm) ORDER # **PC-4S**

3" (7.6cm) ORDER # **TC-3S**





STANDARD TRAILING SHIELDS

- Clips onto standard or jumbo gas lens cups
- Uses a modified jumbo gas lens as trailing shield
- Can be repositioned for different weld angles
- Includes 25 foot (7.62m) Argon hose





TRAILING SHIELDS

USE ON TORCHES	CUP SIZE	ORDER#
CK9, CK20	Standard	TS200
CK17, CK18, CK26	Standard	TS300
CK9, CK17, CK18, CK20, CK26	Large Diameter	TS300LD

PHONE: (253) 854.5820 | FAX: (253) 939.1746

TECHNICAL RESOURCES

CK Worldwide, as the standard in TIG welding offers a variety of technical resources online at www.CKWorldwide.com under the Literature section you will find downloadable versions of:

- Torch Manuals for 2 Series (Standard + MasterTIG), 3 Series (Standard + MasterTIG), and 8 Series
- CK's Solution Guide (Form 3010)
- **Product flyers**
- CK's Technical Guide (Form 116) An in-depth technical guide with detailed information on
 - Torch connection diagrams
 - Characteristics of current types
 - Shield gas selection and use
 - Tungsten selection and preparation
 - Characteristics of current types
 - Detailed welding parameters for aluminum, titanium, magnesium, deoxidized copper, stainless steel and low alloy steel



CK WORLDWIDE SCHOLARSHIP



In commemoration of the 50th Anniversary of CK Worldwide, the Art Kleppen Family has donated \$50,000, matched by the AWS Foundation for a total of \$100,000, to create two annual \$2,500.00 technical scholarships to promote TIG Welding (GTAW). These scholarships will be awarded to students pursuing an Associates Degree in welding. Scholarship funds may be used for both tuition and the equipment required for the student's program.

For more information visit: www.AWS.org/foundation/page/ck-worldwide-scholarship



TUNGSTEN ELECTRODE GRINDER

The Turbo-Sharp® X enclosed electrode grinder minimizes dust exposure to both the user and the environment while delivering consistent tip geometry.

Standard head for diameters:
 .040" (1.0mm) 1/16" (1.6mm)
 3/32" (2.4mm) 1/8" (3.2mm)

Angles adjustable from 20° – 60°

- Eliminate grinding wheel contamination

SPECIAL FEATURES:

 Multi-functional cover
 Through a slot in the cover one can flatten the electrode to prepare a truncated cone.

Setting the angle
 Angles adjustable from 20° - 60°

Grinding disc
 Both sides coated with diamond-powder, giving double wheel life.

 Unbelievable result TURBO-SHARP® X allows exact repetition of longitudinal grinding,

 Ergonomic TURBO-SHARP' X is optimal with respect to weight and handling.

SPECIFICATIONS

VOLTAGE	120V AC
SINGLE PHASE	60 Hz
POWER	710 W
AMPS	6.45
NO LOAD SPEED	34,000 RPM
WFIGHT	4.1 pounds
WEIGHT	1,860 grams
SHIP WEIGHT	10.1 pounds
SHIP WEIGHT	4,581 grams
WARRANTY	2 years

230V available, contact us for more information



CONSISTENT RESULTS: Stepless grinding angles 20°- 60°

SHORT TUNGSTEN KIT

FOR USE WITH TS3-HR GRINDER HEAD ONLY

HOLDS SHORTER LENGTH TUNGSTEN

Grind tungstens as short as 3/4" (1.9cm)



INCLUDES: .040" (1.0mm), 1/16" (1.6mm) and 3/32" (2.4mm) collets

TURBO-SHARP X ORDERING INFO

IURBO-SHARP®X

DESCRIPTION	ORDER#
120 V GRINDER (Includes TS3-HB)	TS10
230 V GRINDER (Includes TS3-HB)	TS10-230
REPLACEMENT WHEEL	TS3-W
GRINDER HEAD .040"-1/8" (1.0mm - 3.2mm)	TS3-HB
GRINDER HEAD 1/8" (3.2mm), 5/32" (4.0mm), 3/16" (4.8mm), 1/4" (6.4mm)	TS3-HR
SHORT TUNGSTEN KIT (TS3-HR required)	TS3-STK

6

UNGSTEN

TUNGSTEN ELECTRODES

2% THORIATED (RED) EWTh-2/WT20

Principal Oxide: 1.7-2.2% Thorium Oxide

Radioactive. Best for use in Direct Current (D/C) applications using transformer based constant current power sources. Best for use on non corroding steels, titanium alloys, nickel alloys, copper alloys. Good D/C arc starts and stability, medium erosion rate, medium amperage range, medium tendency to spit.

0.8% ZIRCONIATED (WHITE) EWZr-8/WZ8

Principal Oxide: 0.7-0.9% Zirconium Oxide

Non-Radioactive. Best for use in Alternating Current (A/C) for aluminum alloys and magnesium alloys using inverter or transformer based constant current power sources. Balls well, handles higher amperage than pure tungsten with less pitting, better arc starts and arc stability than pure tungsten.

1.5% LANTHANATED (GOLD) EWLa-1.5/WL15

Principal Oxide: 1.3-1.7% Lanthanum Oxide

Non-Radioactive. Best for use in Direct Current (D/C) as an alternative to 2% Thoriated using inverter or transformer based constant current power sources. Best for non corroding steels, titanium alloys, nickel alloys, copper alloys. Best D/C arc starts and stability, low erosion rate, wide amperage range, no spitting.

2% CERIATED (GRAY) FORMERLY ORANGE EWCe-2/WC20

Principal Oxide: 1.8-2.2% Cerium Oxide

Non-Radioactive. Best for use in Alternating Current (A/C) or Direct Current (D/C) applications using inverter or transformer based constant current power sources. Good for low-alloyed steels, non corroding steels, aluminum alloys, magnesium alloys, titanium alloys, nickel alloys, copper alloys. Good ignition and re-ignition properties, long service life, excellent arc stability. Low erosion rate, best at low amperage range, no spitting, good D/C arc starts and stability.

PURE (GREEN) EWP/WP

Principal Oxide: None

NON-RADIOACTIVE. Good for use in Alternating Current (A/C) for aluminum alloys and magnesium alloys in low to medium amperage applications using transformer based constant current power sources only. Balls easy, tends to spit at higher amperages. Used for non-critical welds only.

2% LANTHANATED (BLUE) EWLa-2/WL20

Principal Oxide: 1.8-2.2% Lanthanum Oxide

Non-Radioactive. Best general purpose electrode for both Alternating Current (A/C) or Direct Current (D/C) using inverter or transformer based constant current power sources. Good for low-alloyed steels, non corroding steels, aluminum alloys, magnesium alloys, titanium alloys, nickel alloys, copper alloys. Good arc starts and stability, medium to high amperage range, low erosion rate.

LaYZr" (CHARTREUSE) EWG

Principal Oxides: 1.5% Lanthanum, 0.8% Yttrium Oxides, 0.8% Zirconium

Non-Radioactive. Best for automated or robotic applications in Alternating Current (A/C) or Direct Current (D/C) due to low voltage tolerance (changes in tip to work piece distance) using inverter or transformer based constant current power sources. Good for low-alloyed steels, non corroding steels, aluminum alloys, magnesium alloys, titanium alloys, nickel alloys, copper alloys. Very stable tip geometry, runs cooler than 2% Thoriated with longer life, low to medium amperage range. Very best low amperage starts.

Color Code and Alloying Elements for Various Tungsten Electrode Alloys

Desig	nation	Chemical Composition Impurities ≤0.1%			
ISO 6848	AWS A5.12	OXIDE ADDITIVE	TUNGSTEN	TIP COLOR	
WT20	EWTh-2	ThO ₂ : 1.70 – 2.20%	≥97.30%	Red	
WP	EWP	~~~~~	≥99.95%	Green	
WL15	EWLa-1.5	LaO ₂ : 1.30 –1.70%	≥97.80%	Gold	
WC20	EWCe-2	CeO ₂ : 1.80 – 2.20%	≥97.30%	Gray	
WL20	EWLa-2	La ₂ O ₃ : 1.80 – 2.20%	≥97.30%	Blue	
WZ8	EWZr-8	ZrO ₂ : 0.70 – 0.90%	≥98.60%	White	
LaYZr	EWG	La ₂ O ₃ : 1.3 –1.7%; ZrO ₂ : 0.06 – 0.10%; Y ₂ O ₃ : 0.6–1.0%	≥98.34%	Chartreuse	

TUNGSTEN RETAIL PACKS

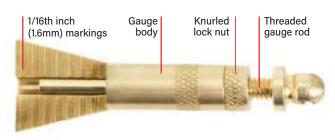
Oxides used are primarily zirconium, thorium, lanthanum or cerium. Additions are usually 1% – 4%. These oxides greatly improve arc initiation, especially when direct current (DC) welding is employed. Thorium oxide (thoria) has been used for many years, having been found effective in terms of long life and thermal efficiency. Zirconium oxide (zirconia) has been commonly used for alternating (AC) TIG welding, normally for welding aluminum.

ISO 6848	S	IZE	PAF	RT#
COLOR CHART	INCHES	MILLIMETERS	10 PIECE	3 PIECE P.O.P.
	.020 x 7"	0.5 x 175mm	T0207GT2	
2% Thoriated	.040 x 7"	1.0 x 175mm	T0407GT2	
Red	1/16 x 7"	1.6 x 175mm	T1167GT2	T1167GT2-3
AWS A5.12 EWTh-2	3/32 x 7"	2.4 x 175mm	T3327GT2	T3327GT2-3
ISO 6848 WT20	1/8 x 7"	3.2 x 175mm	T187GT2	T187GT2-3
	5/32 x 7"	4.0 x 175mm	T5327GT2	
	.020 x 7"	0.5 x 175mm	T0207GZ	
.8% Zirconiated	.040 x 7"	1.0 x 175mm	T0407GZ	
White	1/16 x 7"	1.6 x 175mm	T1167GZ	T1167GZ-3
AWS A5.12 EWZr-8	3/32 x 7"	2.4 x 175mm	T3327GZ	T3327GZ-3
ISO 6848 WZ8	1/8 x 7"	3.2 x 175mm	T187GZ	T187GZ-3
	5/32 x 7"	4.0 x 175mm	T5327GZ	
	.020 x 7"	0.5 x 175mm	T0207GL	
1.5% Lanthanated	.040 x 7"	1.0 x 175mm	T0407GL	
Gold	1/16 x 7"	1.6 x 175mm	T1167GL	T1167GL-3
AWS A5.12 EWLa-1.5	3/32 x 7"	2.4 x 175mm	T3327GL	T3327GL-3
ISO 6848 WL15	1/8 x 7"	3.2 x 175mm	T187GL	T187GL-3
	5/32 x 7"	4.0 x 175mm	T5327GL	
2% Ceriated	.020 x 7"	0.5 x 175mm	T0207GC2	
	.040 x 7"	1.0 x 175mm	T0407GC2	
Gray AWS A5.12 EWCe-2	1/16 x 7"	1.6 x 175mm	T1167GC2	T1167GC2-3
ISO 6848 WC20	3/32 x 7"	2.4 x 175mm	T3327GC2	T3327GC2-3
	1/8 x 7"	3.2 x 175mm	T187GC2	T187GC2-3
(Formerly Orange)	5/32 x 7"	4.0 x 175mm	T5327GC2	
	.020 x 7"	0.5 x 175mm	T0207G	
Pure	.040 x 7"	1.0 x 175mm	T0407G	
Green	1/16 x 7"	1.6 x 175mm	T1167G	T1167G-3
AWS A5.12 EWP	3/32 x 7"	2.4 x 175mm	T3327G	T3327G-3
ISO 6848 WP	1/8 x 7"	3.2 x 175mm	T187G	T187G-3
	5/32 x 7"	4.0 x 175mm	T5327G	
00/1 11 1 1	.020 x 7"	0.5 x 175mm	T0207GL2	
2% Lanthanated	.040 x 7"	1.0 x 175mm	T0407GL2	
Blue	1/16 x 7"	1.6 x 175mm	T1167GL2	T1167GL2-3
AWS A5.12 EWLa-2	3/32 x 7"	2.4 x 175mm	T3327GL2	T3327GL2-3
ISO 6848 WL2O	1/8 x 7"	3.2 x 175mm	T187GL2	T187GL2-3
	5/32 x 7"	4.0 x 175mm	T5327GL2	
Le\/7™	.020 x 7"	0.5 x 175mm	T0207GTM	
LaYZr [™]	.040 x 7"	1.0 x 175mm	T0407GTM	
Chartreuse	1/16 x 7"	1.6 x 175mm	T1167GTM	T1167GTM-3
AWS A5.12 EWG	3/32 x 7"	2.4 x 175mm	T3327GTM	T3327GTM-3
ISO 6848	1/8 x 7"	3.2 x 175mm	T187GTM	T187GTM-3
	5/32 x 7"	4.0 x 175mm	T5327GTM	



TUNGSTEN STICK OUT GAUGE

- Loosen knurled lock nut
- Turn threaded gauge rod to adjust gauge depth (markings are in 1/16th inch increments)
- Lock gauge by turning knurled lock nut firmly against the gauge body



STICK-OUT GAUGE

DESCRIPTION	ORDER#	DETAILS
Standard Gauge	TG1	Includes convenient
Small Tunsten Gauge	TG1-24	key ring



PHONE: (253) 854.5820 | FAX: (253) 939.1746

SUPER CUPS

THE RIGHT NOZZLE FOR THE TOUGHEST TIG WELDING APPLICATIONS

Super Cups withstand high-amperage and highreflective heat applications while minimizing cracking problems related to thermal shock.

- Lasts longer in high-heat applications than alumina cups
- Reduce downtime
- Reduce replacement part costs

Reduce thermal conductivity



Super Cups minimize cracking problems related to thermal shock. Save time and money while reducing thermal conductivity by 40%.

Available to fit all 2 and 3 Series torches.

SERIES 2 SUPER CUPS

TORCH MODELS 9, 20







ST	ANDARD	GAS LENS L		LARGE DIAMETER	
2\$4	(13N08SC)	2SG4	(53N58SC)	3SG6LD	(57N75SC)
2S5	(13N09SC)	2SG5	(53N59SC)	3SG8LD	(57N74SC)
2S6	(13N10SC)	2SG6	(53N60SC)	3SG10LD	(53N88SC)
257	(13N11SC)	2SG7	(53N61SC)	3SG12LD	(53N87SC)
258	(13N12SC)	2SG8	(53N61SSC)		
2S10	(13N13SC)				

SERIES 3 SUPER CUPS

TORCH MODELS 17, 18, 26

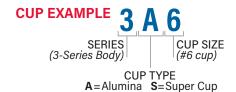




ST	ANDARD	GAS LENS		LARGE DIAMETER	
3\$4	(10N50SC)	3SG4	(54N18SC)	3SG6LD	(57N75SC)
3S5	(10N49SC)	3SG5	(54N17SC)	3SG8LD	(57N74SC)
3S6	(10N48SC)	3SG6	(54N16SC)	3SG10LD	(53N88SC)
3S7	(10N47SC)	3SG7	(54N15SC)	3SG12LD	(53N87SC)
3S8	(10N46SC)	3SG8	(54N14SC)		
3S10	(10N45SC)				
3S12	(10N44SC)				

UNDERSTANDING CK WORLDWIDE PART NUMBERS

Please note this is a general formula that works for most CK part numbers and that there may be products that do not follow these guidelines. If you have any questions, please call our customer service line at 1 (800) 426-0877.





STANDARD

2CB20 (13N25)

2CB40 (13N26)

2CB116 (13N27)

2CB332 (13N28)

2CB418 (13N29)

2GL20 (45V41)

2GL40 (45V42) 2GL116 (45V43)

2GL332 (45V44)

2GL418 (45V45)

LARGE DIAMETER

2GL116LD (45V116S)

2GL332LD (45V64S)

2GL418LD (995795S)

2GL0204LD (45V0204S)

STANDARD

2C20 (13N20)

2C40 (13N21)

2C116 (13N22)

WEDGE !

6C40

6C116

STANDARD

SEE ABOVE

SEE ABOVE

REVERSE

SEE ABOVE

ARGE DIAMETER

2C020LD (13N20L)

2C040LD (13N21L)

2C116LD (13N22L)

2C332LD (13N23L)

2C418LD (13N24L)

WEDGE

2C332 (13N23) 2C418 (13N24)

2C040GS| 2C332GS 2C116GS 2C418GS REVERSE 6C20

6C332

6C418

STANDARD

2S4 (13N08SC)

2S5 (13N09SC)

2S6 (13N10SC)

2S7 (13N11SC)

2S8 (13N12SC)

2S10 (13N13SC)

GAS LENS

2SG4 (53N58SC)

2SG5 (53N59SC)

2SG6 (53N60SC)

2SG7 (53N61SC)

2SG8 (53N61SSC)


LARGE DIAMETER

3SG6LD (57N75SC)

3SG8LD (57N74SC)

3SG10LD (53N88SC)

3SG12LD (53N87SC)



HEATSHIELD

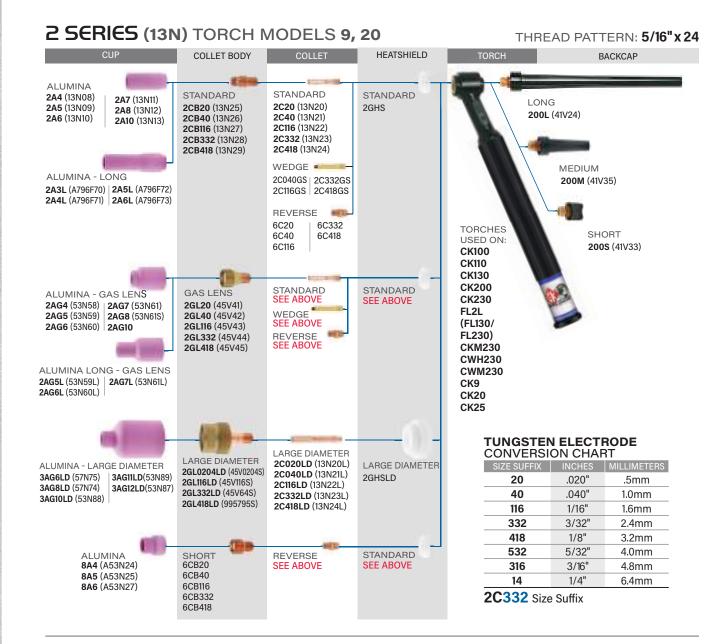
STANDARD

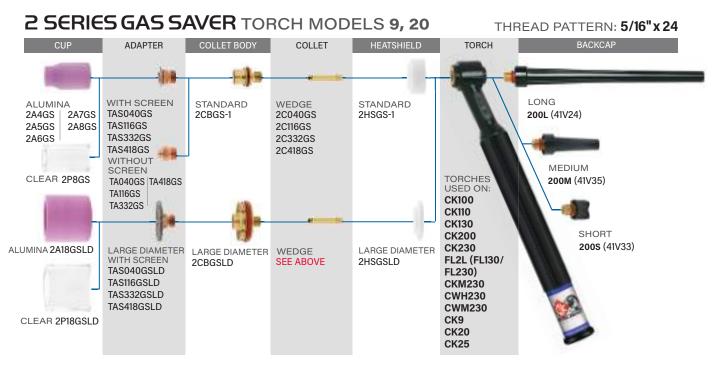
STANDARD

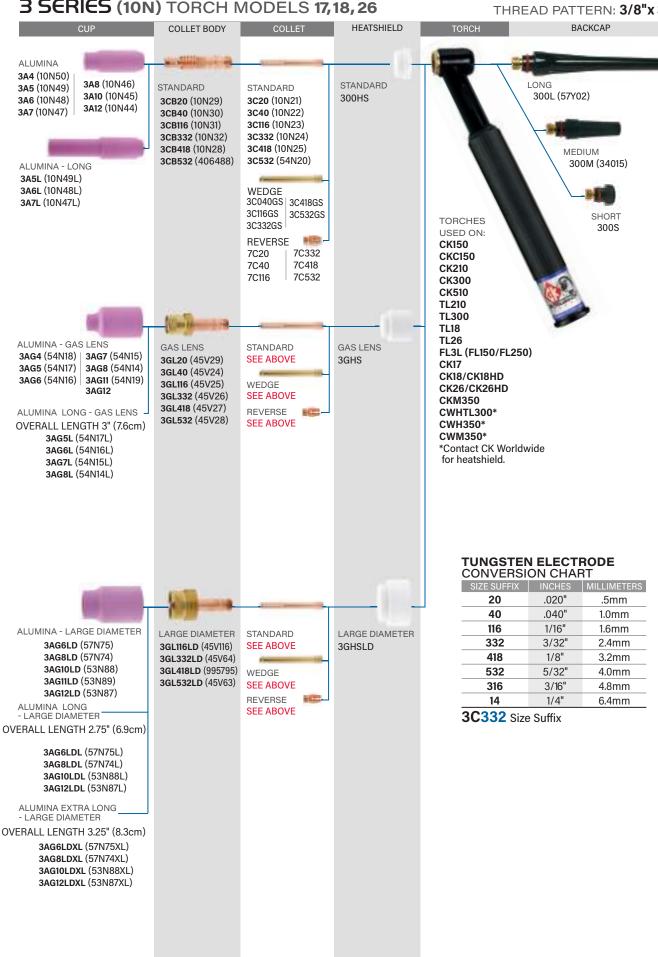
SEE ABOVE

2GHSLD

2GHS







3 SERIES GAS SAVER TORCH MODELS 17,18, 26

COLLET

HEATSHIELD

TORCH

COLLET BODY

ADAPTER

ALUMINA SHORT SHORT 2A7 (13N11) 2A4 (13N08) **STANDARD** 4C20 (10N21S) 4CB20 4CB332 2A5 (13N09) 2A8 (13N12) 300L (57Y02) 300HS 4C40 (10N22S) 4CB40 4CB418 2A10 (13N13) 2A6 (13N10) 4C116 (10N23S) 4CB116 4CB532 4C332 (10N24S) TORCHES 4C418 (10N25S) USED ON: 4C532 CK150 MEDIUM SHORT WEDGE **CKC150** 300M (34015) CK210 4C040GS | 4C418GS CK300 4C116GS 4C532GS CK510 4C332GS TL210 SHORT **TL300** REVERSE 300s (57Y04) TL18 SEE PAGE 67 TL26 FL3L (FL150/ SHORT FL250) SHORT -ALUMINA - GAS LENS SHORT SEE ABOVE GAS LENS **CK17** GAS LENS 2AG4 (53N58) 2AG8 (53N61S) CK18/CK18HD SHORT WEDGE 4GHS 4GL20 4GL332 2AG5 (53N59) 2AG10 CK26/CK26HD SFF 4GL40 4GL418 2AG6 (53N60) CKM350 **ABOVE** 4GL116 4GL532 2AG7 (53N61) CWHTL300* REVERSE CWH350* SEE PAGE 67 CWM350* ALUMINA LONG - GAS LENS *Contact 2AG5L (53N59L) CK Worldwide 2AG6L (53N60L) for heatshield. 2AG7L (53N61L)

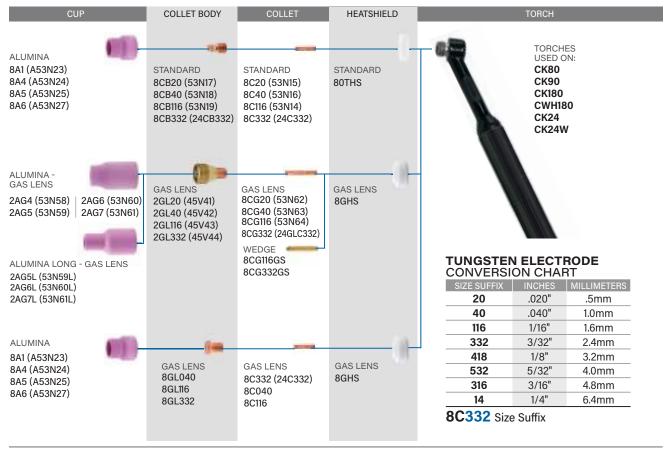
THREAD PATTERN: 3/8"x 32

5I SERIES TORCH MODEL CK510

THREAD PATTERN: 3/8"x 32 COLLET BODY: 5/8"x18



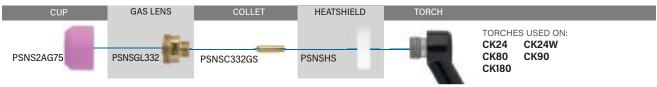
8 SERIES TORCH MODELS 24, 24W



OZMO TORCH MODELS 24, 24W, CK80, CK90, CK180

CUP	GAS LENS	COLLET	HEATSHIELD	TORCH	
PSNS8A6	8GL332	PSNS8C332	PSNSHSOZ	-	TORCHES USED ON: CK24 CK24W CK80 CK90 CK180

CUT-DOWN TORCH MODELS 24, 24W, CK80, CK90, CK180







MR70 & MR140 PARTS

DESCRIPTION	ORDER#	DESCRIPTION	ORDER#	DESCRIPTION	ORDER#
Head 90° MR90H		Collet .040" (1.0mm)	MR040C	Cup Alumina	MR4A
Head 45°	MR45H	Collet 1/16" (1.6mm)	MR116C	Cup Clear	MR4P
Head 180°	MR180H	Collet 3/32" (2.4mm)	MR332C	Handle Bushing	MRHB

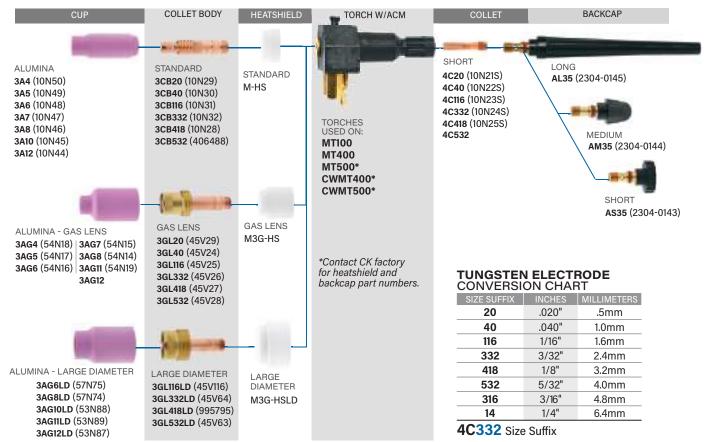
90° HEAD WR90H	45° HEAD MR45H	180° HEAD MR180H
----------------	-------------------	------------------


TUNGSTEN | 2% CERIATED

DIAMETER	DIAMETER	REPLACEMENT PART #	ACTUAL SIZE PHOTO	SPECIFICATIONS
.040"	1.0mm	T0409S20GC2	-	LENGTH 0.9"
1/16"	1.6mm	T1169S20GC2		(22.9mm) GRIND 20°
3/32"	2.4mm	T3329S20GC2		QTY. 5/pkg.



THREAD PATTERN FRONT: 3/8" x 32 REAR: 5/16" x 24





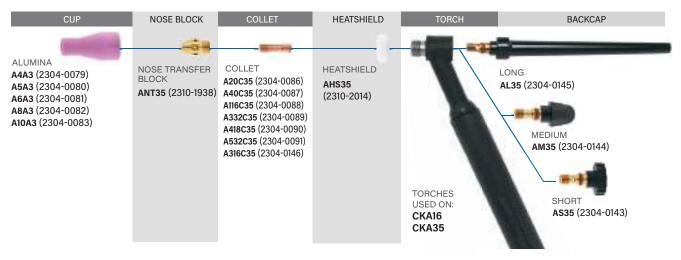
TUNGSTEN ELECTRODE CONVERSION CHART

SIZE SUFFIX	INCHES	MILLIMETERS		
20	.020"	.5mm		
40	.040"	1.0mm		
116	1/16"	1.6mm		
332	3/32"	2.4mm		
418	1/8"	3.2mm		
532	5/32"	4.0mm		
316	3/16"	4.8mm		
14	1/4"	6.4mm		

A332C20 Size Code

AIRCO A3 SERIES MODELS 16,35

THREAD PATTERN FRONT: 3/8" x 32 REAR: 5/16" x 24



TUNGSTEN ELECTRODE CONVERSION CHART

SIZE SUFFIX	INCHES	MILLIMETERS		
20	.020"	.5mm		
40	.040"	1.0mm		
116	1/16"	1.6mm		
332	3/32"	2.4mm		
418	1/8"	3.2mm		
532	5/32"	4.0mm		
316	3/16"	4.8mm		
14	1/4"	6.4mm		

A332C35 Size Code

2 SERIES **TORCHES** CK9 **CK20 CK25 CK100 CK110** CK130 **CK200 CK230 CKM200 CKM230** CKPF130 CKPF200 **CWH230 CWM230** FL130

2 SERIES | ORDER #AK-1



ITEM (Quantity 1 Each)	PART #
Long Backcap	200L (41V24)
.040" (1.0mm) Collet	2C40 (13N21)
1/16" (1.6mm) Collet	2C116 (13N22)
.040" (1.0mm) Collet Body	2CB40 (13N26)
1/16" (1.6mm) Collet Body	2CB116 (13N27)
#4 (1/4" 6.4mm) Alumina Cup	2A4 (13N08)
#5 (5/16" 8.0mm) Alumina Cup	2A5 (13N09)
#6 (3/8" 9.6mm) Alumina Cup	2A6 (13N10)
.040" (1.0mm) x 7" 2% Ceriated Tungsten	T0407GC2
1/16" (1.6mm) x 7" 2% Ceriated Tungsten	T1167GC2

2 SERIES | ORDER #AK-4



T187GC2

3 SERIES **TORCHES CK17** CK18/CK18HD CK26/CK26HD

FL230

CK150 CK210 **CK300** CK510 **CKC150 CKM210** CKM350 **CWH350** CWHTL300 CWM350 FL150 FL250 TL18 TL26

3 SERIES | ORDER #AK-2



ITEM (Quantity 1 Each)	PART#
Short Backcap	300S (57Y04)
.040" (1.0mm) Collet	3C40 (10N22)
1/16" (1.6mm) Collet	3C116 (10N23)
3/32" (2.4mm) Collet	3C332 (10N24)
.040" (1.0mm) Collet Body	3CB40 (10N30)
1/16" (1.6mm) Collet Body	3CB116 (10N31)
3/32" (2.4mm) Collet Body	3CB332 (10N32)
#4 (1/4" 6.4mm) Alumina Cup	3A4 (10N50)
#5 (5/16" 8.0mm) Alumina Cup	3A5 (10N49)
#6 (3/8" 9.6mm) Alumina Cup	3A6 (10N48)
.040" (1.0mm) x 7" 2% Ceriated Tungsten	T0407GC2
1/16" (1.6mm) x 7" 2% Ceriated Tungsten	T1167GC2
3/32" (2.4mm) x 7" 2% Ceriated Tungsten	T3327GC2

3 SERIES | ORDER #AK-3

1/8" (3.2mm) x 7" 2% Ceriated Tungsten



STUBBY GAS LENS KITS 4 Series Consumables for 3 Series **Torches**

TL210

TL300

LOW AMPERAGE STUBBY | ORDER #SGL-KIT



ITEM (Quantity 1 Each)	PART #
BACKCAPS: Short, Medium, and Long	300S / 300M / 300L
.040" (1.0mm) Collet / Gas Lens	4C40 / 4GL40
1/16" (1.6mm) Collet / Gas Lens	4C116 / 4GL116
3/32" (2.4mm) Collet / Gas Lens	4C332 / 4GL332
#5 (5/16" 8.0mm) Alumina Cup	2AG5
#6 (3/8" 9.6mm) Alumina Cup	2AG6
#7 (7/16" 12.8mm) Alumina Cup	2AG7
Heatshield	4GHS
.040" (1.0mm) x 7" 2% Thoriated Tungsten	T0407GT2
1/16" (1.6mm) x 7" 2% Thoriated Tungsten	T1167GT2
3/32" (2.4mm) x 7" 2% Thoriated Tungsten	T3327GT2

HIGH AMPERAGE STUBBY | ORDER #SGL-KITM



ITEM (Quantity 1 Each)	PART #
BACKCAPS: Short, Medium, and Long	300S / 300M / 300L
1/16" (1.6mm) Collet / Gas Lens	4C116 / 4GL116
3/32" (2.4mm) Collet / Gas Lens	4C332 / 4GL332
1/8" (3.2mm) Collet / Gas Lens	4C418 / 4GL418
#6 (3/8" 9.6mm) Alumina Cup	2AG6
#7 (7/16" 12.8mm) Alumina Cup	2AG7
#8 (1/2" 12.8mm) Alumina Cup	2AG8
Heatshield	4GHS
1/8" (3.2mm) x 7" 2% Thoriated Tungsten	T187GT2
3/32" (2.4mm) x 7" 2% Thoriated Tungsten	T3327GT2
1/16" (1.6mm) x 7" 2% Thoriated Tungsten	T1167GT2
1/8" (3.2mm) x 7" 2% Thoriated Tungsten 3/32" (2.4mm) x 7" 2% Thoriated Tungsten	T187GT2 T3327GT2

FL230

CKPF130 CKPF200

9, 20 TORCHES: Vi6' ((6mm), 3:32' (2:4mm), 1/8' (3:2mm)	www.CKWORLDWIDE.com
ITEM (Quantity 1 Each)	PART #
Long Backcap	200L (41V24)
1/16" (1.6mm) Collet	2C116GS
3/32" (2.4mm) Collet	2C332GS
1/8" (3.2mm) Collet	2C418GS
1/16" (1.6mm) Tungsten Adapter	TAS116GS
3/32" (2.4mm) Tungsten Adapter	TAS332GS
1/8" (3.2mm) Tungsten Adapter	TAS418GS
Collet Body	2CBGS-1
Heatshield	2HSGS-1
#4 (1/4" 6.4mm) Alumina Cup	2A4GS
#6 (3/8" 9.6mm) Alumina Cup	2A6GS
#8 (1/2" 12.8mm) Clear Cup	2P8GS
1/16" (1.6mm) x 7" 2% Ceriated Tungsten	T1167GC2
3/32" (2.4mm) x 7" 2% Ceriated Tungsten	T3327GC2
1/8" (3.2mm) x 7" 2% Ceriated Tungsten	T187GC2

3 SERIES GAS SAVER | ORDER #AK-3GS



8 SERIES **TORCHES**

8 SERIES | ORDER #AK-5 **CK80 CK90** CK180 **CWH180 CK24** CK24W

.040* (I.Omm), I/I6* (I.6mm)	www.CKWORLDWIDE.com
ITEM (Quantity 1 Each)	PART #
.040" (1.0mm) Collet	8C40 (53N16)
1/16" (1.6mm) Collet	8C116 (53N14)
.040" (1.0mm) Collet Body	8CB40 (53N18)
1/16" (1.6mm) Collet Body	8CB116 (53N19)
#4 (1/4" 6.4mm) Ceramic Cup	8C4 (53N24)
#5 (5/16" 8.0mm) Ceramic Cup	8C5 (53N25)
#6 (3/8" 9.6mm) Ceramic Cup	8C6 (53N27)
.040" (1.0mm) x 7" 2% Ceriated Tungsten	T0407GC2
1/16" (1.6mm) x 7" 2% Ceriated Tungsten	T1167GC2

OZMO KIT | ORDER #KIT-OZMO

1/8" (3.2mm) x 7" 2% Ceriated Tungsten



T187GC2

ITEM	QTY	PART #
3/32" (2.4mm) Collet	2	PSNS8C332
3/32" (2.4mm) Gas Lens	2	8GL332
.38" (9.5mm) Alumina Cup	2	PSNS8A6
Heatshield	1	PSNSHSOZ
3/32"(2.4mm) x 0.9" 2% Ceriated Tungsten – 5 Pack	1	T3329S20GC2

USE OZMO ON TORCHES

CK24 CK24W **CK80**

CK90 CK180

CUT DOWN KIT | ORDER #KIT-CD



ITEM	QTY	PART #
3/32" (2.4mm) Collet	2	PSNSC332GS
3/32" (2.4mm) Gas Lens	2	PSNSGL332
.46" (11.8mm) Alumina Cup	2	PSNS2AG75
Heatshield	1	PSNSHS
3/32"(2.4mm) x 0.9" 2% Ceriated Tungsten – 5 Pack	1	T3329S20GC2

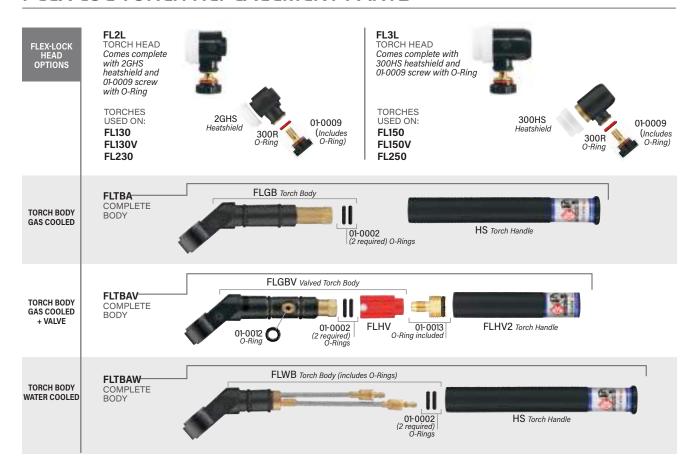
USE CUT-DOWN ON TORCHES

CK24 CK24W **CK80 CK90**

CK180

ACCESSORIES & PARTS

FLEX-LOC TORCH REPLACEMENT PARTS



FLEX-LOC 2 SERIES MODELS FL130 & FL230

FL130 & FL130V | GAS COOLED | 130 AMP

DESCRIPTION	ORDER#	DETAILS
2 Series Flex-Loc Head	FL2L	Complete with 2GHS & 01-0009 screw
Heatshield for FL2L	2GHS	
Screw with O-Ring	01-0009	Includes 300R O-ring
Torch Body	FLGB	Includes two 0-rings (01-0002)
Valved Torch Body	FLGBV	
Torch Handle	HS	For non-valved torch
Valved Torch Handle	FLHV2	For valved torch
Complete Body	FLTBA	Includes body, handle, and 0-rings
Complete Valve Body	FLTBAV	Includes body, valve, handle, & 0-rings

FL230 | WATER COOLED | 230 AMP

DESCRIPTION	ORDER#	DETAILS
2 Series Flex-Loc Head	FL2L	Complete with 2GHS & 01-0009 screw
Heatshield for FL2L	2GHS	
Screw with O-Ring	01-0009	Includes 300R 0-ring
Torch Body	FLWB	Includes two 0-rings (01-0002)
Torch Handle	HS	
Complete Body	FLTBAW	Includes body, handle, and 0-rings
		,

FLEX-LOC 3 SERIES MODELS FL150 & FL250

FL150 & FL150V | GAS COOLED | 150 AMP

		· ·
DESCRIPTION	ORDER#	DETAILS
3 Series Flex-Loc Head	FL3L	Complete with 300HS & 01-0009 screw
Heatshield for FL3L	300HS	
Screw with O-Ring	01-0009	Includes 300R 0-ring
Torch Body	FLGB	Includes two 0-rings (01-0002)
Valved Torch Body	FLGBV	
Torch Handle	HS	For non-valved torch
Valved Torch Handle	FLHV2	For valved torch
Complete Body	FLTBA	Includes body, handle, and 0-rings
Complete Valve Body	FLTBAV	Includes body, valve, handle, & O-rings

FL250 | WATER COOLED | 250 AMP

	I .
ORDER#	DETAILS
FL3L	Complete with 300HS & 01-0009 screw
300HS	
01-0009	Includes 300R 0-ring
FLWB	Includes two 0-rings (01-0002)
HS	
FLTBAW	Includes body, handle, and 0-rings
	FL3L 300HS 01-0009 FLWB HS

STANDARD PART # CK9 RG Rigid CK9 FX Flex CK9P Pencil CK17 RG Rigid CK17 FX Flex CK17P Pencil CK17 RG-T Thread-On **CK18** Rigid CK18 FX Flex CK18P Pencil **CK20** Rigid CK20 FX Flex CK20P Pencil CK24 RG Rigid CK24 FX Flex CK24W Rigid CK25 Pencil Flex CK26 FX Flex CK26 RG Rigid CK26P Pencil **CK80** Rigid CK90 Flex CK100 Rigid CKPF130 Pencil Flex **CK150 RG** Rigid CK150 FX Flex CK180 Rigid **CK210 RG** Rigid **CK210 FX** Flex CK300 Rigid

VALVED	
PART#	STYLE
CK9V RG	Valved Rigid
CK9V FX	Valved Flex
CK9PV	Valved Pencil
CK17V RG	Valved Rigid
CK17V FX	Valved Flex
CK17V RG-T	Thread-On
CK18V	Valved Rigid
CK18V FX	Valved Flex
CK20V	Valved Rigid
CK20V FX	Valved Flex
CK24V RG	Valved Rigid
CK24V FX	Valved Flex
CK24WV	Water Valved
CK26V RG	Valved Rigid
CK26V FX	Valved Flex
CK80V	Valved Rigid
CK90V	Valved Flex
CK100V	Valved Rigid
CK210V FX	Valved Flex
CK210V RG	Valved Rigid
CK300V	Valved Rigid
CK300V FX	Valved Flex

MASTER 7	TIG
PART#	STYLE
CK130 FX	Flex
CK130 RG	Rigid
CK200	Rigid
CK200 FX	Flex
CK230	Rigid
CK230 FX	Flex
CK510	Rigid
CKC150	Contractor/ Stainless Steel Head
CKPF200	Pencil Flex
CKT200-116	Rigid
CKT200-332	Rigid
TL18	Rigid
TL18 FX	Flex
TL210 FX	Flex
TL210 RG	Rigid
TL26 FX	Flex
TL26 RG	Rigid
TL300	Rigid
TL300 FX	Flex

VALVED	
PART #	STYLE
CK130V RG	Valved Rigid
CK130V FX	Valved Flex
CK150V RG	Valved Rigid
CK200V	Valved Rigid
CK200V FX	Valved Flex
CK230V	Valved Rigid
CK230V FX	Valved Flex
CK510V	Valved Rigid
CKC150V	Contractor/ Stainless Steel Head/Valved
TL18V	Valved Rigid
TL18V FX	Valved Flex
TL210V FX	Valved Flex
TL210V RG	Valved Rigid
TL26V FX	Valved Flex
TL26V RG	Valved Rigid
TL300V	Valved Rigid
TL300V FX	Valved Flex



^	i	D	-	١

PART #	STYLE
CKA10	Rigid
CKA16 RG	Rigid
CKA16 FX	Flex
CKA20	Rigid
CKA35	Riaid

AIRCO VALVED

PART #	STYLE
CKA10V	Valved Rigid
CKA16V RG	Valved Rigid
CKA16V FX	Valved Flex
CKA20V	Valved Rigid
CKA35V	Valved Rigid

MACHINE

_	
PART#	STYLE
CKM150	Machine
CKM200	Machine
CKM210	Machine
CKM230	Machine
CKM350	Machine
MT100	Machine
MT400	Machine
MT500C-7	Machine
MT500C-18	Machine

VALVES

.,		
PART #	TORCHES USED ON	
VKS	CK9, CK20, CK100, CK130, CK200, CK230	
VK	CK17, CK18, CK26, CK150, CK210, CK300, CK510, TL18, TL26, TL210, TL300	
100VK	CK24, CK24W, CK80, CK90, CK180	

TORCH HANDLES

STANDARD

CK300 FX

Flex

017111271112		
PART#	TORCHES USED ON	
HS	CK9, CK20, CK24*, CK24W*, CK25, CK80*, CK90*, CK100, CK130, CKPF130, CK180*, CK200, CKPF200, CKT200, Flex-Locs*, MR70, MR140	
НМ	CK17, CK150, CKC150*, CKM150	
H23	CKA10, CKA20, TL18, TL26, TL210, CK230, TL300	
HL	CK18, CK18HD, CK26, CK26HD, CK210, CKM210, CK300, CK510	
НА	CKA16, CKA35	

SPECIALS

PART#	TORCHES USED ON
9HVR	CK9PV
24WHVR	CK24WV
24HVR	CK24V RG / CK80V
24HVF	CK24V FX / CK90V
180HVR	CK180V
FLHV2	Valved Flex-Locs
150HCVR	CKC150V
17HT	CK17 RG-T



L: 5.5" ID: .625" OD: .750" OD: 1"

ID: .625"

ID: .75" OD: 1"

HL L: 6.5" ID: .875" OD: 1.125"

PHONE: (253) 854.5820 | FAX: (253) 939.1746

^{*}For valved options see Specials table at right



GAS SAVER KITS

SAVE UP TO 40% of shield gas consumption

Standard Collet & Collet Body —



Turbulent Gas Flow Pattern - Columnar Gas — Flow Pattern



TRADEMARK NOTICES:

Gas Saver," Safe-Loc," Flex-Loc,"Super-Flex," Trim-Line," Max-Flo," Fail-Safe," Steady-Grip," and LaYZr" are trademarks of CK Worldwide Inc.

Phone: 1.800.426.0877 Fax: 1.800.327.5038 CK Worldwide, Inc. PO Box 1636, Auburn, WA 98071 USA

шшш.CKWORLDWIDE.com

CONNECT WITH US ON:











©2018/2023 CK Worldwide, Inc. ALL RIGHTS RESERVED. FORM 4500 23-170 5.5K 3/2023